


Global | Q2 2022

Global data and analysis on dealmaking, funding, and exits by private market blockchain companies



Guess Less. Win More.

Sign up for a free trial



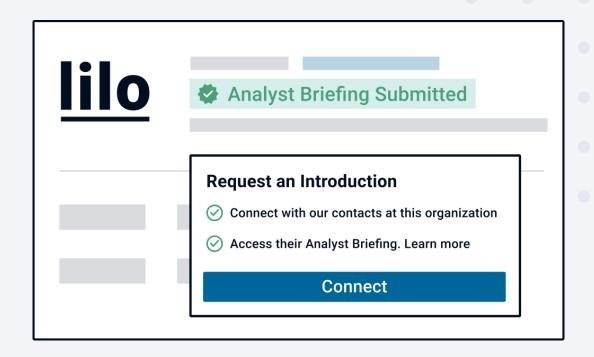
CB Insights helps the world's leading companies make smarter technology decisions with data, not opinion.

Our Technology Insights Platform provides companies with comprehensive data, expert insights, and work management tools that enable them to discover, understand, and make technology decisions.

CBINSIGHTS

Connect

Get introductions to the right technology products, services, and partners with one click. No research. No hassle.

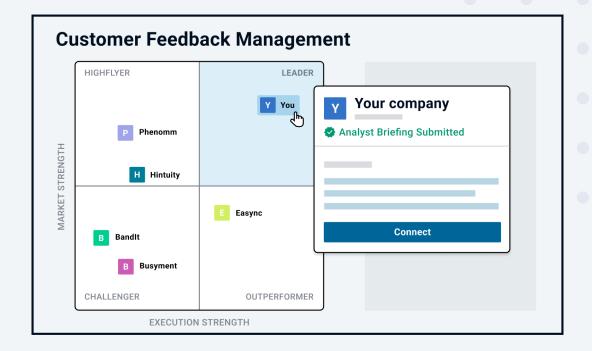


CBINSIGHTS

Make your brand more searchable. Findable. Buyable. Partnerable. Investable.

Complete a free Analyst Briefing Survey* and get in front of enterprise tech buyers, M&A teams, and investors.

*Survey takers have increased their lead generation 3x on average.



Apply here



+ CBINSIGHTS

We use CB Insights in almost every deal somewhere along the way... We've rarely gotten on the phone with a company that we haven't researched on CB Insights.



James Loftus
Global Ecosystem Lead at Cash App, one of Block's building blocks

<u>View success story →</u>

CBINSIGHTS

Dig Deeper.

CB Insights clients can find and track companies using our analyst-curated Expert Collections.

Blockchain

Web3

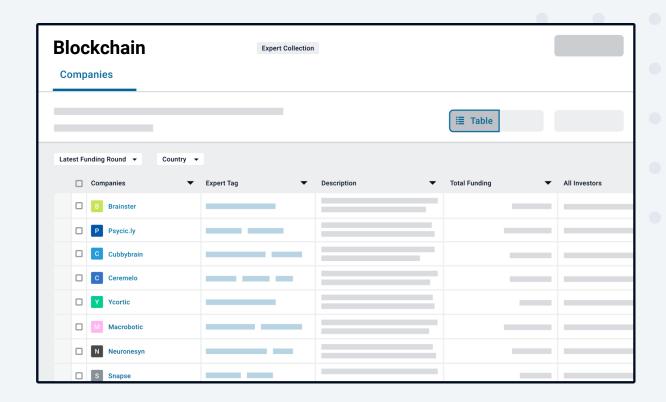
NFTs, Gaming, & Metaverse

<u>DeFi</u>

Infrastructure & Development

Exchanges & Wallets

<u>Institutional Crypto &</u> <u>Custody</u>



CBINSIGHTS

Our Most Popular Research on Blockchain

Analyzing Coinbase's growth strategy: How the crypto exchange is investing in the future of digital assets

State of Blockchain Spotlight: How the multi-billion-dollar insurance industry stands to benefit from blockchain tech

The Blockchain 50: The top blockchain companies of 2022

3 ways blockchain is building the future of the internet

Banking is only the beginning: 65 big industries blockchain could transform

Primer: Digital asset custody solutions

What are stablecoins?

CBINSIGHTS

Webinar

Blockchain Trends to Watch

August 23rd, 2 PM ET

Register here



Chris BendtsenSenior Analyst, Fintech

What you need to know about blockchain and crypto in Q2'22

-29%

Drop in global blockchain funding.

Blockchain venture funding fell to \$6.5B, the first quarter-over-quarter (QoQ) drop in 2 years.

Investors scaled back crypto investments due to macroeconomic pressures and concerns about crypto valuations and stablecoins.

The US drove the global blockchain funding decline, falling 42% QoQ.

-54%

Decline in megaround dollars.

Blockchain funding from \$100M+ mega-rounds fell to \$2.6B, less than half of last quarter's record total. The number of mega-rounds (16) was also down QoQ, suggesting that investors were more cautious due to the crypto winter and recent price volatility.

-50%

Unicorn births halved.

Blockchain unicorn births dropped from a record high (16) last quarter to just 8 in Q2'22, another indicator of crypto jitters.

The most valuable unicorn birth was Seychelles-based crypto exchange KuCoin, with a \$10B valuation, while half of the new unicorns were Web3 startups. **57%**

Of funding went to Web3 startups.

Web3 accounted for over half of blockchain funding for the second straight quarter, reaching \$3.7B.

Funding shifted away from centralized crypto exchanges and wallets toward non-fungible tokens (NFTs), gaming, decentralized finance (DeFi), and DApp infrastructure and development.

159

Deals to NFTs, gaming, metaverse.

Despite a QoQ fall in deals to the NFTs, gaming, & metaverse category, it still attracted 150+ deals for the third consecutive quarter.

However, the category's future may face a tougher road ahead. NFT sales volumes are down, and Web3 metaverses face fierce competition from big tech companies.



What you need to know about blockchain and crypto in Q2'22

\$1.4B

Record blockchain funding in Europe.

Europe was the only global region with growth in blockchain venture funding and deals. It tied with Asia in Q2'22 at \$1.4B but was behind the \$3.4B that went to US-based companies.

Six of the top 10 biggest deals in Europe went into Web3 (e.g., NEAR Protocol, Msquared), and 3 went to institutional crypto and custody (e.g., Elwood Technologies, Coinhouse).

52%

Deal growth in infrastructure and development.

The category was one of the only blockchain spaces with deal growth in Q2'22, reaching a new high of 47 deals.

The biggest Q2'22 deal was a \$350M Series C to NEAR Protocol, a Layer 1 blockchain for decentralized applications.

49

M&A exits, on pace for a record year.

Blockchain M&A exits were 40+ for the fifth quarter in a row.

As several prominent crypto lenders filed for bankruptcy, giants like Binance and FTX sought to acquire companies hurt by the crypto crash at a discount.

Other companies, such as Bolt, Robinhood, and eBay, also acquired a crypto or NFT company in Q2'22.

23

Deals by #1 investor, Animoca Brands.

Animoca Brands was the most active blockchain investor for the third straight quarter, despite a fall in its deals QoQ.

The 10 most active investors (including a16z and Coinbase) collectively participated in 24% fewer deals in Q2'22.

Animoca Brands' investments focused on NFTs, gaming, and metaverse.

28%

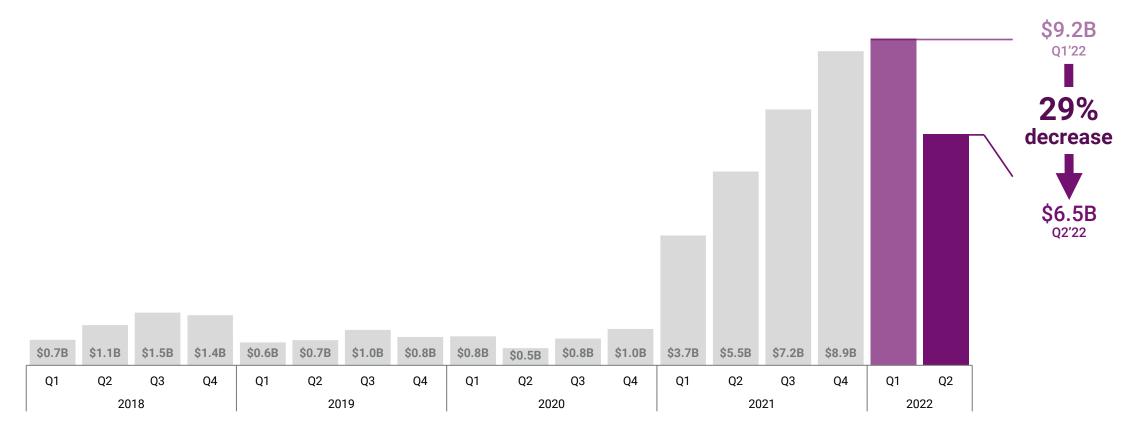
Silicon Valley share of US funding.

Silicon Valley was the #1 US location for blockchain funding in Q2'22, at \$937M. It surpassed New York (\$678M), which held the crown for the previous 8 quarters. Los Angeles took the #3 spot with \$492M.

The biggest Silicon Valley deals went to FalconX (\$150M), an institutional crypto trading platform, and Magic Eden (\$130M), an NFT marketplace.

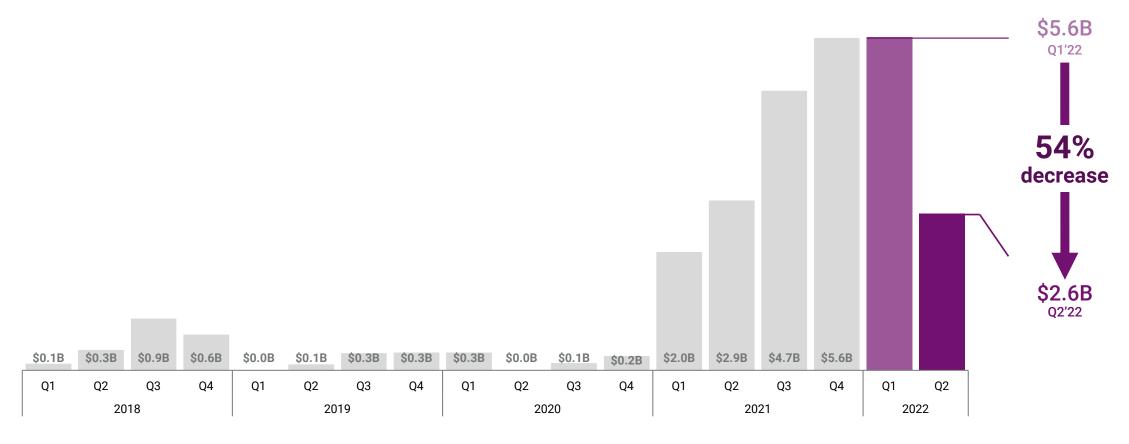
CBINSIGHTS

Global blockchain funding down QoQ, first decline in 2 years



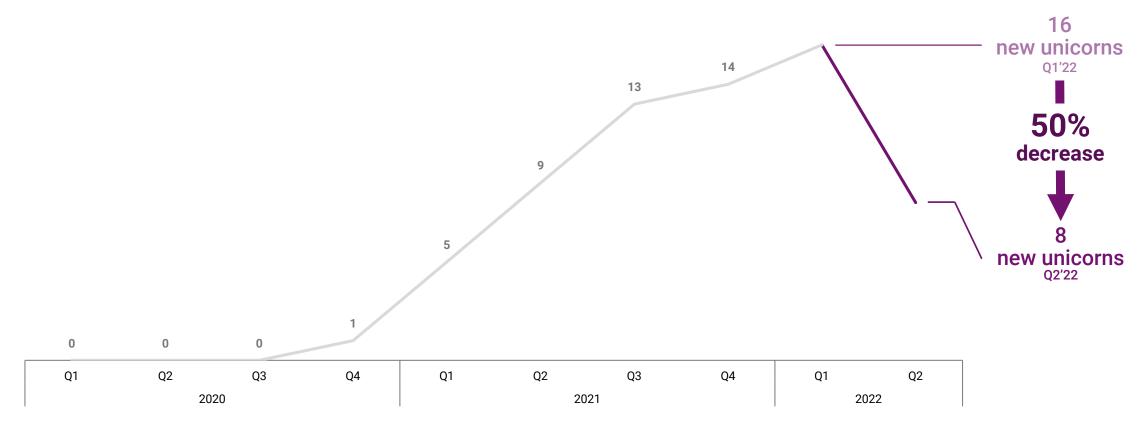


Blockchain funding from mega-rounds (\$100M+) drops steeply QoQ





Unicorn births halved in Q2'22



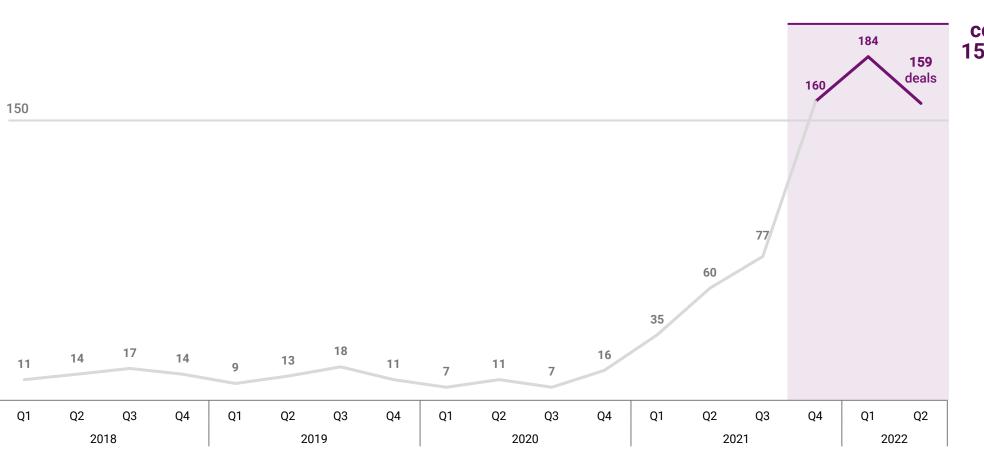


Over half of blockchain funding goes to Web3 startups



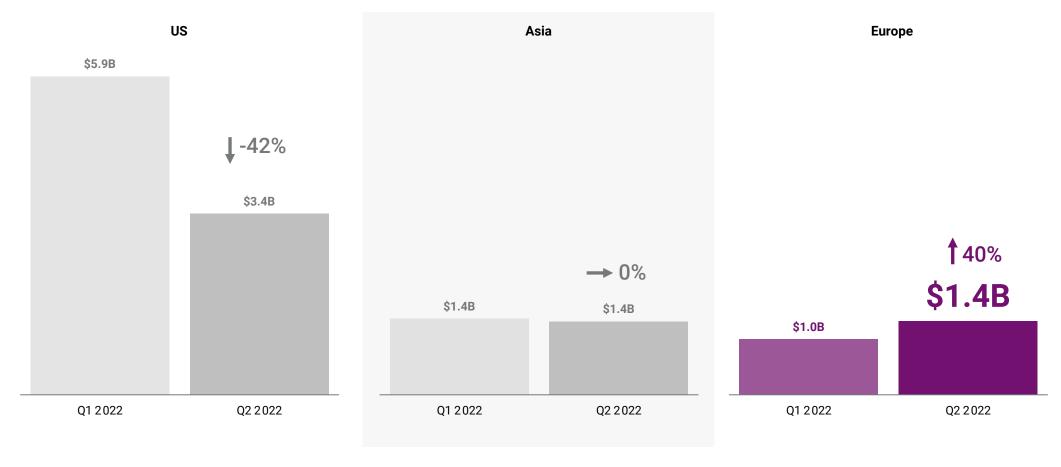


150+ NFTs, gaming, & metaverse deals for the third consecutive quarter



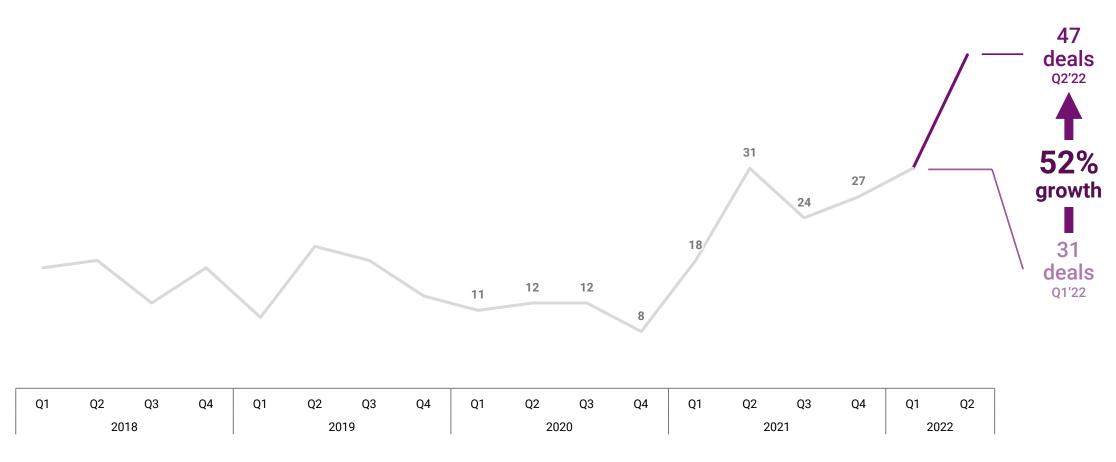
3 consecutive 150+ quarters

Europe's blockchain funding hits a record, the only region with growth QoQ



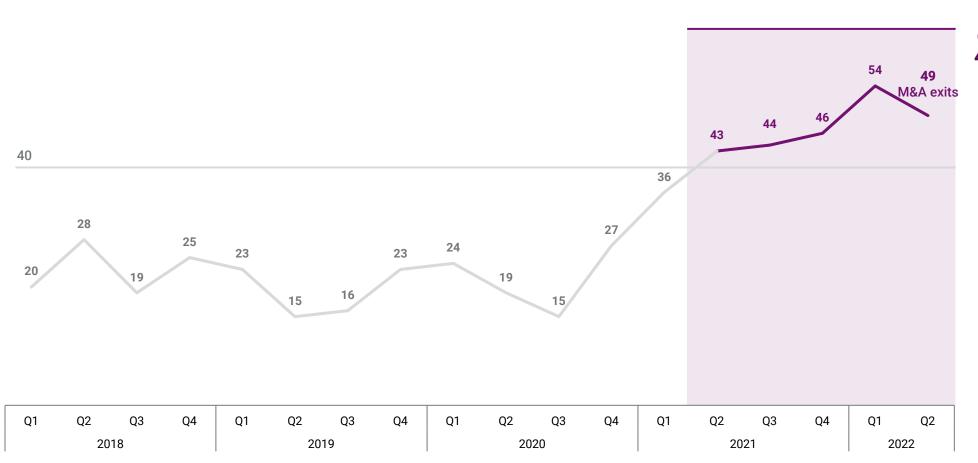


Infrastructure & development deals hit a record high in Q2'22





Blockchain M&A exits reach 49 in Q2'22, on pace for a record year



5 consecutive 40+ quarters

Animoca Brands is the top blockchain investor for the third straight quarter

	Investor	Company Count	Investor Group	Country
1	Animoca Brands	23	Corp	Hong Kong
2	Andreessen Horowitz	22	vc	United States
3	Coinbase Ventures	17	cvc	United States
4	Pantera Capital	13	vc	United States
5	Dragonfly Capital	10	vc	United States
5	Jump Crypto	10	Corp	United States
5	Sandeep Nailwal	10	Angel	India
5	Shima Capital	10	vc	United States
5	Tiger Global Management	10	Asset/Investment Management	United States
10	Balaji Srinivasan	9	Angel	N/A
10	Hypersphere Ventures	9	vc	United States



Silicon Valley is the #1 US location for Q2'22 blockchain funding





Contents

Global Trends	22	Geographic Trends	139
Investment Trends	23	US	140
Unicorns, Valuations, & Multiples	50	Silicon Valley	148 152
Exit Trends	58 64	New York	
Investors		Los Angeles	156
mvestors		Asia	160
Collection Spotlights	72	Singapore	168
Web3	73	India	172
	84	Europe	175
NFTs, Gaming, & Metaverse		United Kingdom	184
DeFi	95	France	188
Infrastructure & Development	106		
Exchanges & Wallets	117		
Institutional Crypto & Custody	128		



- • •
- • •
- • •
- • •
- Global | Q2 2022
- * Global Trends



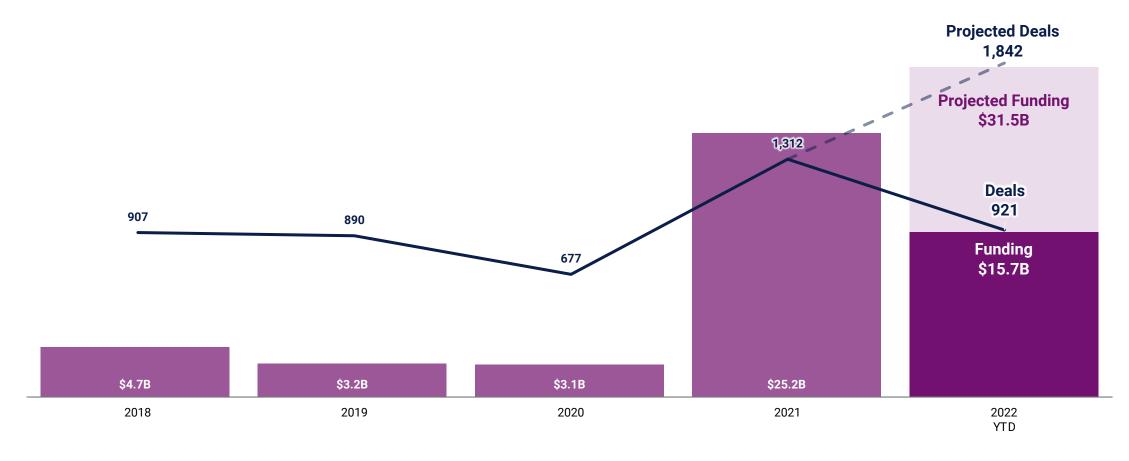


* Investment Trends



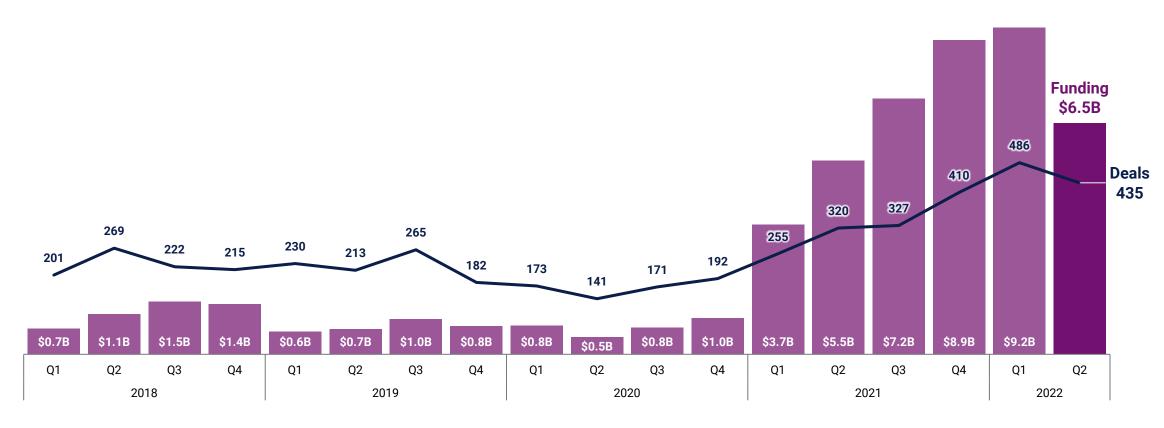


Global funding and deals are on pace for a record year



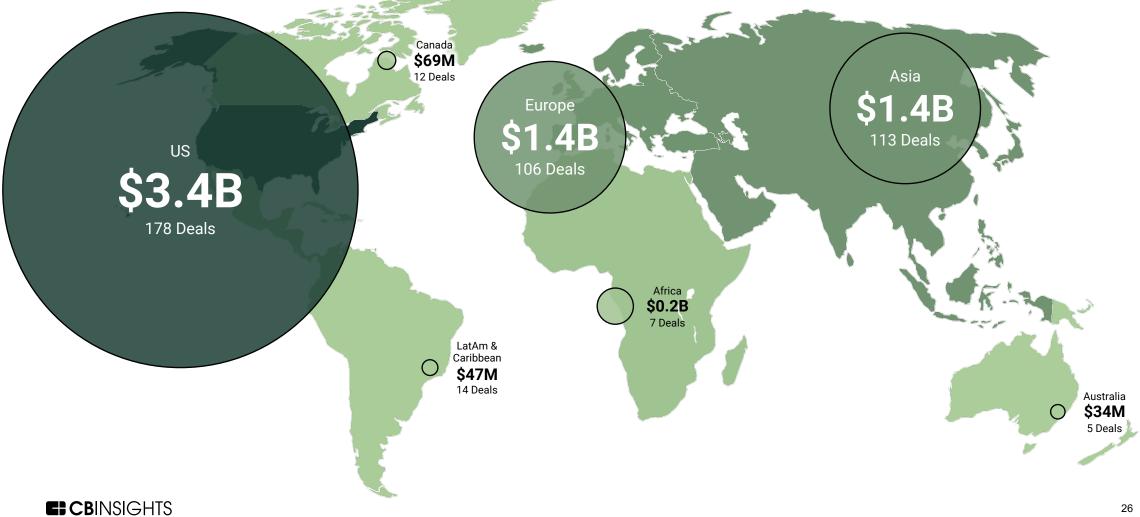


Global funding and deals decline QoQ for the first time in 2 years





The US leads Q2'22 funding and deals

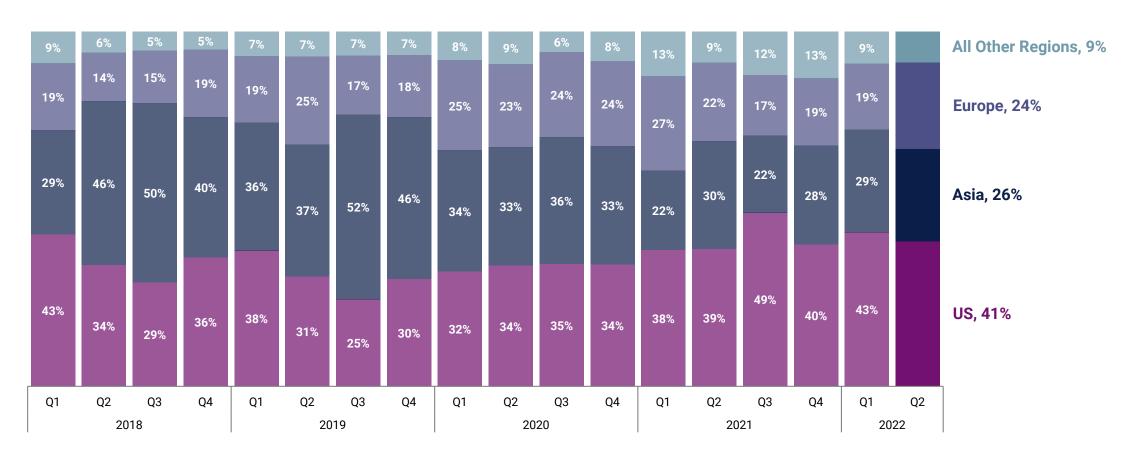


Europe is the only region to see quarterly funding gains





The US leads global deal share in Q2'22, followed by Asia and Europe



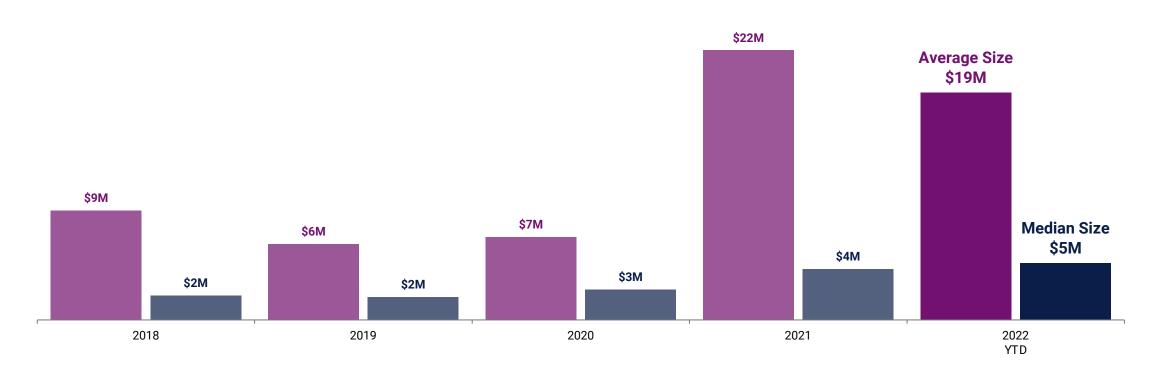


VCs still lead investor deal share in Q2'22



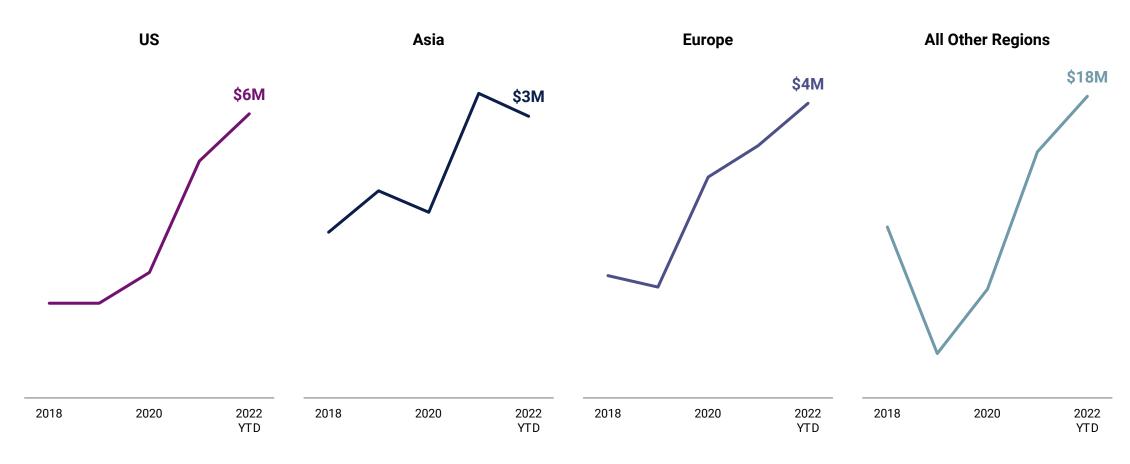


Average deal size in 2022 is at 86% of 2021's level



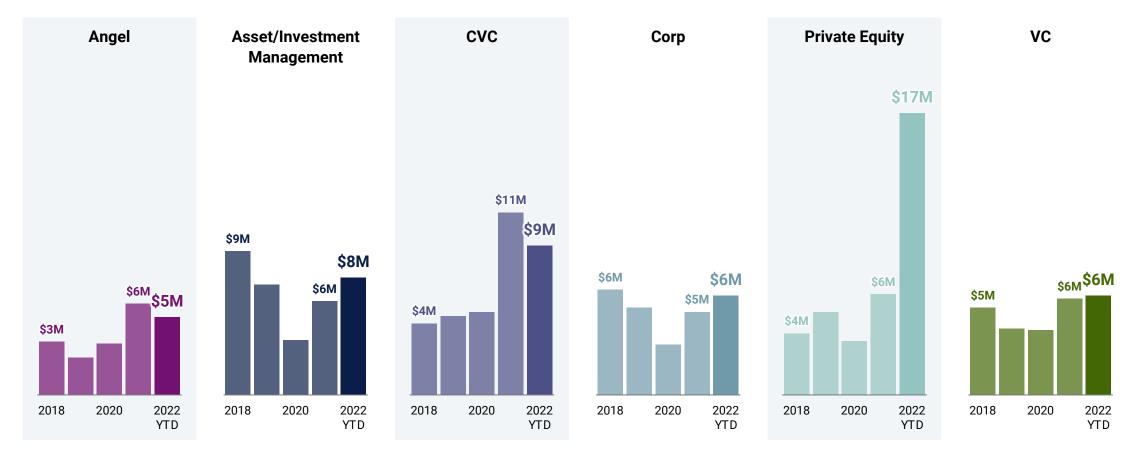


Median deal size in 2022 so far hits record levels in all regions except Asia



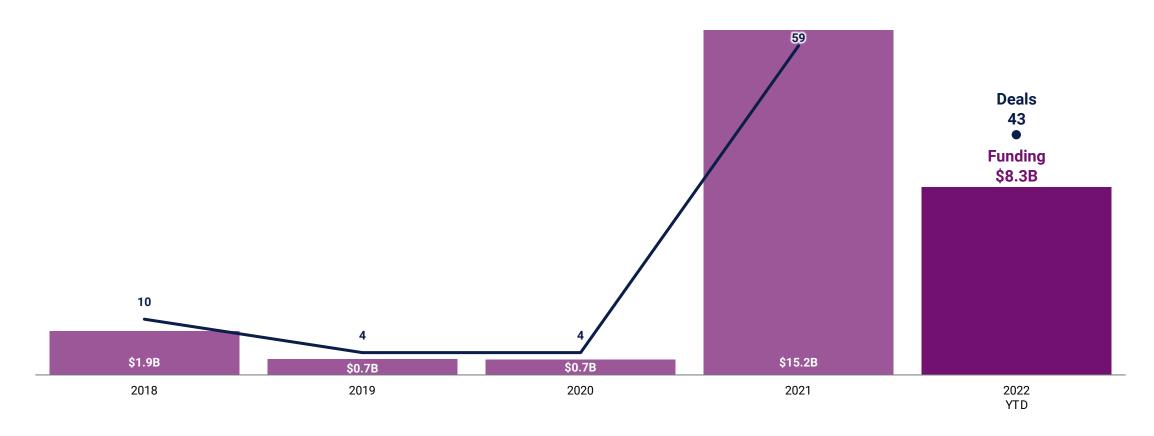


Private equity leads in median deal size among investor categories



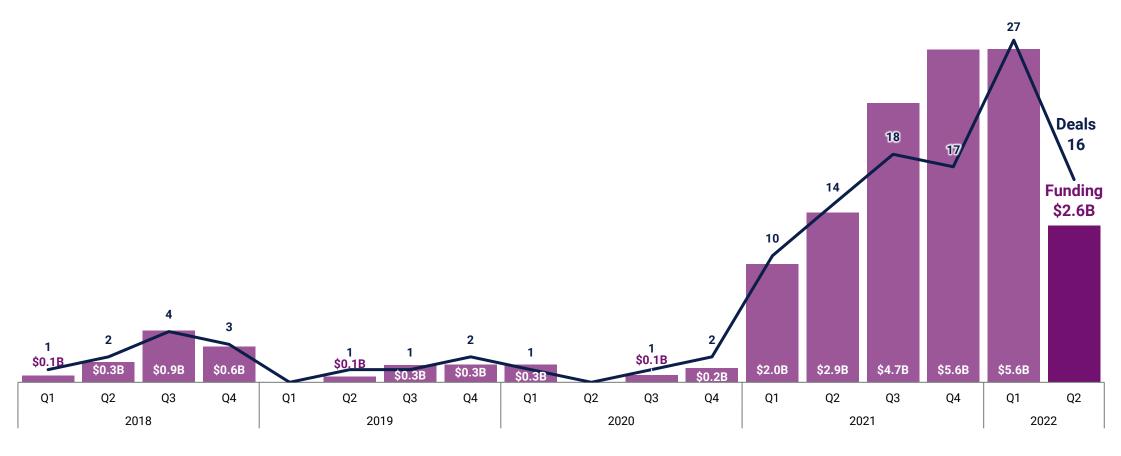


\$100M+ mega-round funding and deals are on pace for a record year



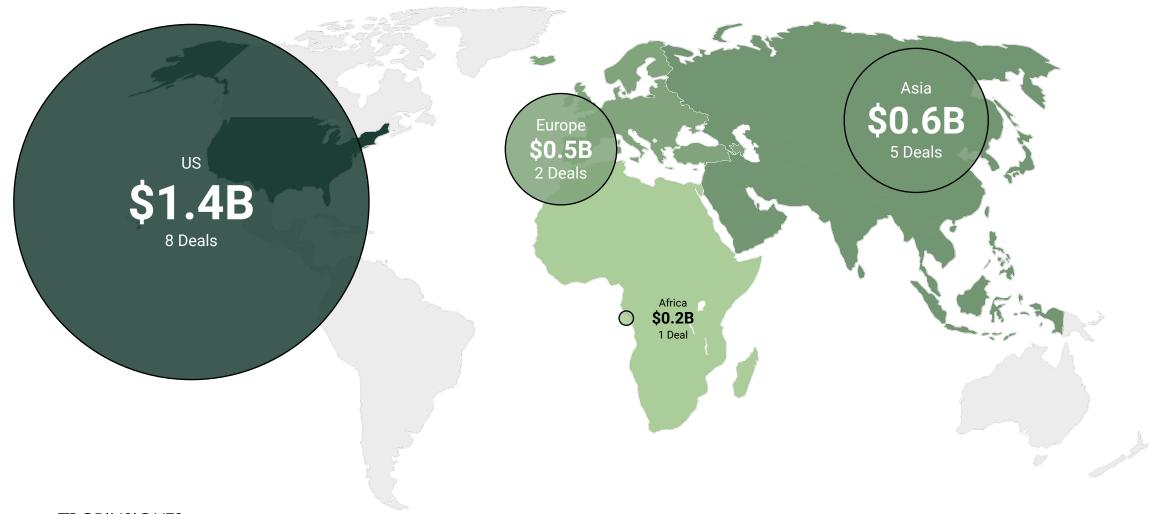


Mega-round funding and deals decline QoQ



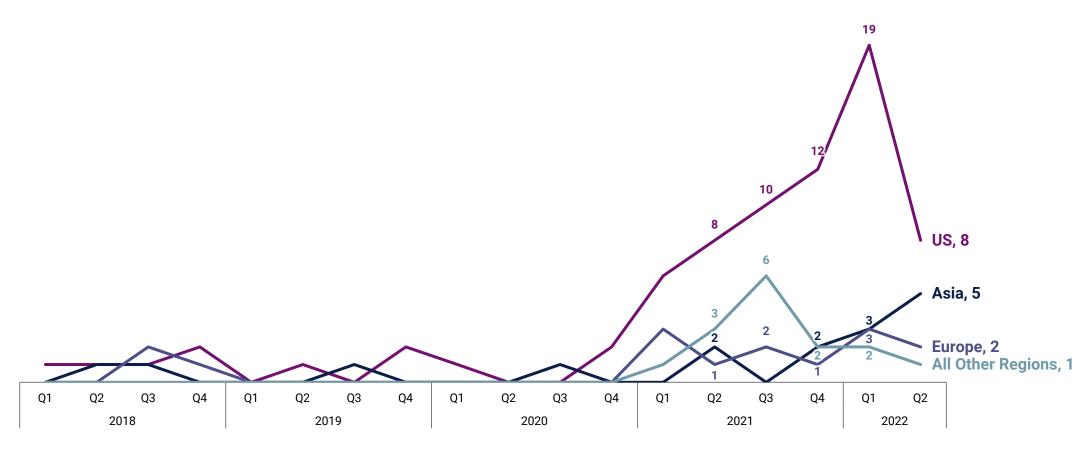


The US leads in mega-round funding and deals in Q2'22



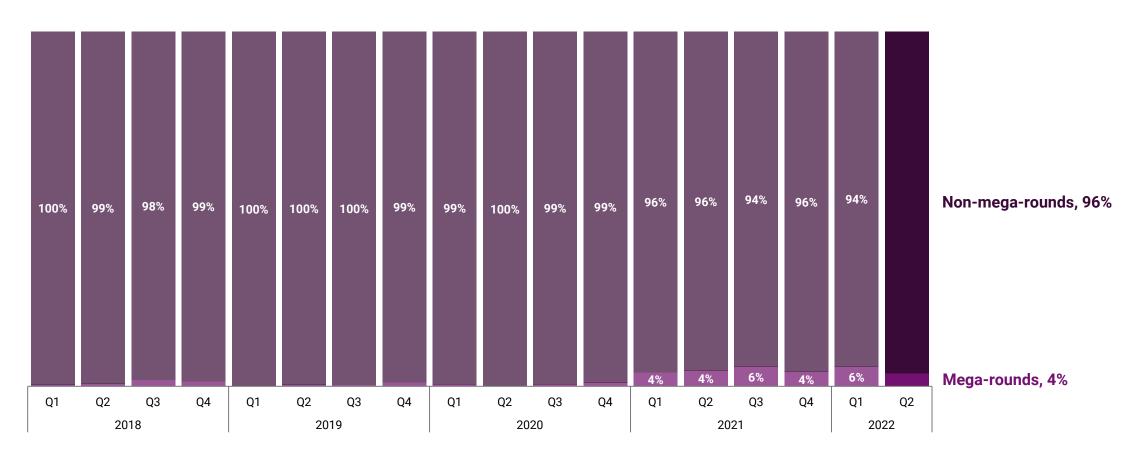


Asia is the only region to see mega-round deals rise in Q2'22



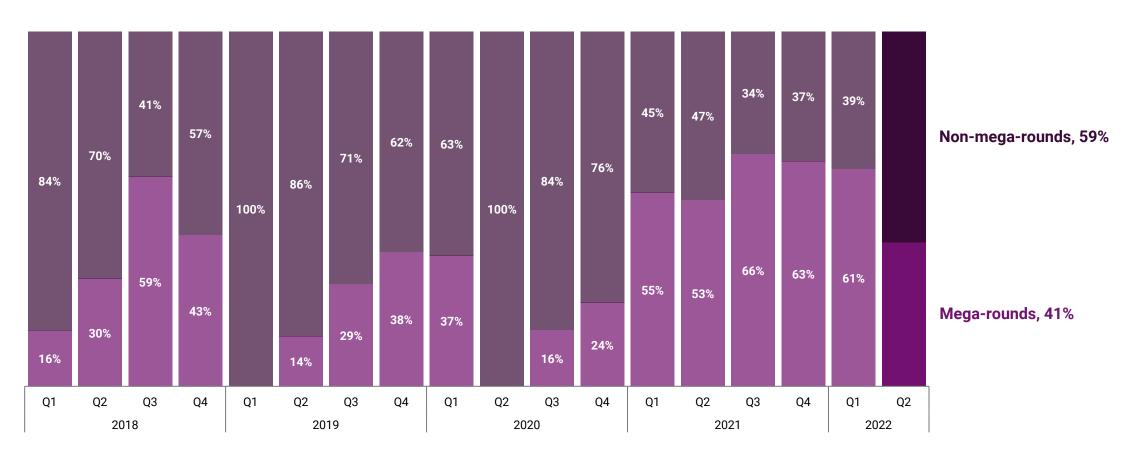


Mega-rounds account for just 4% of global deals in Q2'22





Mega-round share of global funding falls in Q2'22



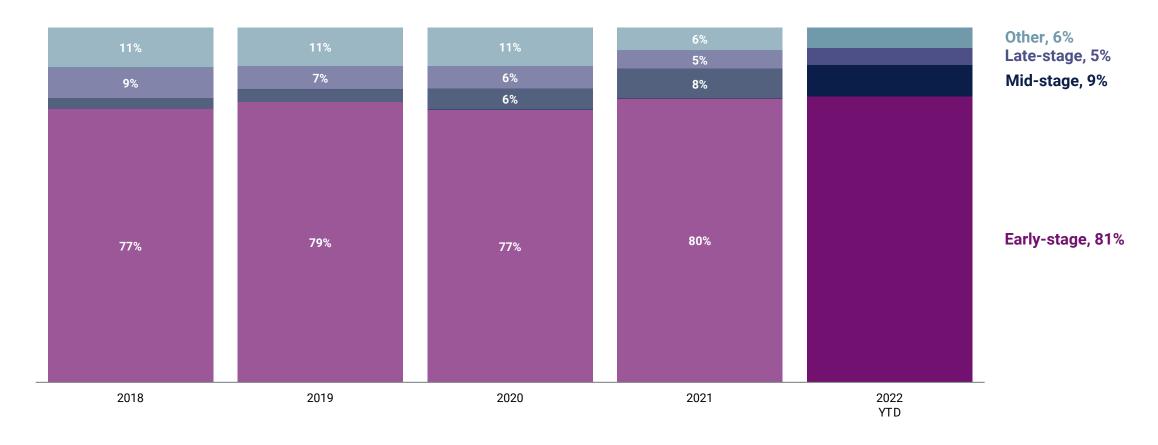


Global: Top equity deals in Q2'22

	Company	Round Amount	Round Date	Round Valuation Select Investors	Country	% of Total Funding
1	Circle	\$400M	Venture Capital 2022-04-12	N/A Fidelity Investments, Marshall Wace Asset Management, BlackRock, Fin Capital	United States	6.1%
2	NEAR Protocol	\$350M	Series C 2022-04-06	N/A Tiger Global Management, Dragonfly Capital, FTX Ventures, Republic Capital, Hashed	Switzerland	5.4%
3	Lightspark	\$175M	Series A 2022-05-12	N/A Andreessen Horowitz, Paradigm, Coatue Management, Felix Capital, Matrix Partners	United States	2.7%
4	Chainalysis	\$170M	Series F 2022-05-11	\$8.6B GIC	United States	2.6%
5	MSquared	\$150M	Series A 2022-04-07	\$1.0B Andreessen Horowitz, SoftBank Group, CMT Digital, Ethereal Ventures, Mirana Ventures	United Kingdom	2.3%
5	KuCoin	\$150M	Series A 2022-05-10	\$10.0B Jump Crypto, IDG Capital, Matrix Partners China, Circle Ventures	Seychelles	2.3%
5	Sky Mavis	\$150M	Series C 2022-04-06	N/A Binance, Andreessen Horowitz, Animoca Brands, Paradigm, Dialectic	Vietnam	2.3%
5	FalconX	\$150M	Series D 2022-06-22	\$8.0B B Capital Group, GIC, Tiger Global Management, Adams Street Partners, Thoma Bravo	United States	2.3%
5	Genies	\$150M	Series C 2022-04-12	\$1.0B Silver Lake, New Enterprise Associates, Bond, Tamarack Global	United States	2.3%
10	CoinDCX	\$135M	Series D 2022-04-19	\$2.2B Pantera Capital, Steadview Capital, B Capital Group, Coinbase Ventures, Polychain Capital	India	2.1%

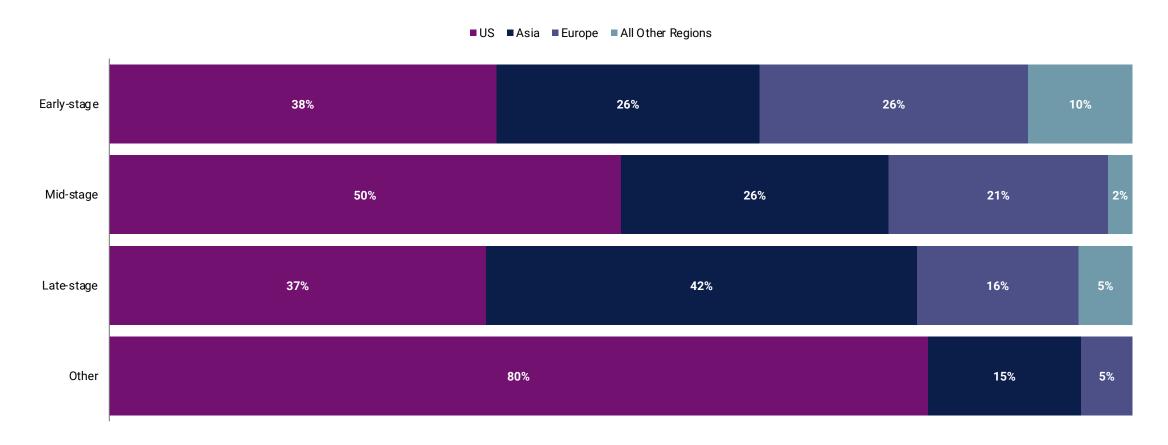


Early-stage deals continue to dominate in 2022 YTD



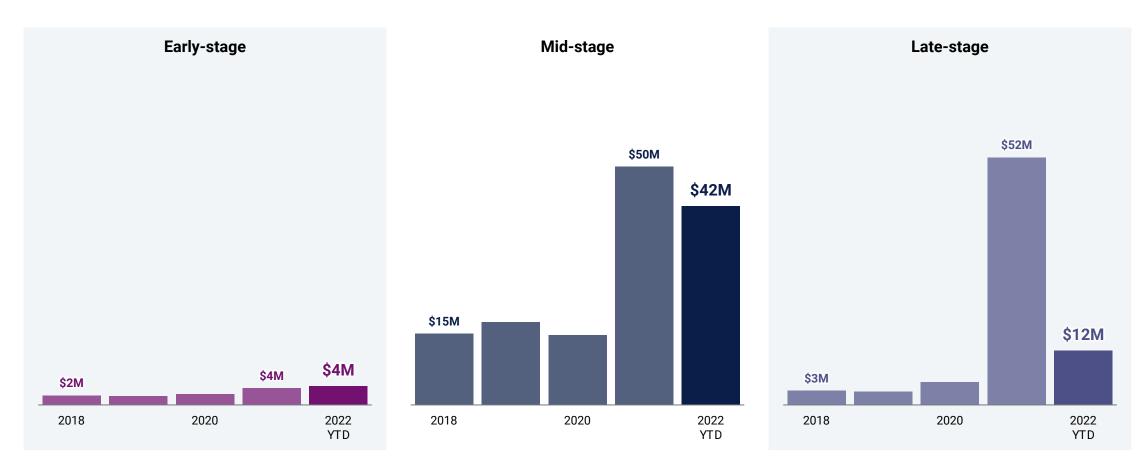


Asia overtakes the US in late-stage deal share in Q2'22



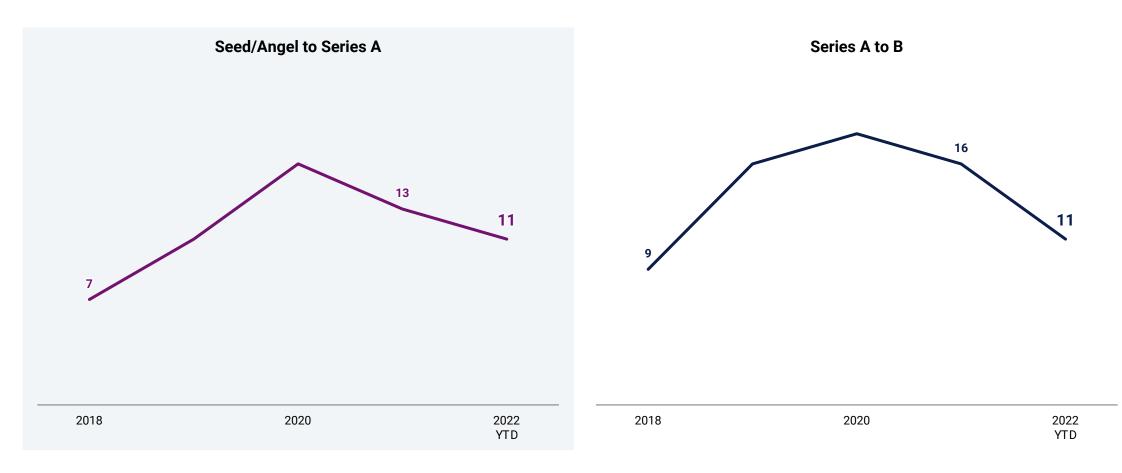


Median deal size falls for mid- and late-stage deals in 2022 YTD





Median months between rounds drops for early- and mid-stages





Global: Top seed/angel deals in Q2'22

	Company	Round Amount	Round Date	Select Investors	Country
1	ByteTrade	\$40M	Seed VC 2022-06-02	SIG Asia Investments	Singapore
2	Fractal Wagimi	\$35M	Seed VC 2022-04-01	Multicoin Capital, Paradigm, Andreessen Horowitz, Animoca Brands, Coinbase Ventures	United States
3	Iskra	\$34M	Seed VC 2022-04-07	Krust, Fast Ventures, Kakao Ventures, Liberty Investment, METABORA	Singapore
4	MeetAmi Innovations	\$29M	Seed 2022-04-07	Private International Consulting	Canada
5	Co:Create	\$25M	Seed VC 2022-05-10	Andreessen Horowitz, Autograph, Not Boring Capital, Vaynerfund, Amy Wu	United States
5	Entropy	\$25M	Seed VC 2022-06-08	Andreessen Horowitz, Coinbase Ventures, Dragonfly Capital, Ethereal Ventures, Inflection Capital	United States
7	Mara	\$23M	Seed VC 2022-05-11	Alameda Research, Coinbase Ventures, Day One Ventures, Distributed Global, Huobi Ventures	Kenya
8	JAN3	\$21M	Seed VC 2022-04-07	El Zonte Capital, Alistair Milne, Chun Wang	China
8	Live Bash	\$21M	Seed 2022-04-20	N/A	United States
10	Context	\$20M	Seed VC 2022-04-14	Sam Altman, Variant Fund	United States



State of Blockchain | Global Trends | Investment Trends

Global: Top Series A deals in Q2'22

	Company	Round Amount	Round Date	Select Investors	Country
1	Lightspark	\$175M	Series A 2022-05-12	Andreessen Horowitz, Paradigm, Coatue Management, Felix Capital, Matrix Partners	United States
2	MSquared	\$150M	Series A 2022-04-07	Andreessen Horowitz, SoftBank Group, CMT Digital, Ethereal Ventures, Mirana Ventures	United Kingdom
2	KuCoin	\$150M	Series A 2022-05-10	Jump Crypto, IDG Capital, Matrix Partners China, Circle Ventures	Seychelles
4	Rario	\$120M	Series A 2022-04-21	Dream Capital, Alpha Wave Global, Animoca Brands, Kingsway Capital Partners, Presight Capital	Singapore
5	Elwood Technologies	\$70M	Series A 2022-05-16	Dawn Capital, Goldman Sachs, BlockFi Ventures, Chimera Investments, CommerzVentures	United Kingdom
6	ADDX	\$58M	Series A 2022-05-24	Hamilton Lane Advisors, Krungsri Finnovate, Stock Exchange of Thailand, UOB	Singapore
7	Flipside Crypto	\$50M	Series A 2022-04-21	Republic Capital, Galaxy Digital, True Ventures, Blockchain Coinvestors, Commerce Ventures	United States
8	N3TWORK Studios	\$46M	Series A 2022-05-18	Griffin Gaming Partners, Kleiner Perkins Caufield & Byers, N3twork, Floodgate, Galaxy Interactive	United States
9	Boba	\$45M	Series A 2022-04-05	Hypersphere Ventures, 10X Capital, Alphanonce, Crypto.com Capital, DeFi Technologies	United States
10	BlockApps	\$41M	Series A 2022-04-19	Liberty City Ventures, Bloccelerate, ConsenSys Mesh, Fitz Gate Ventures, Arab Angel Fund	United States



State of Blockchain | Global Trends | Investment Trends

Global: Top Series B deals in Q2'22

	Company	Round Amount	Round Date	Select Investors	Country
1	Magic Eden	\$130M	Series B 2022-06-21	Electric Capital, Greylock Partners, Lightspeed Venture Partners, Sequoia Capital, Paradigm	United States
2	Pintu	\$113M	Series B 2022-06-07	Lightspeed Venture Partners, Intudo Ventures, Pantera Capital, Northstar Group	Indonesia
3	Talos	\$105M	Series B 2022-05-10	General Atlantic, Andreessen Horowitz, Castle Island Ventures, Fidelity Investments, PayPal Ventures	United States
4	Prime Trust	\$100M	Series B 2022-06-22	Commerce Ventures, Kraken Ventures, Mercato Partners, Seven Peaks Ventures, University Growth Fund	United States
5	Babel Finance	\$80M	Series B 2022-05-25	10T Fund, BAI Capital, Dragonfly Capital, Jeneration Capital, Circle Ventures	Hong Kong
6	bloXroute Labs	\$70M	Series B 2022-04-12	SoftBank Group	United States
6	0x	\$70M	Series B 2022-04-26	Greylock Partners, Jump Capital, OpenSea, Pantera Capital, Jared Leto	United States
6	Lightning Labs	\$70M	Series B 2022-04-05	Baillie Gifford & Co., Valor Equity Partners, Vlad Tenev, Brevan Howard, Goldcrest Capital	United States
9	CertiK	\$60M	Series B 2022-04-22	SoftBank Group, Tiger Global Management	United States
10	Kaiko	\$53M	Series B 2022-06-28	Eight Roads Ventures, Alven Capital, Anthemis, Point Nine Capital, Underscore.VC	France



State of Blockchain | Global Trends | Investment Trends

Global: Top Series C deals in Q2'22

	Company	Round Amount	Round Date	Select Investors	Country
1	NEAR Protocol	\$350M	Series C 2022-04-06	Tiger Global Management, Dragonfly Capital, FTX Ventures, Republic Capital, Hashed	Switzerland
2	Genies	\$150M	Series C 2022-04-12	Silver Lake, New Enterprise Associates, Bond, Tamarack Global	United States
2	Sky Mavis	\$150M	Series C 2022-04-06	Binance, Andreessen Horowitz, Animoca Brands, Paradigm, Dialectic	Vietnam
4	InfStones	\$66M	Series C 2022-06-01	GGV Capital, SoftBank Group, A&T Capital, INCE Capital, SNZ Holding	United States
5	Polysign	\$53M	Series C 2022-04-13	Cowen, Brevan Howard, GSR Ventures, Soros Fund Management	United States
6	Zora	\$50M	Series C 2022-05-05	Haun Ventures, Coinbase Ventures, Kindred Ventures	United States
7	Coin Metrics	\$35M	Series C 2022-04-06	Acrew Capital, BNY Mellon, Avon Ventures, Goldman Sachs, Highland Capital Partners	United States
8	Coins.ph	\$30M	Series C 2022-05-19	Ribbit Capital	Philippines
9	NEAR Protocol	\$5M	Series C 2022-05-10	Newtribe Capital	Switzerland



Global: Top Series D+ deals in Q2'22

	Company	Round Amount	Round Date	Round Valuation Select Investors	Country
1	Chainalysis	\$170M	Series F 2022-05-11	\$8.6B GIC	United States
2	FalconX	\$150M	Series D 2022-06-22	\$8.0B B Capital Group, GIC, Tiger Global Management, Adams Street Partners, Thoma Bravo	United States
3	CoinDCX	\$135M	Series D 2022-04-19	\$2.2B Pantera Capital, Steadview Capital, B Capital Group, Coinbase Ventures, Polychain Capital	India
4	StarkWare	\$100M	Series D 2022-05-24	\$8.0B Coatue Management, Greenoaks Capital Management, Tiger Global Management	Israel



Global: Top companies that raised funding by Mosaic score in Q2'22

	Company	Mosaic Score	Round Amount	Round Date	Round Valuation Select Investors	Country
1	KuCoin	950	\$150M	Series A 2022-05-10	\$10.0B Jump Crypto, IDG Capital, Matrix Partners China, Circle Ventures	Seychelles
2	Circle	940	\$400M	Venture Capital 2022-04-12	N/A Fidelity Investments, Marshall Wace Asset Management, BlackRock, Fin Capital	United States
2	Prime Trust	940	\$100M	Series B 2022-06-22	N/A Commerce Ventures, Kraken Ventures, Mercato Partners, Seven Peaks Ventures, University Growth Fund	United States
4	CertiK	930	\$60M	Series B 2022-04-22	N/A SoftBank Group, Tiger Global Management	United States
4	CoinDCX	930	\$135M	Series D 2022-04-19	\$2.2B Pantera Capital, Steadview Capital, B Capital Group, Coinbase Ventures, Polychain Capital	India
6	InfStones	900	\$66M	Series C 2022-06-01	N/A GGV Capital, SoftBank Group, A&T Capital, INCE Capital, SNZ Holding	United States
6	Babel Finance	900	\$80M	Series B 2022-05-25	\$2.0B 10T Fund, BAI Capital, Dragonfly Capital, Jeneration Capital, Circle Ventures	Hong Kong
8	ADDX	890	\$58M	Series A 2022-05-24	N/A Hamilton Lane Advisors, Krungsri Finnovate, Stock Exchange of Thailand, UOB	Singapore
9	StarkWare	880	\$100M	Series D 2022-05-24	\$8.0B Coatue Management, Greenoaks Capital Management, Tiger Global Management	Israel
9	Sky Mavis	880	\$150M	Series C 2022-04-06	N/A Binance, Andreessen Horowitz, Animoca Brands, Paradigm, Dialectic	Vietnam

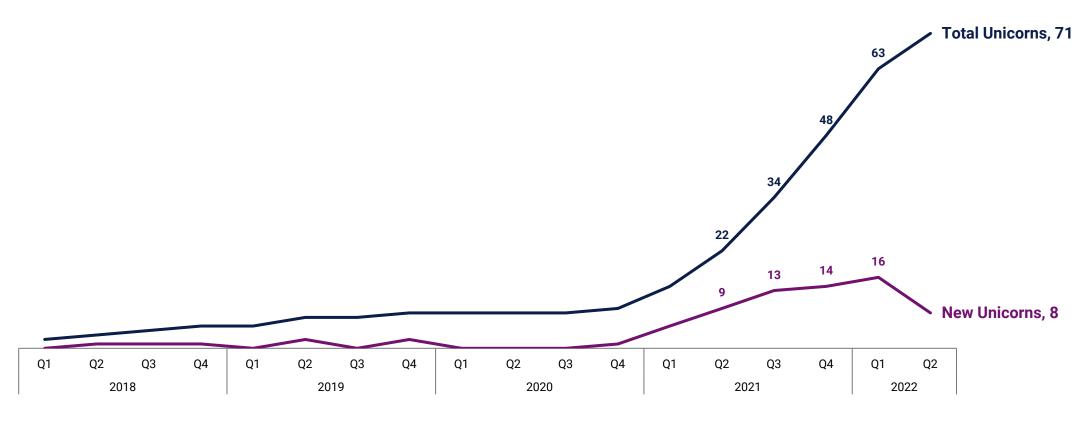






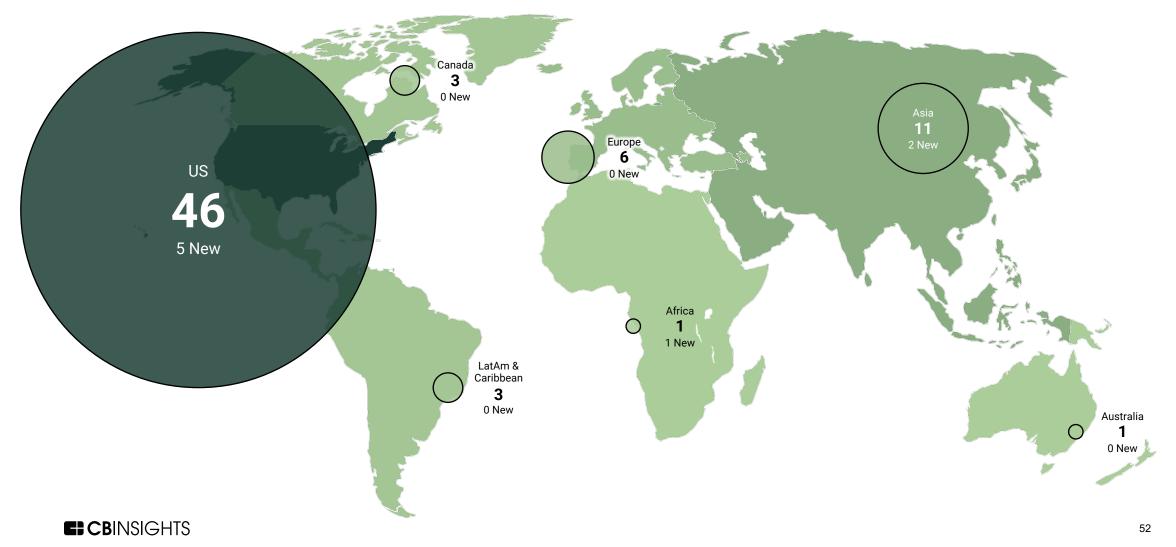


Unicorn births decrease in Q2'22, total herd reaches 71

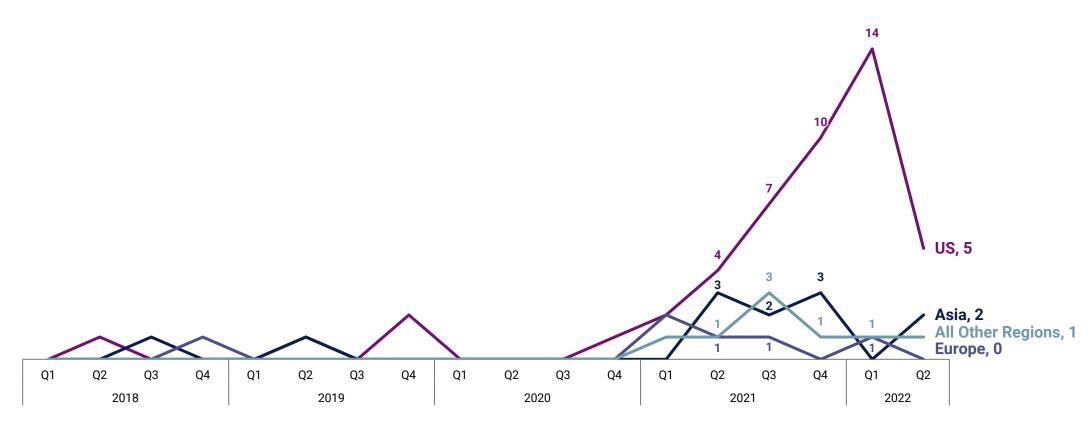




The US accounts for 65% of total unicorns

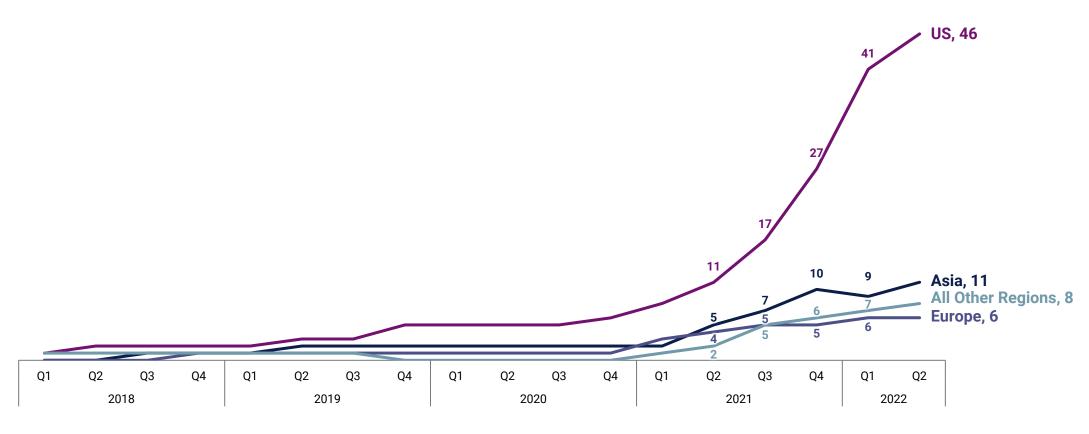


US unicorn births plummet 64% in Q2'22



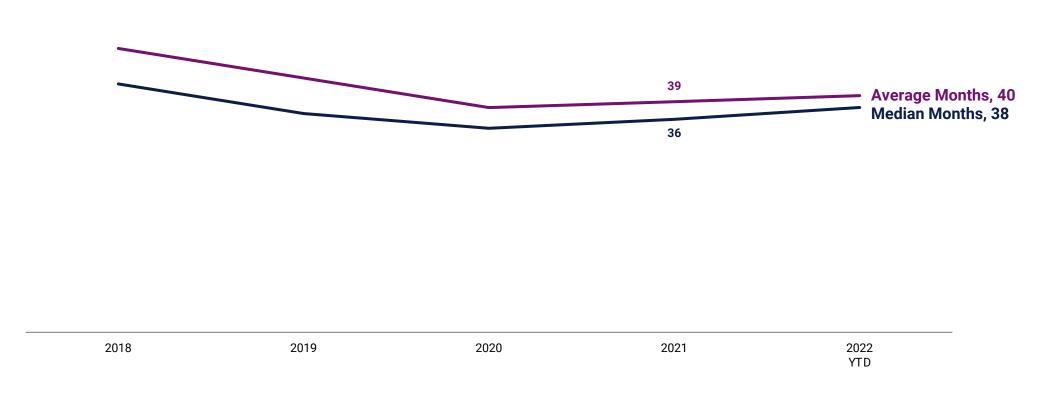


The US leads in total unicorns, followed by Asia at a distant second





Time from first funding to unicorn status ticks up in 2022 YTD





Global: Top unicorn births in Q2'22

	Company	Latest Valuation	Country
1	KuCoin	\$10.0B	Seychelles
2	Babel Finance	\$2.0B	Hong Kong
3	Magic Eden	\$1.6B	United States
4	Boba	\$1.5B	United States
5	Talos	\$1.3B	United States
6	0x	\$1.1B	United States
7	Genies	\$1.0B	United States
7	Opn	\$1.0B	Japan

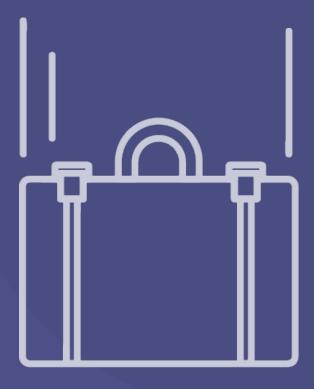


Global: Top unicorns by valuation in Q2'22

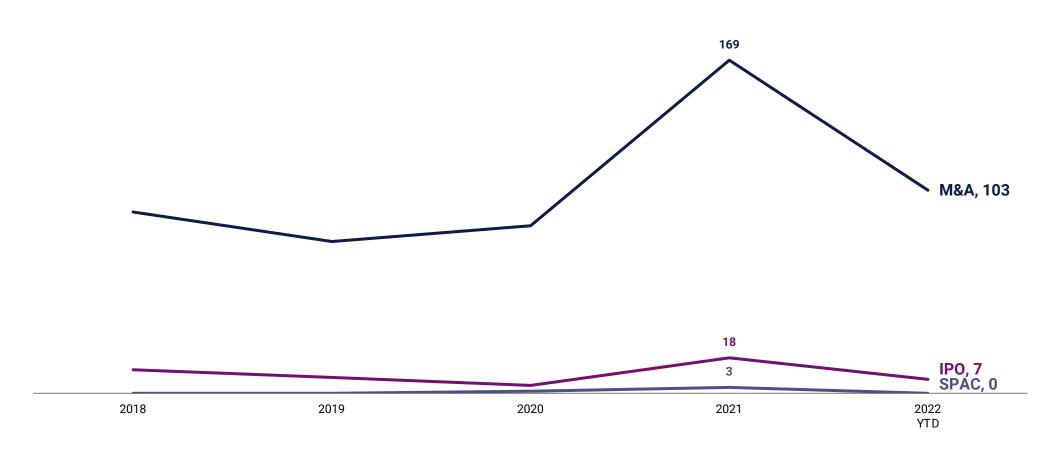
	Company	Latest Valuation	Country
1	FTX	\$32.0B	Bahamas
2	Ripple	\$15.0B	United States
3	Blockchain.com	\$14.0B	United Kingdom
4	OpenSea	\$13.3B	United States
5	Bitmain Technologies	\$12.0B	China
6	Alchemy	\$10.2B	United States
7	KuCoin	\$10.0B	Seychelles
7	Digital Currency Group	\$10.0B	United States
9	Chainalysis	\$8.6B	United States
10	Fireblocks	\$8.0B	United States
10	FalconX	\$8.0B	United States
10	StarkWare	\$8.0B	Israel



- • •
- - Global Trends | Q2 2022
- **Exit Trends**

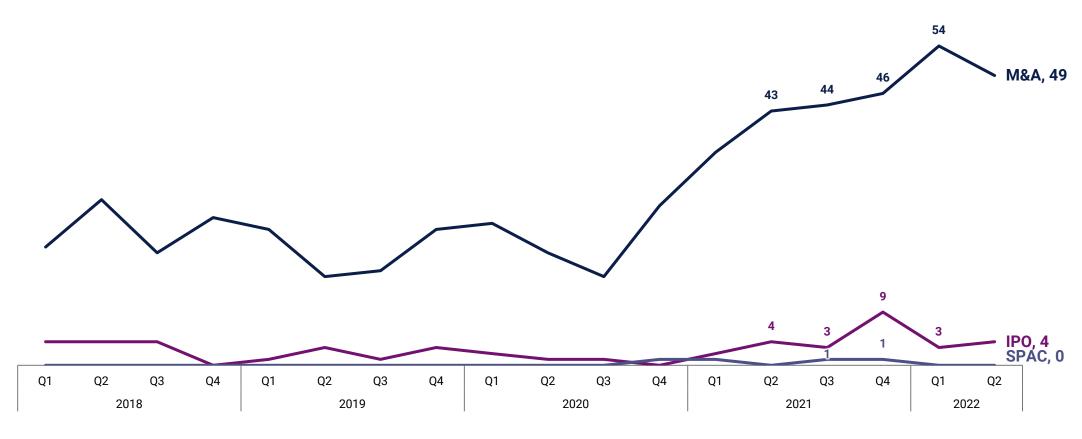


Global M&A exits are on pace for a record year, IPOs and SPACs slow



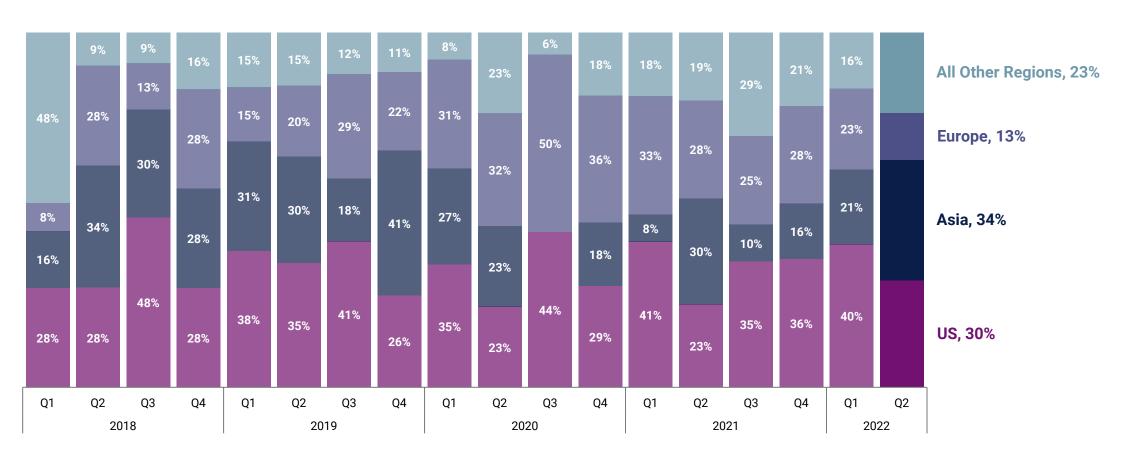


M&A exits see second-highest quarter ever in Q2'22





Asia overtakes the US in global exit share in Q2'22





Global: Top M&A exits in Q2'22

	Company	Exit Valuation	Acquirer	Country
1	Wyre	\$1.5B	Bolt	United States
2	REVA	\$50M	UK Earl International Auction	United States
3	Coinberry	\$31M	WonderFi	Canada
4	ВІТОМ	\$11M	VNSMART	Australia
5	OpenLocker	\$5M	Descrypto	United States



Global: Top IPOs in Q2'22

Company	Exit Valuation	Country
1 NFT Technologies	\$17M	Canada
2 Applied Blockchain	N/A	United States
2 Cryptyde	N/A	United States
2 FRNT	N/A	Canada



- Global Trends | Q2 2022
- Investors



Global: Top investors by company count in Q2'22

	Investor	Company Count	Investor Group	Country
1	Animoca Brands	23	Corp	Hong Kong
2	Andreessen Horowitz	22	vc	United States
3	Coinbase Ventures	17	cvc	United States
4	Pantera Capital	13	vc	United States
5	Dragonfly Capital	10	vc	United States
5	Jump Crypto	10	Corp	United States
5	Sandeep Nailwal	10	Angel	India
5	Shima Capital	10	vc	United States
5	Tiger Global Management	10	Asset/Investment Management	United States
10	Balaji Srinivasan	9	Angel	N/A
10	Hypersphere Ventures	9	vc	United States



Global: Top investors YTD by median Mosaic score of companies in 2022

	Investor	Median Mosaic Score	Country	Median Money Score	Median Momentum Score	Median Market Score	Median Management Score
1	Coatue Management	880	United States	960	820	880	630
2	B Capital Group	870	United States	940	825	880	690
3	Ribbit Capital	830	United States	880	825	830	550
4	SoftBank Group	820	Japan	970	840	810	660
5	Liberty City Ventures	805	United States	925	700	880	515
6	Kingsway Capital Partners	790	United Kingdom	900	700	880	590
7	Lightspeed Venture Partners	785	United States	955	670	830	675
8	Paradigm	780	United States	925	670	880	530
8	Sequoia Capital	780	United States	960	600	770	450
8	Sequoia Capital China	780	China	850	670	830	520



Global: Top VCs by company count in Q2'22

Investor	Company Country
1 Andreessen Horowitz	22 United States
2 Pantera Capital	13 United States
3 Dragonfly Capital	10 United States
3 Shima Capital	10 United States
5 Hypersphere Ventures	9 United States
6 Paradigm	8 United States
6 Soma Capital	8 United States
8 Framework Ventures	7 United States
8 IOSG	7 Hong Kong
10 Cadenza Ventures	6 United States
10 Infinity Ventures Crypto	6 Japan



Global: Top VCs YTD by median Mosaic score of companies in 2022

	Investor	Median Mosaic Score	Country	Median Money Score	Median Momentum Score	Median Market Score	Median Management Score
1	B Capital Group	870	United States	940	825	880	690
2	Ribbit Capital	830	United States	880	825	830	550
3	Liberty City Ventures	805	United States	925	700	880	515
4	Lightspeed Venture Partners	785	United States	955	670	830	675
5	Paradigm	780	United States	925	670	880	530
5	Sequoia Capital	780	United States	960	600	770	450
5	Sequoia Capital China	780	China	850	670	830	520
8	Accel	740	United States	800	735	830	440
8	Andreessen Horowitz	740	United States	900	670	790	575
8	Variant Fund	740	United States	880	670	880	625



Global: Top CVCs by company count in Q2'22

Investor	Company Country
1 Coinbase Ventures	17 United States
2 Circle Ventures	7 United States
2 FTX Ventures	7 Bahamas
4 Ethereal Ventures	5 United States
5 ConsenSys Mesh	4 United States
5 KuCoin Ventures	4 China
5 Samsung NEXT	4 United States
8 Huobi Ventures	3 Seychelles
8 KB Investment	3 South Korea
8 OKX Blockdream Ventures	3 Malta
8 Republic Capital	3 United States



Global: Top CVCs YTD by median Mosaic score of companies in 2022

	Investor	Median Mosaic Score	Country	Median Management Score	Median Money Score	Median Momentum Score	Median Market Score
1	Coinbase Ventures	735	United States	575	850	650	830
2	FTX Ventures	730	Bahamas	595	885	670	800
3	Alameda Research Ventures	715	Hong Kong	470	775	615	880
4	KB Investment	695	South Korea	760	830	455	750
5	gumi Cryptos	690	Japan	470	720	615	790
6	Samsung NEXT	685	United States	510	715	650	690
7	Ethereal Ventures	680	United States	450	770	585	880
8	Binance Labs	670	United States	535	670	610	790
8	Circle Ventures	670	United States	470	755	610	880
10	Republic Capital	650	United States	525	725	640	855



Global: Top investor pairs YTD by number of shared companies in 2022

Investor 1	Investor 2	2022 Shared Portfolio Companies	Investor 1 Country	Investor 2 Country
1 Coinbase Ventures	Pantera Capital	11	United States	United States
2 Andreessen Horowitz	Coinbase Ventures	7	United States	United States
3 Andreessen Horowitz	Paradigm	6	United States	United States
3 Andreessen Horowitz	Animoca Brands	6	United States	Hong Kong
3 Animoca Brands	Dapper Labs	6	Hong Kong	Canada
3 DeFiance Capital	Three Arrows Capital	6	Virgin Islands (British)	Singapore
3 Mechanism Capital	Delphi Digital	6	United States	United States



- • •
- • •
- Global | Q2 2022





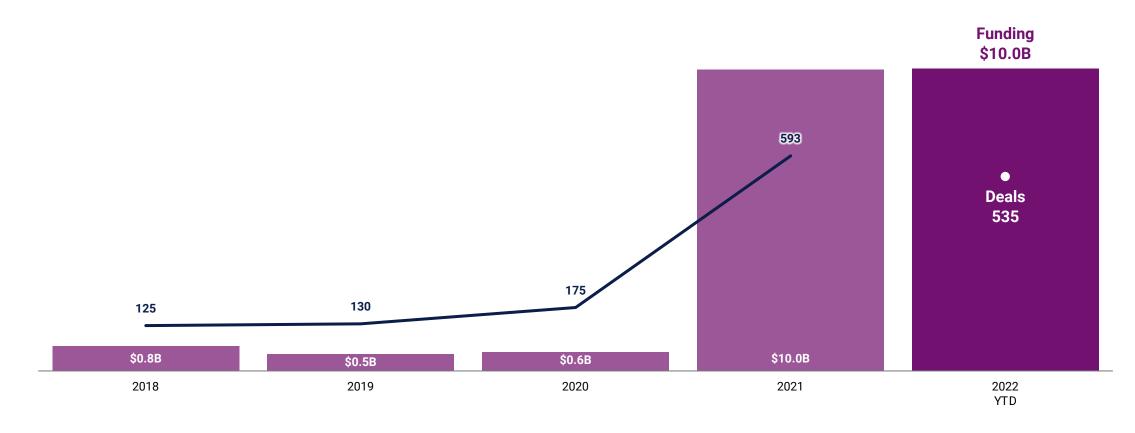


- • •
- • •
- • •
- Collection Spotlights | Q2 2022
- Web3



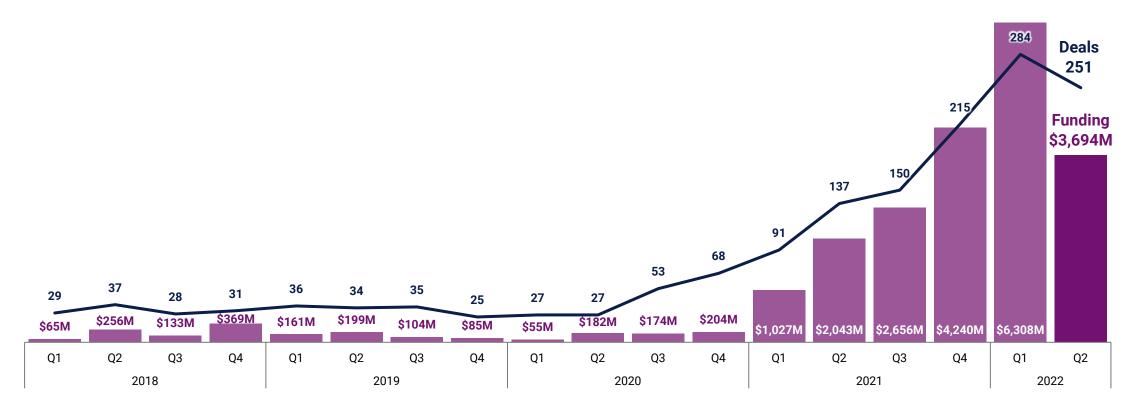


Global funding to Web3 startups in 2022 already matches 2021's total





Web3 funding and deals fall in Q2'22 after a 6-quarter increase



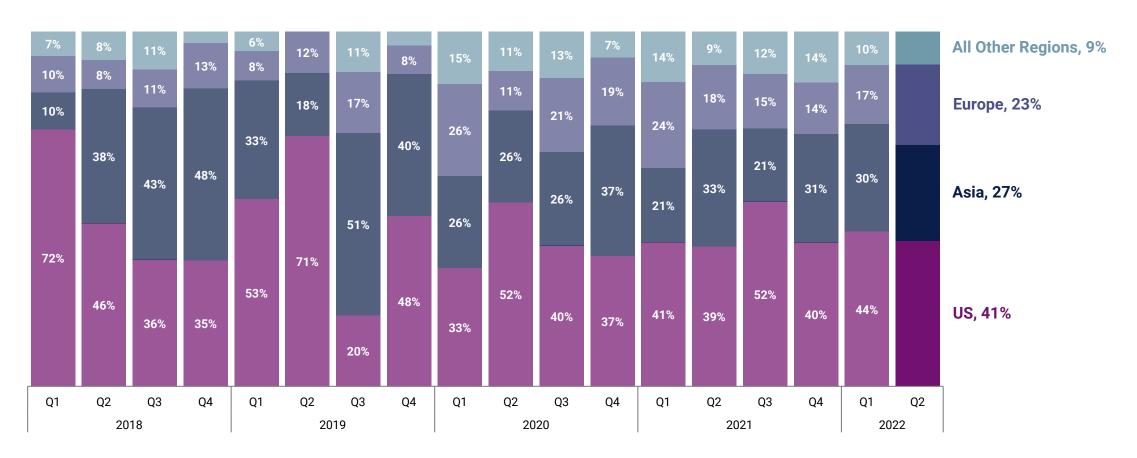


US funding sinks, Europe is the only region with growth QoQ



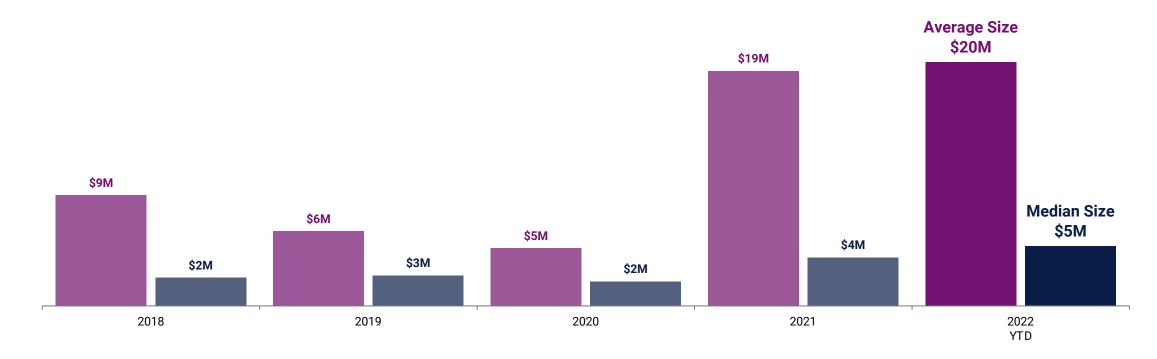


The US leads Web3 global deal share, followed by Asia



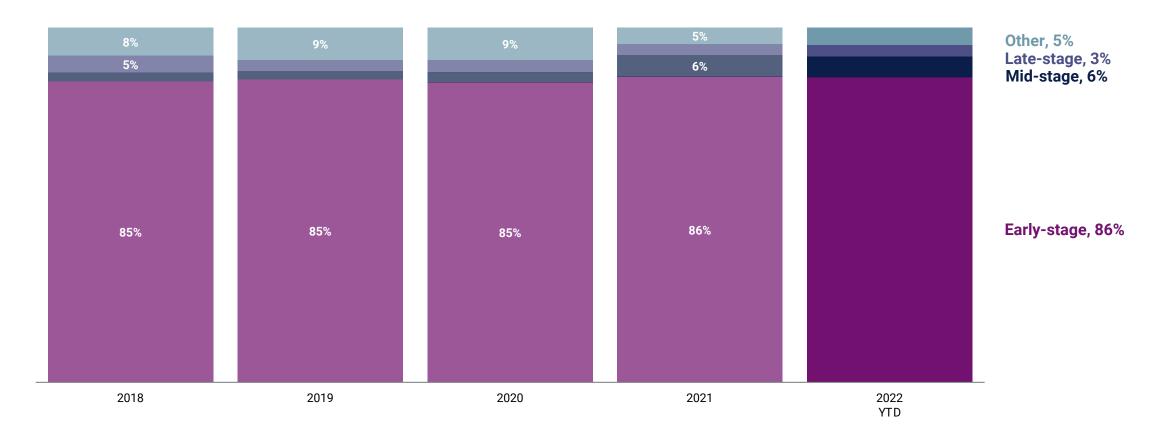


Average and median Web3 deal sizes already exceed 2021's totals





Early-stage deals continue to dominate in 2022 YTD





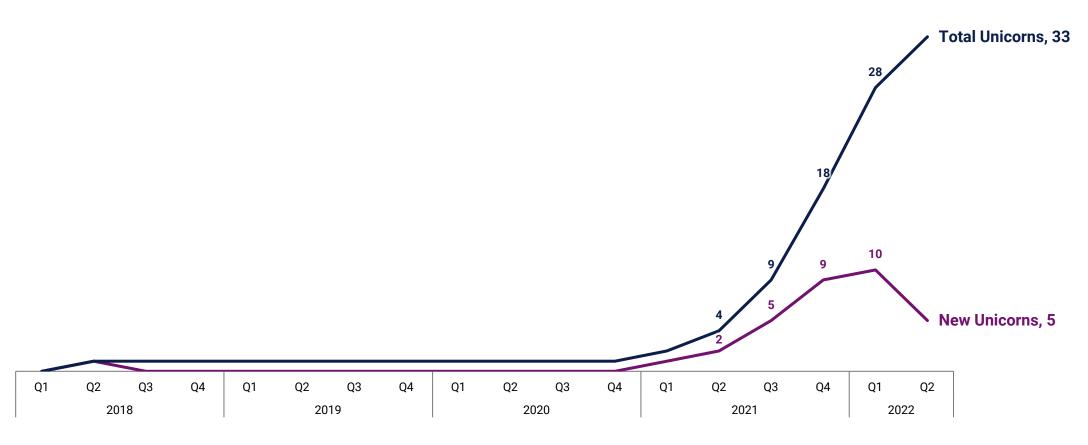
State of Blockchain | Collection Spotlights | Web3

Web3: Top equity deals in Q2'22

	Company	Round Amount	Round Date	Round Valuation Select Investors	Country	% of Total Funding
1	Circle	\$400M	Venture Capital 2022-04-12	N/A Fidelity Investments, Marshall Wace Asset Management, BlackRock, Fin Capital	United States	10.8%
2	NEAR Protocol	\$350M	Series C 2022-04-06	N/A Tiger Global Management, Dragonfly Capital, FTX Ventures, Republic Capital, Hashed	Switzerland	9.5%
3	Sky Mavis	\$150M	Series C 2022-04-06	N/A Binance, Andreessen Horowitz, Animoca Brands, Paradigm, Dialectic	Vietnam	4.1%
3	Genies	\$150M	Series C 2022-04-12	\$1.0B Silver Lake, New Enterprise Associates, Bond, Tamarack Global	United States	4.1%
3	MSquared	\$150M	Series A 2022-04-07	\$1.0B Andreessen Horowitz, SoftBank Group, CMT Digital, Ethereal Ventures, Mirana Ventures	United Kingdom	4.1%
6	Magic Eden	\$130M	Series B 2022-06-21	\$1.6B Electric Capital, Greylock Partners, Lightspeed Venture Partners, Sequoia Capital, Paradigm	United States	3.5%
7	Rario	\$120M	Series A 2022-04-21	N/A Dream Capital, Alpha Wave Global, Animoca Brands, Kingsway Capital Partners, Presight Capital	Singapore	3.2%
8	StarkWare	\$100M	Series D 2022-05-24	\$8.0B Coatue Management, Greenoaks Capital Management, Tiger Global Management	Israel	2.7%
9	bloXroute Labs	\$70M	Series B 2022-04-12	\$382M SoftBank Group	United States	1.9%
9	0x	\$70M	Series B 2022-04-26	\$1.1B Greylock Partners, Jump Capital, OpenSea, Pantera Capital, Jared Leto	United States	1.9%

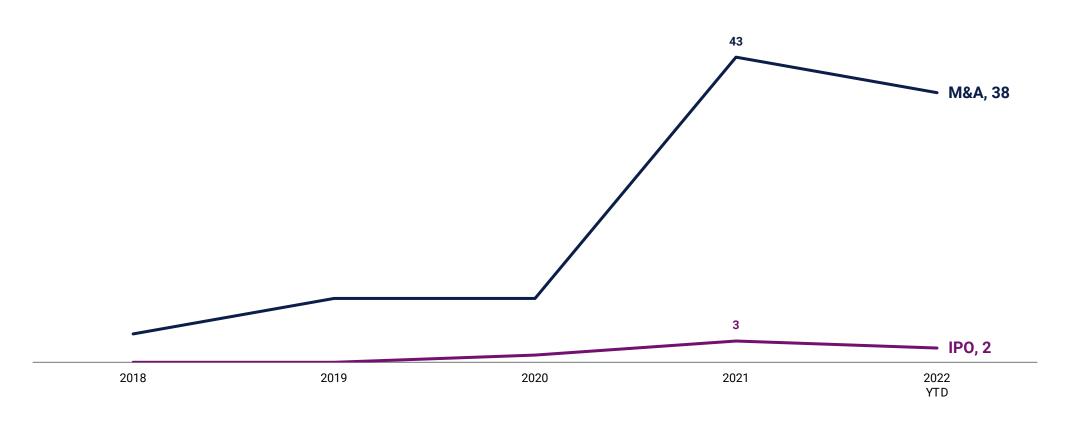


New Web3 unicorns falls by half in Q2'22, total herd reaches 33



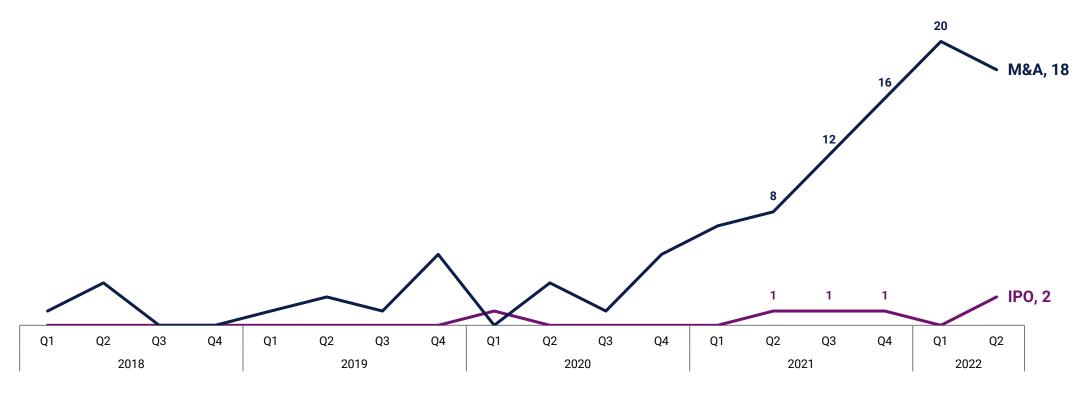


Web3 M&A exits in 2022 YTD are already close to 2021's total





Q2'22 sees second-highest quarter ever for Web3 M&A exits



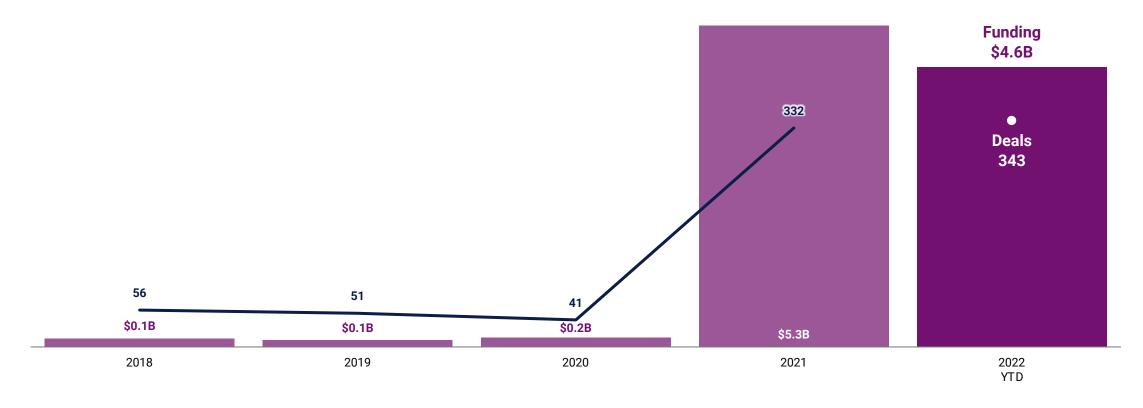


- Collection Spotlights | Q2 2022
- NFTs, Gaming, & Metaverse



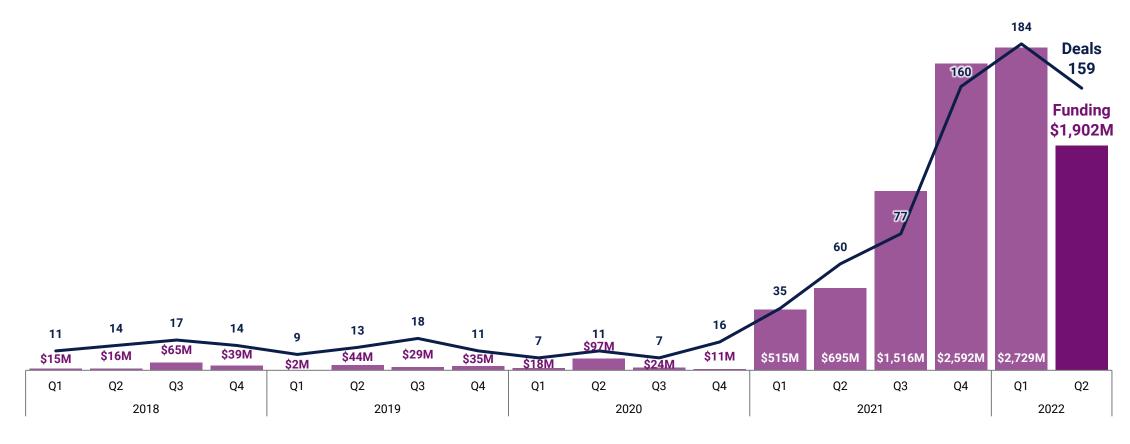


Deals in 2022 YTD already exceed 2021's total



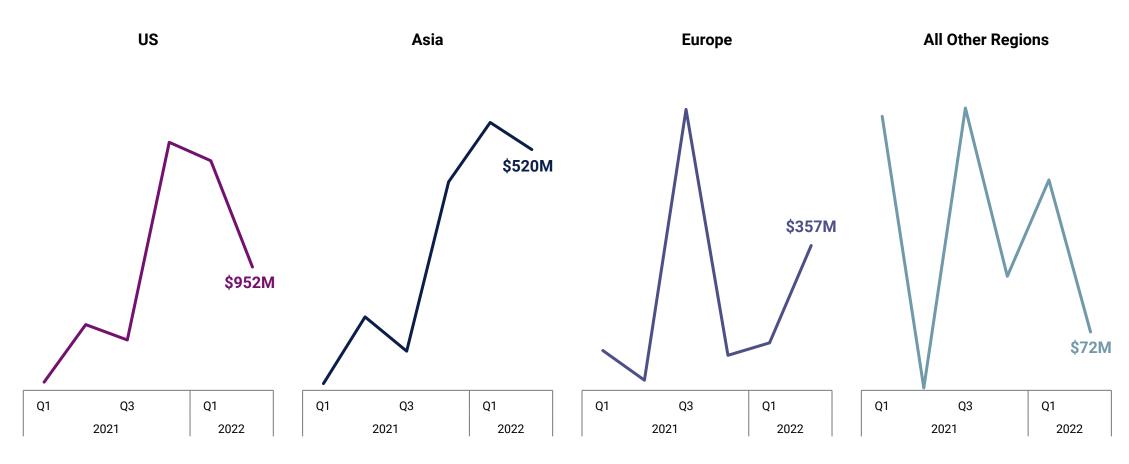


Funding and deals both fall in Q2'22



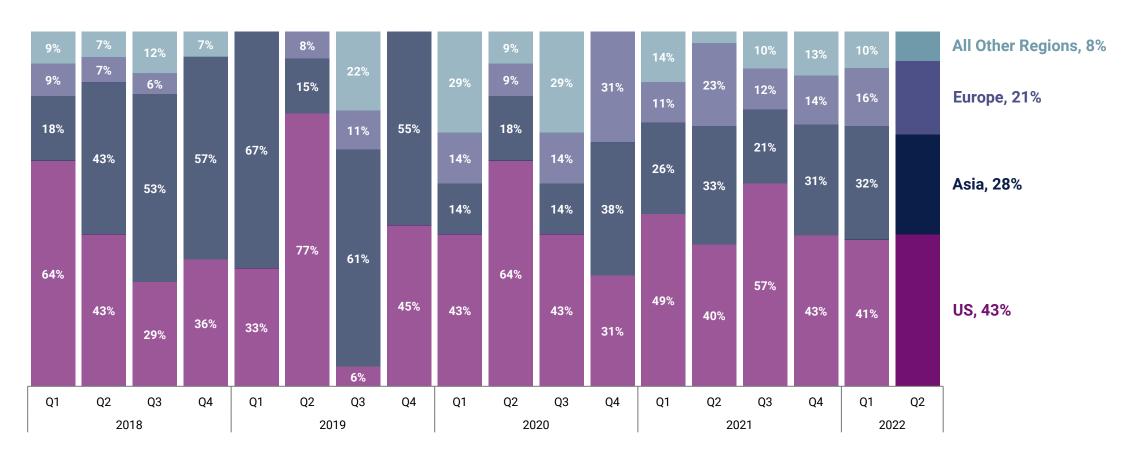


Quarterly funding falls everywhere except Europe



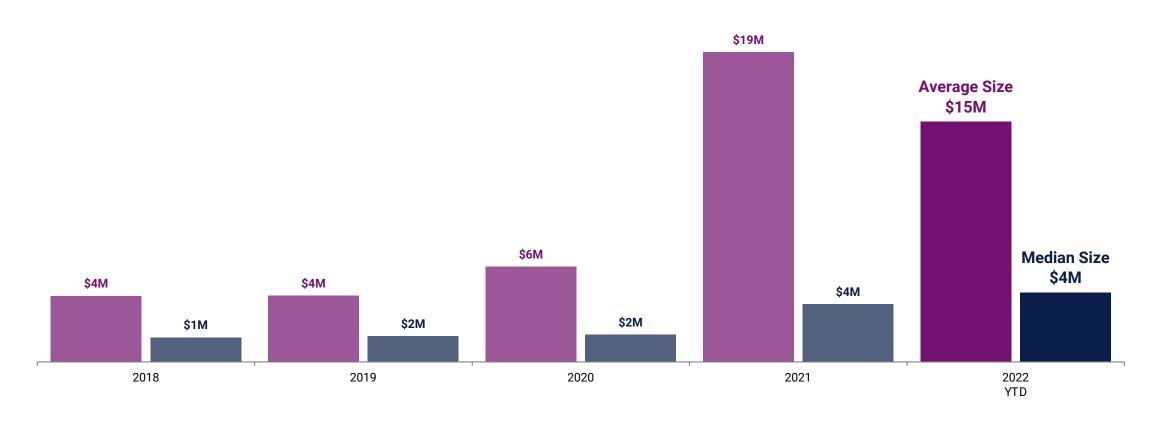


The US continues to lead in global deal share



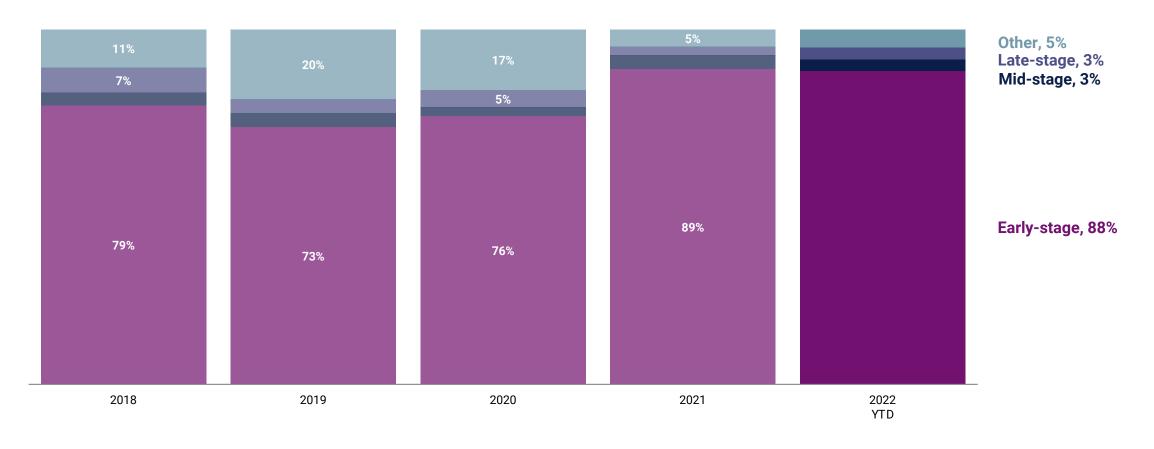


Average deal size in 2022 so far is at 79% of 2021's level





Early-stage deal share continues to dominate in 2022 YTD



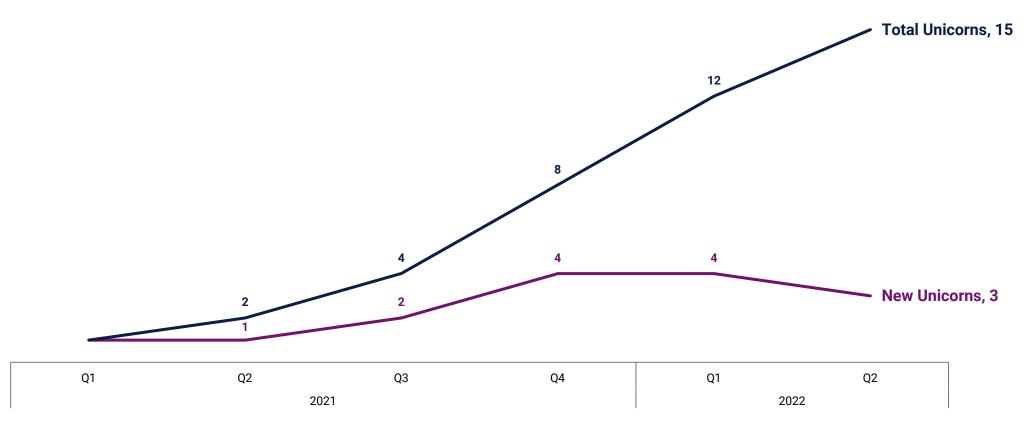


NFTs, Gaming, & Metaverse: Top equity deals in Q2'22

	Company	Round Amount	Round Date	Round Valuation Select Investors	Country	% of Total Funding
1	Sky Mavis	\$150M	Series C 2022-04-06	N/A Binance, Andreessen Horowitz, Animoca Brands, Paradigm, Dialectic	Vietnam	7.9%
1	Genies	\$150M	Series C 2022-04-12	\$1.0B Silver Lake, New Enterprise Associates, Bond, Tamarack Global	United States	7.9%
1	MSquared	\$150M	Series A 2022-04-07	\$1.0B Andreessen Horowitz, SoftBank Group, CMT Digital, Ethereal Ventures, Mirana Ventures	United Kingdom	7.9%
4	Magic Eden	\$130M	Series B 2022-06-21	\$1.6B Electric Capital, Greylock Partners, Lightspeed Venture Partners, Sequoia Capital, Paradigm	United States	6.8%
5	Rario	\$120M	Series A 2022-04-21	Dream Capital, Alpha Wave Global, Animoca N/A Brands, Kingsway Capital Partners, Presight Capital	Singapore	6.3%
6	Ekta	\$60M	Private Equity 2022-06-17	N/A Global Emerging Markets	Indonesia	3.2%
7	Zora	\$50M	Series C 2022-05-05	\$600M Haun Ventures, Coinbase Ventures, Kindred Ventures	United States	2.6%
8	N3TWORK Studios	\$46M	Series A 2022-05-18	N/A Griffin Gaming Partners, Kleiner Perkins Caufield & Byers, N3twork, Floodgate, Galaxy Interactive	United States	2.4%
9	Irreverent Labs	\$40M	Series A 2022-05-06	N/A Andreessen Horowitz, Capitoria, Infinity Ventures Crypto, Solana Labs	United States	2.1%
10	Jadu AR	\$36M	Series A 2022-05-17	Bain Capital Crypto, The Venture Reality Fund, \$184M Com2uS, LG Technology Ventures, Permit Ventures	United States	1.9%

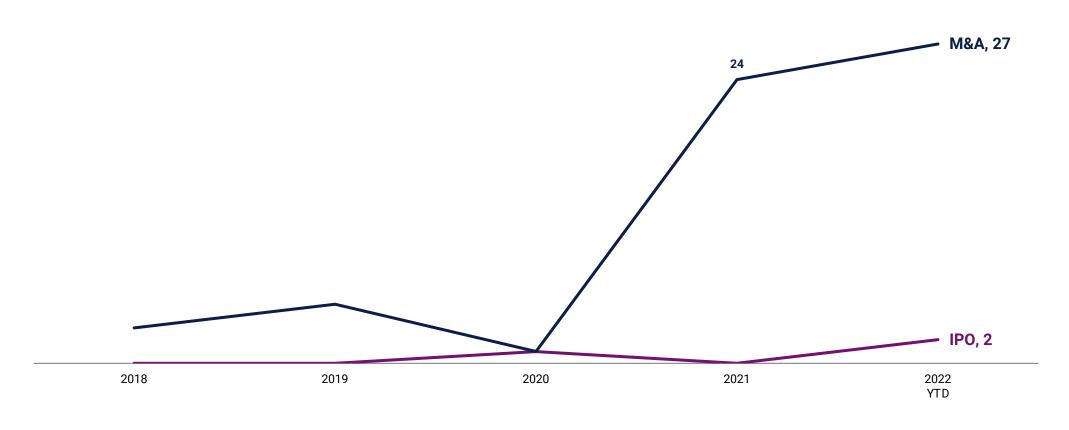


3 unicorn births in Q2'22 bring the total herd to 15



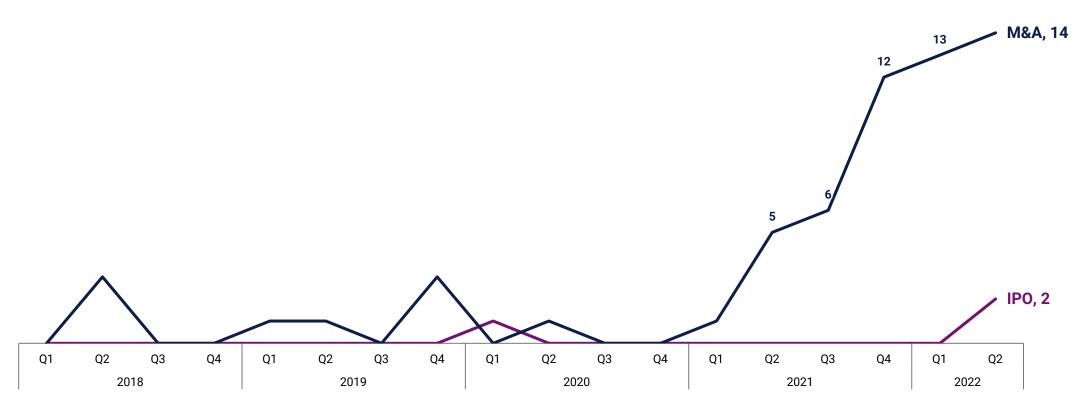


M&A exits and IPOs in 2022 so far already exceed 2021's year-end totals





M&A exits hit new quarterly record



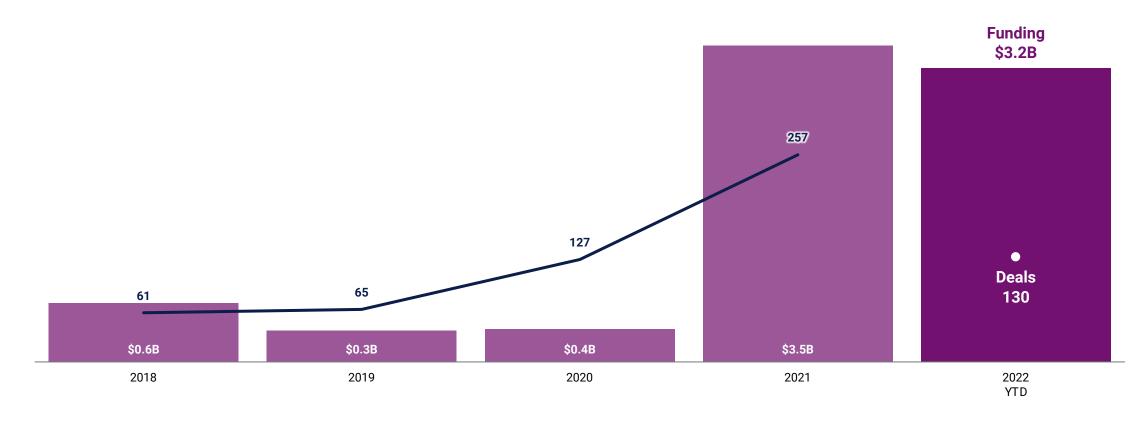


- Collection Spotlights | Q2 2022
- DeFi



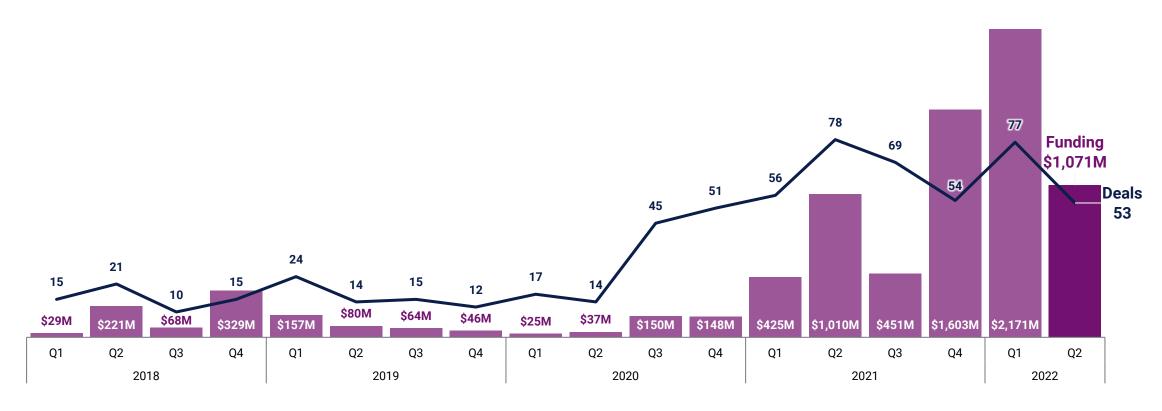


Funding is on track for a record year





DeFi funding and deals fall QoQ



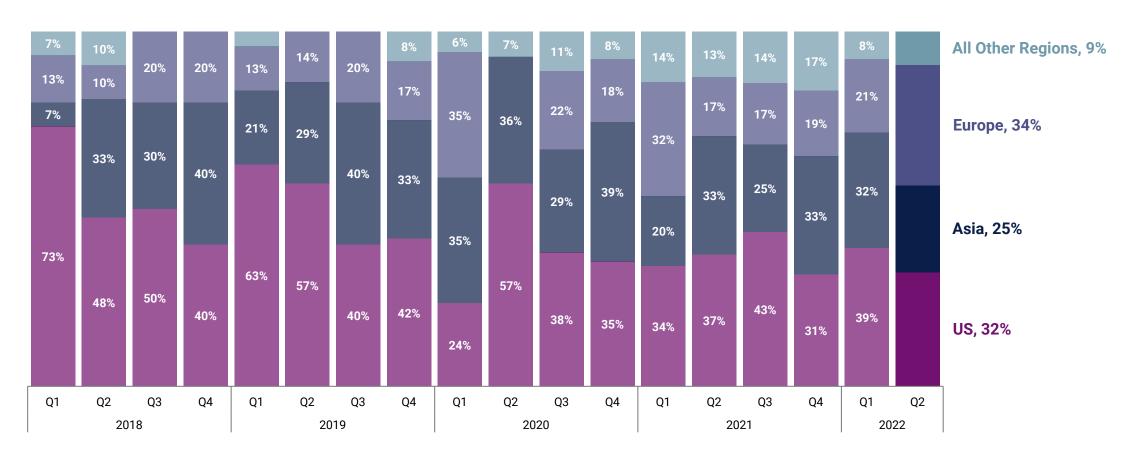


DeFi funding drops QoQ across the US, Asia, and Europe



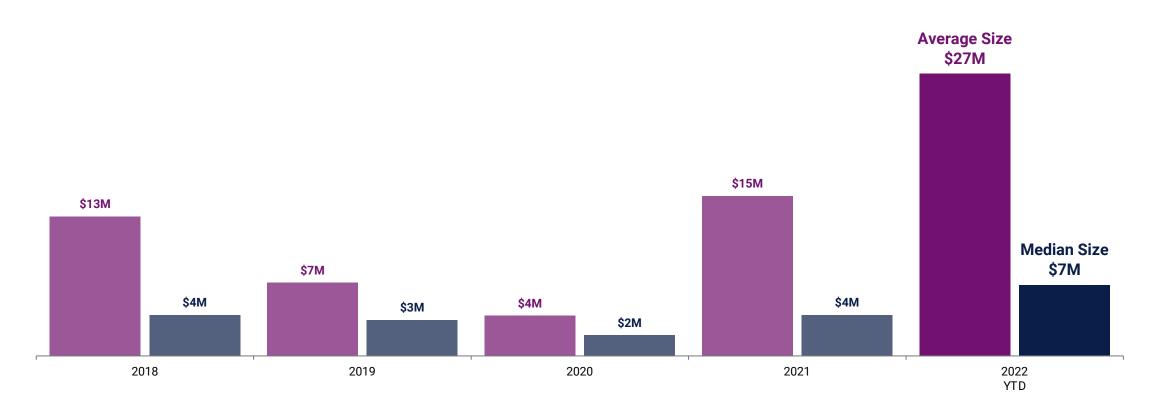


Europe overtakes the US to lead deal share



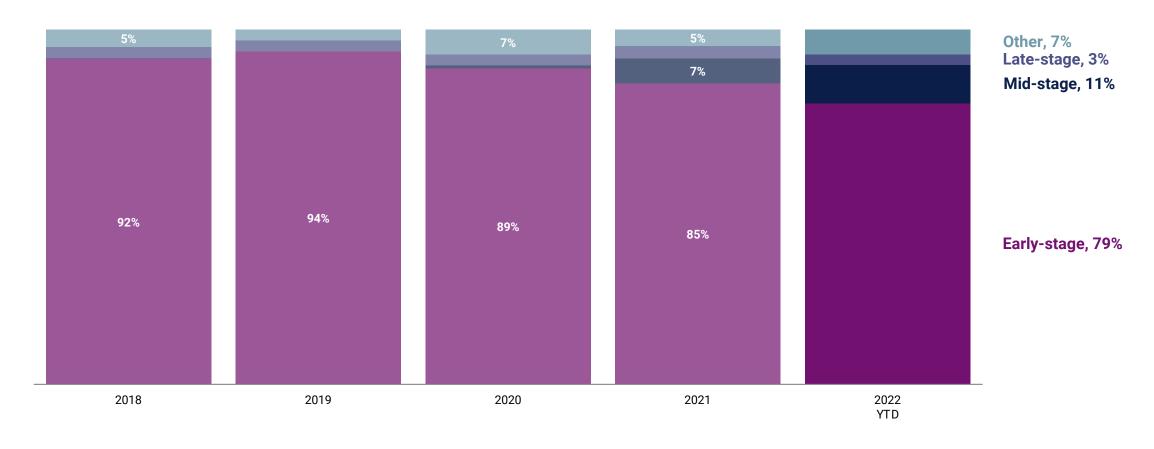


Average and median deal sizes both exceed 2021's totals in 2022 YTD





DeFi deals start to mature, mid-stage deal share grows 4 percentage points



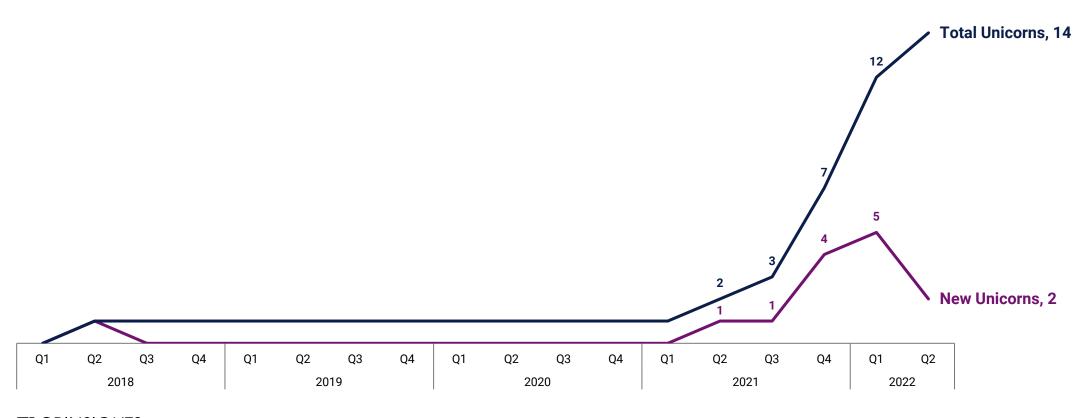


DeFi: Top equity deals in Q2'22

	Company	Round Amount	Round Date	Round Valuation Select Investors	Country	% of Total Funding
1	Circle	\$400M	Venture Capital 2022-04-12	N/A Fidelity Investments, Marshall Wace Asset Management, BlackRock, Fin Capital	United States	37.3%
2	StarkWare	\$100M	Series D 2022-05-24	\$8.0B Coatue Management, Greenoaks Capital Management, Tiger Global Management	Israel	9.3%
3	bloXroute Labs	\$70M	Series B 2022-04-12	\$382M SoftBank Group	United States	6.5%
3	0x	\$70M	Series B 2022-04-26	\$1.1B Greylock Partners, Jump Capital, OpenSea, Pantera Capital, Jared Leto	United States	6.5%
5	Boba	\$45M	Series A 2022-04-05	Hypersphere Ventures, 10X Capital, \$1.5B Alphanonce, Crypto.com Capital, DeFi Technologies	United States	4.2%
6	Argent	\$40M	Series B 2022-04-28	N/A Fabric Ventures, Metaplanet, Index Ventures, Creandum, Paradigm	United Kingdom	3.7%
6	Moralis Web3 Technology	\$40M	Series A 2022-05-11	\$215M EQT Ventures, Coinbase Ventures, Dispersion Capital, Fabric Ventures	Sweden	3.7%
8	Zenith Chain	\$35M	Series A 2022-04-09	N/A GEM Digital	Lithuania	3.3%
9	Euler	\$32M	Series B 2022-06-07	N/A Haun Ventures, FTX Ventures, Jump Crypto, Uniswap Labs Ventures, Variant Fund	United Kingdom	3.0%
10	SingularityDAO	\$25M	Undisclosed 2022-05-19	N/A LDA Capital	United Arab Emirates	2.3%

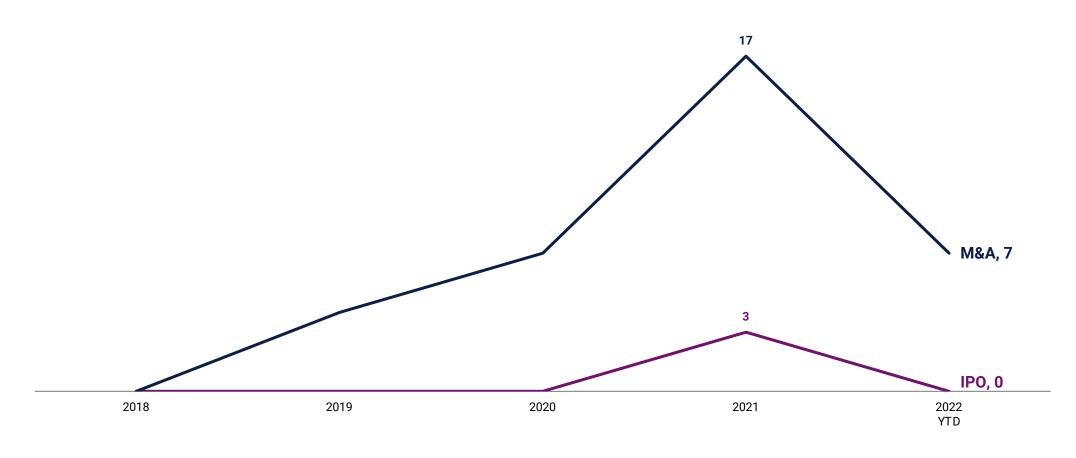


New unicorns decrease QoQ



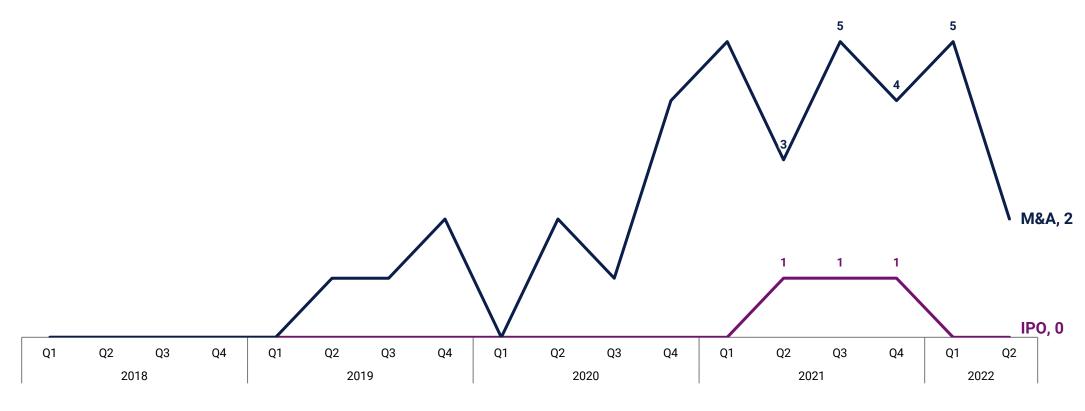


M&A exits at 41% of 2021's total, no IPOs so far in 2022





Only 2 DeFi M&A exits in Q2'22, IPOs flatten at 0

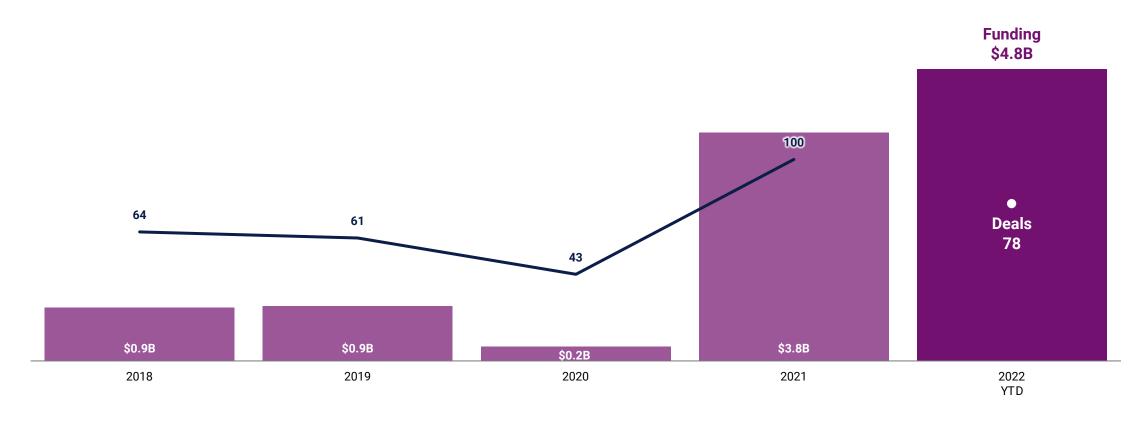




- Collection Spotlights | Q2 2022
- Infrastructure & Development

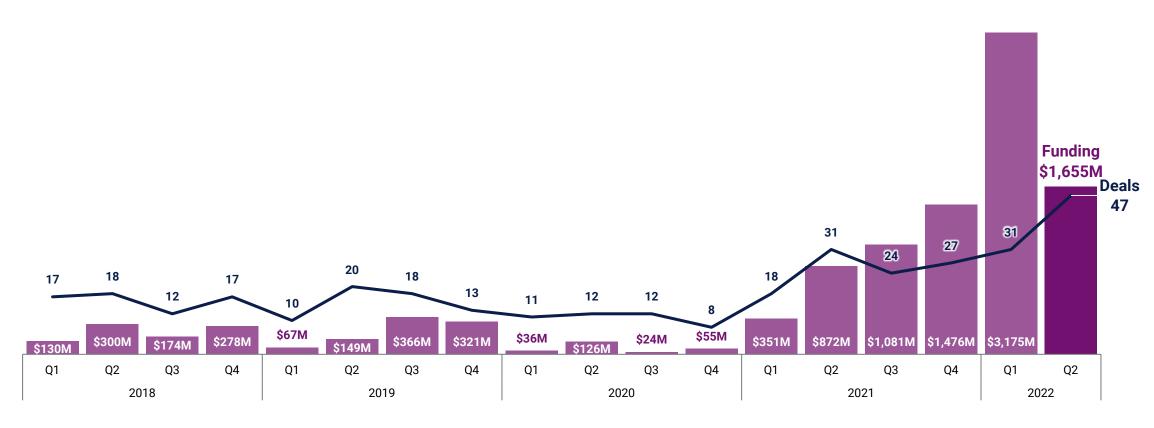


Funding in 2022 already overtakes 2021's year-end total



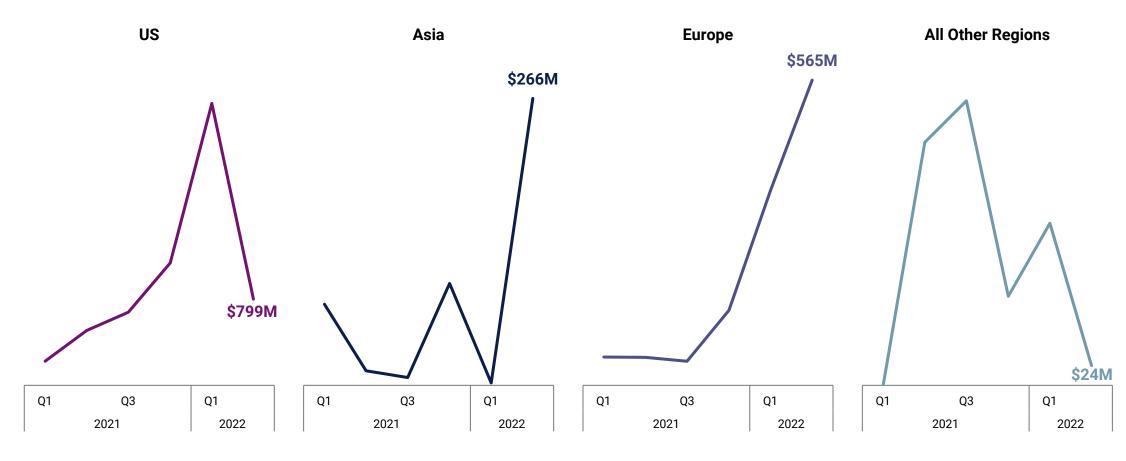


Funding declines 48% QoQ, but deals hit an all-time high



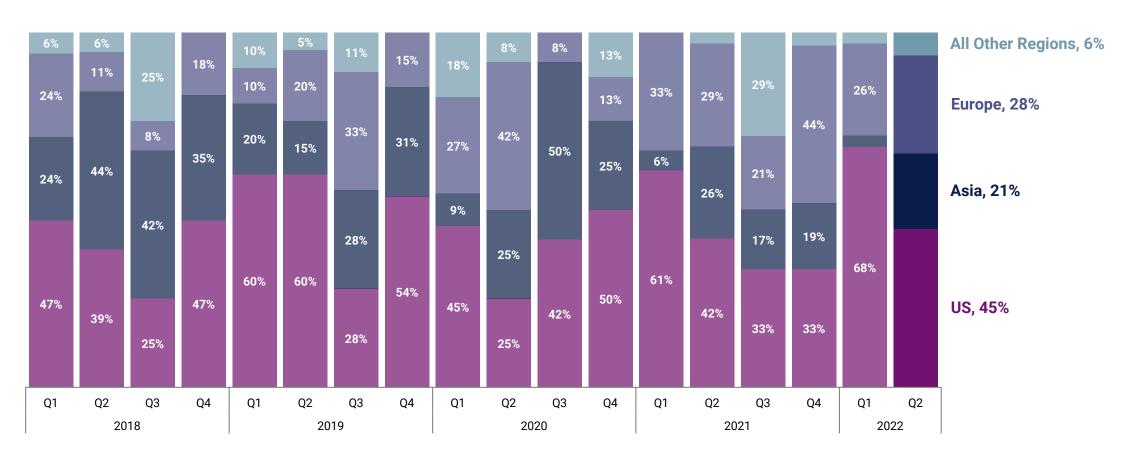


Asia and Europe see strong quarterly growth in funding, US funding falls



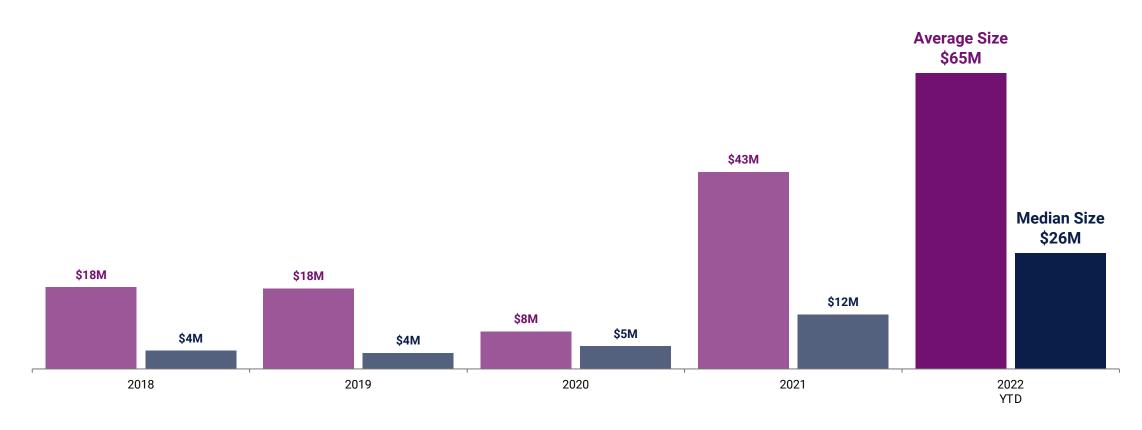


US deal share plummets 23 percentage points in Q2'22



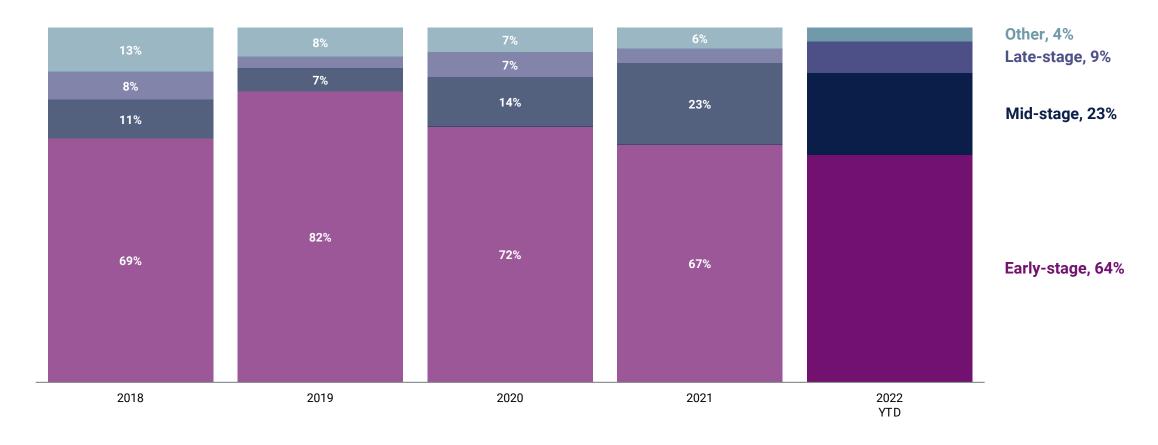


Average and median deal sizes exceed 2021's levels in 2022 YTD





Late-stage deal share ticks up 5 percentage points in 2022 YTD



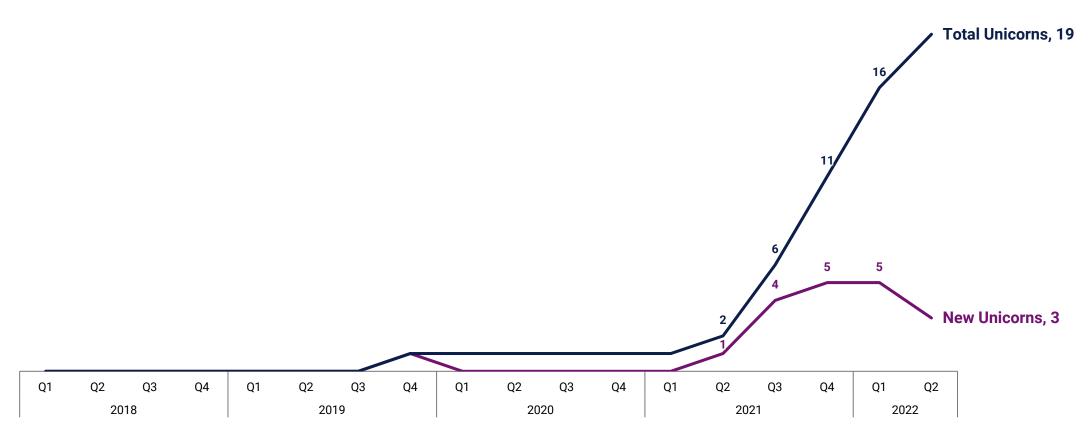


Infrastructure & Development: Top equity deals in Q2'22

	Company	Round Amount	Round Date	Round Valuation Select Investors	Country	% of Total Funding
1	NEAR Protocol	\$350M	Series C 2022-04-06	N/A Tiger Global Management, Dragonfly Capital, FTX Ventures, Republic Capital, Hashed	Switzerland	21.2%
2	Lightspark	\$175M	Series A 2022-05-12	N/A Andreessen Horowitz, Paradigm, Coatue Management, Felix Capital, Matrix Partners	United States	10.6%
3	Talos	\$105M	Series B 2022-05-10	\$1.3B General Atlantic, Andreessen Horowitz, Castle Island Ventures, Fidelity Investments, PayPal Ventures	United States	6.3%
4	StarkWare	\$100M	Series D 2022-05-24	\$8.0B Coatue Management, Greenoaks Capital Management, Tiger Global Management	Israel	6.0%
4	Prime Trust	\$100M	Series B 2022-06-22	N/A Commerce Ventures, Kraken Ventures, Mercato Partners, Seven Peaks Ventures, University Growth Fund	United States	6.0%
6	bloXroute Labs	\$70M	Series B 2022-04-12	\$382M SoftBank Group	United States	4.2%
6	Lightning Labs	\$70M	Series B 2022-04-05	\$551M Baillie Gifford & Co., Valor Equity Partners, Vlad Tenev, Brevan Howard, Goldcrest Capital	United States	4.2%
8	InfStones	\$66M	Series C 2022-06-01	N/A GGV Capital, SoftBank Group, A&T Capital, INCE Capital, SNZ Holding	United States	4.0%
9	Ekta	\$60M	Private Equity 2022-06-17	N/A Global Emerging Markets	Indonesia	3.6%
10	Boba	\$45M	Series A 2022-04-05	\$1.5B Hypersphere Ventures, 10X Capital, Alphanonce, Crypto.com Capital, DeFi Technologies	United States	2.7%

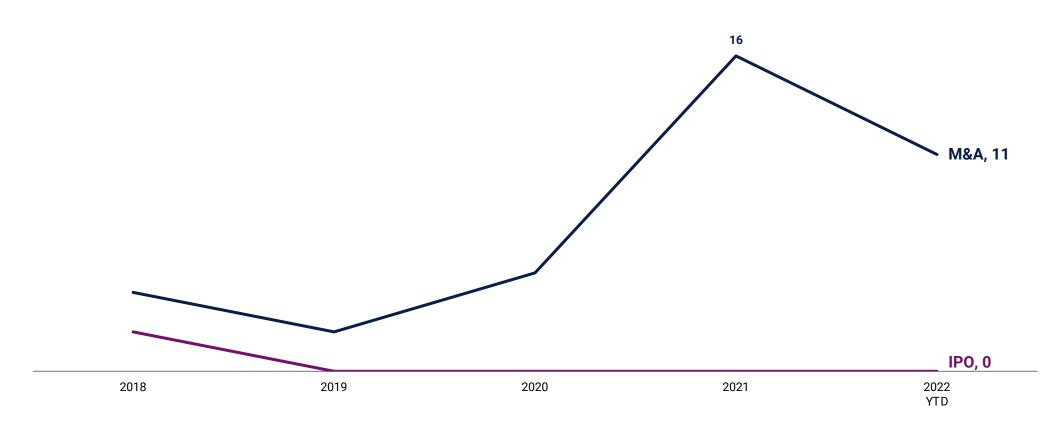


3 new unicorns in Q2'22 brings the total count to 19



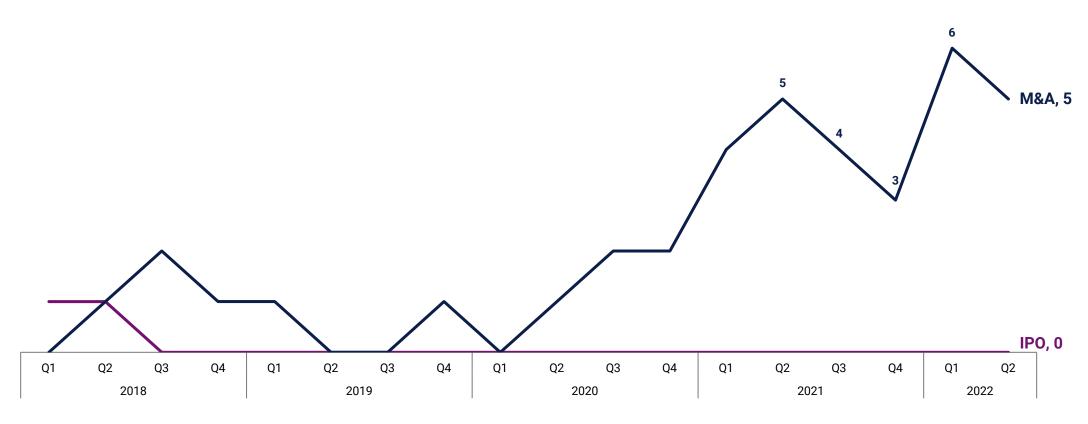


M&A exits are on pace for a record year in 2022





M&A exits tick down QoQ



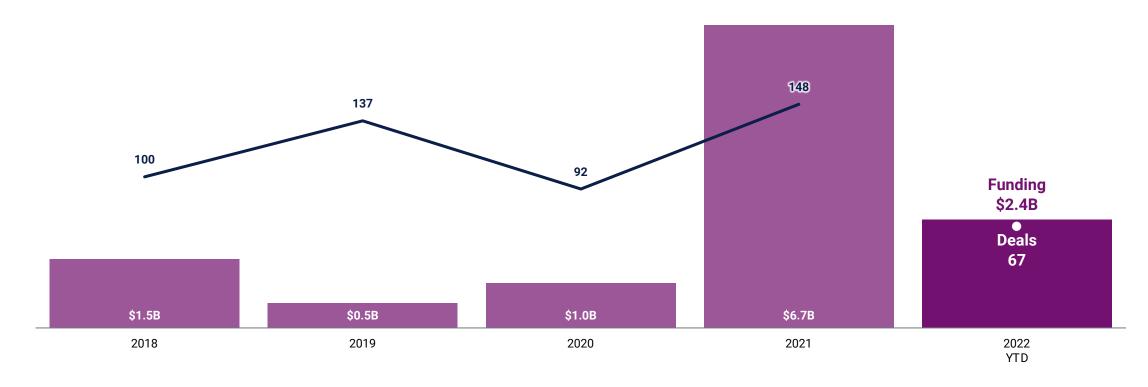


- Collection Spotlights | Q2 2022
- Exchanges & Wallets



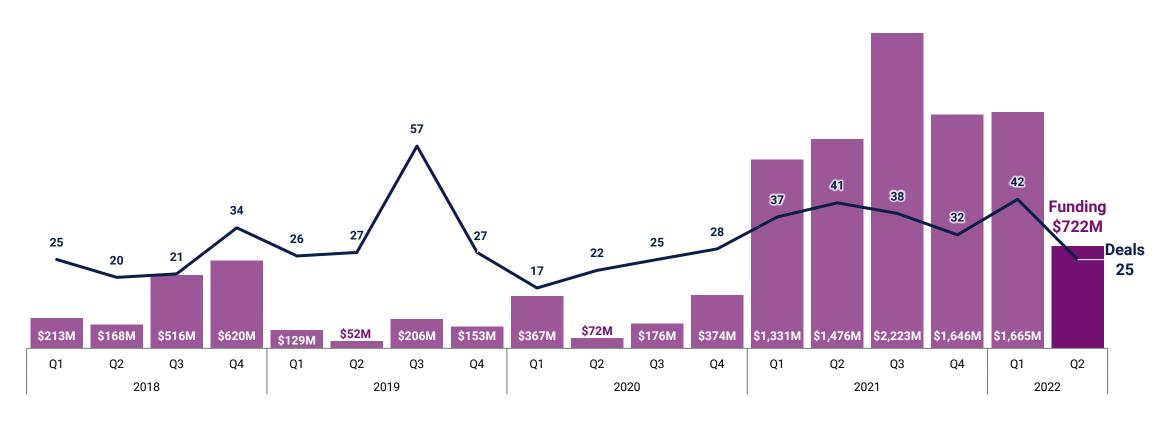


Funding is at 36% and deals are at 45% of 2021's totals in 2022 YTD





Quarterly funding hits a 6-quarter low



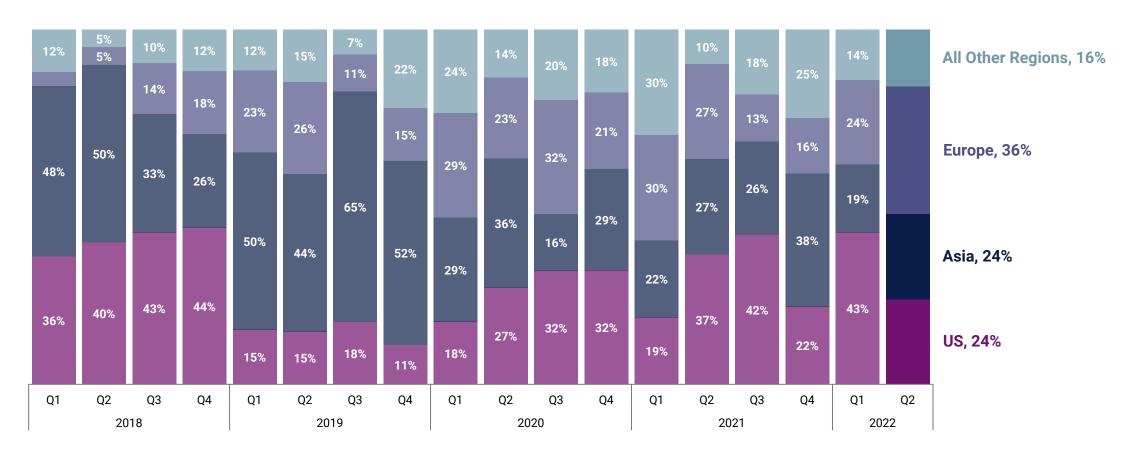


US funding plummets, Asia is the only region to see QoQ growth



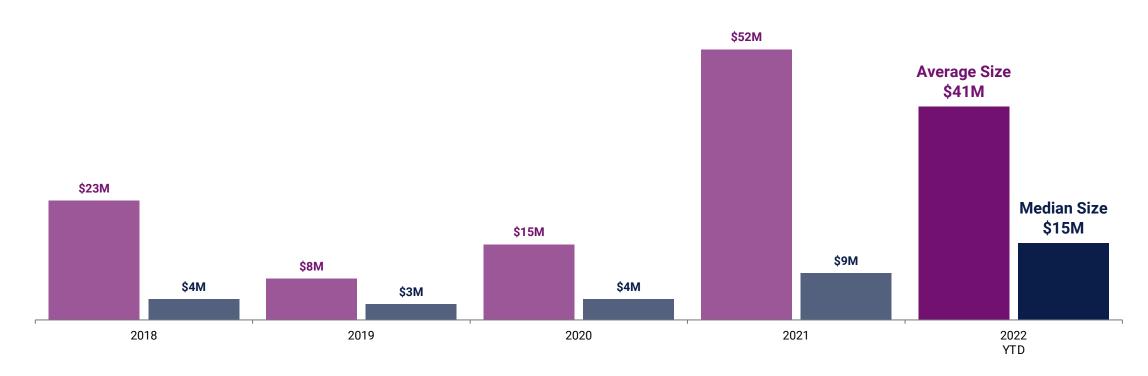


Europe leads global deal share



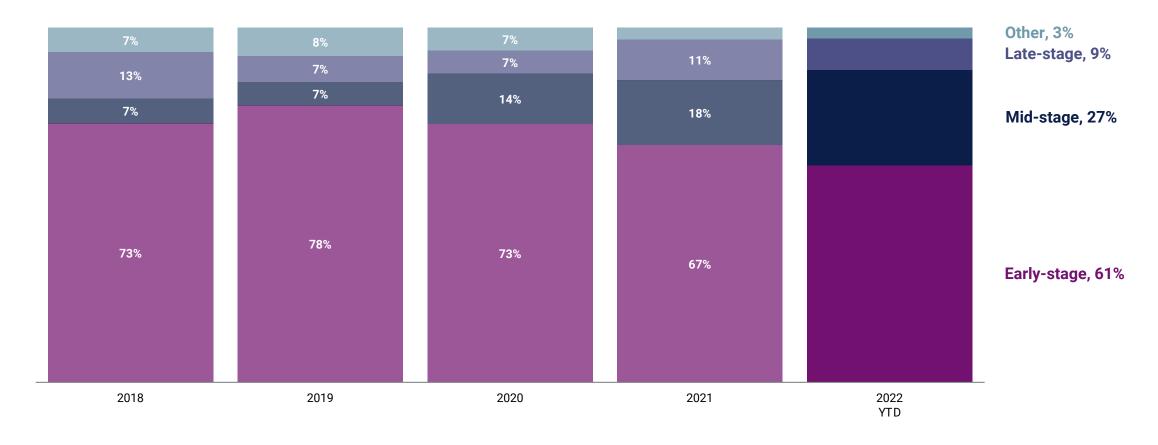


Median deal size exceeds 2021's totals in 2022 YTD





Mid-stage deal share increases 9 percentage points in 2022 YTD



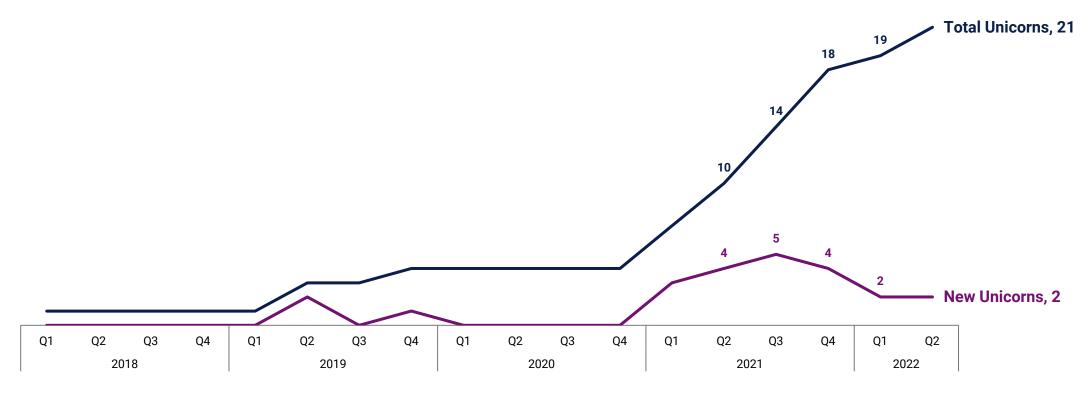


Exchanges & Wallets: Top equity deals in Q2'22

	Company		Round Date	Round Valuation Select Investors	Country	% of Total Funding
1	KuCoin	\$150M	Series A 2022-05-10	\$10.0B Jump Crypto, IDG Capital, Matrix Partners China, Circle Ventures	Seychelles	20.8%
2	CoinDCX	\$135M	Series D 2022-04-19	\$2.2B Pantera Capital, Steadview Capital, B Capital Group, Coinbase Ventures, Polychain Capital	India	18.7%
3	Pintu	\$113M	Series B 2022-06-07	N/A Lightspeed Venture Partners, Intudo Ventures, Pantera Capital, Northstar Group	Indonesia	15.6%
4	0х	\$70M	Series B 2022-04-26	\$1.1B Greylock Partners, Jump Capital, OpenSea, Pantera Capital, Jared Leto	United States	9.7%
5	Coinhouse	\$43M	Series B 2022-06-07	N/A ConsenSys, Corporate Finance Partners, Expon Capital, RAISE Ventures, True Global Ventures	France	5.9%
6	Argent	\$40M	Series B 2022-04-28	N/A Fabric Ventures, Metaplanet, Index Ventures, Creandum, Paradigm	United Kingdom	5.5%
7	Coins.ph	\$30M	Series C 2022-05-19	N/A Ribbit Capital	Philippines	4.2%
8	Streami	\$24M	Series B 2022-05-20	N/A Digital Currency Group, KB Investment, Strong Ventures, Z Venture Capital	South Korea	3.3%
9	Mara	\$23M	Seed VC 2022-05-11	N/A Alameda Research, Coinbase Ventures, Day One Ventures, Distributed Global, Huobi Ventures	Kenya	3.2%
10	Fasset	\$22M	Series A 2022-04-15	N/A Fatima Gobi Ventures, Liberty City Ventures, MyAsiaVC, Soma Capital	United Kingdom	3.0%

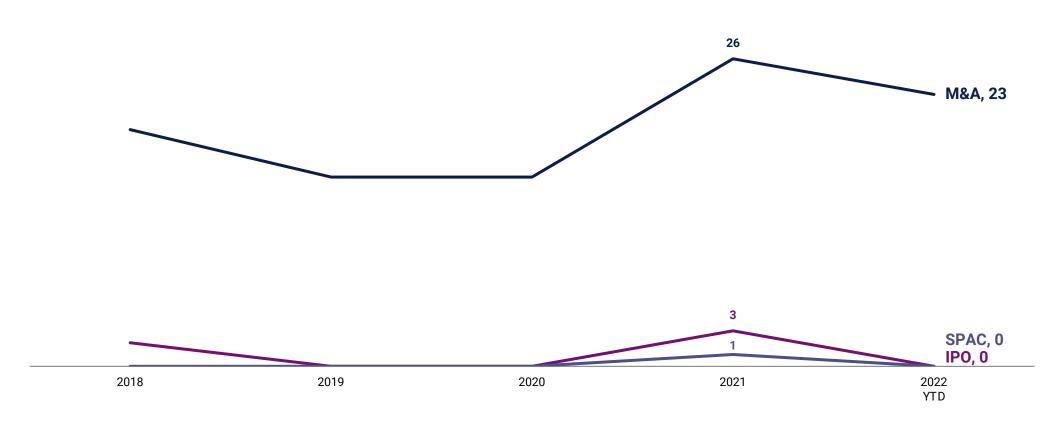


Unicorn herd count inches up to reach 21 in Q2'22



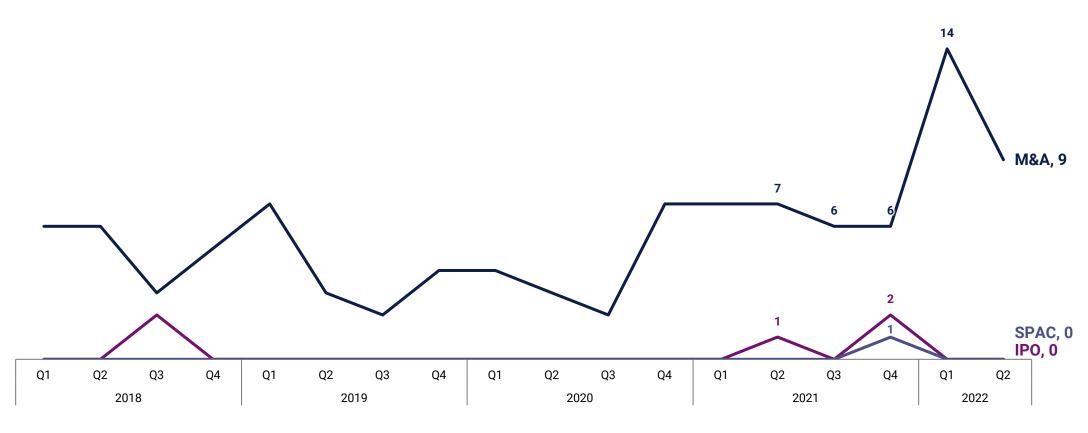


M&A exits near 2021's total in 2022 YTD





M&A exits fall 36% QoQ, IPOs and SPACs flatten at 0



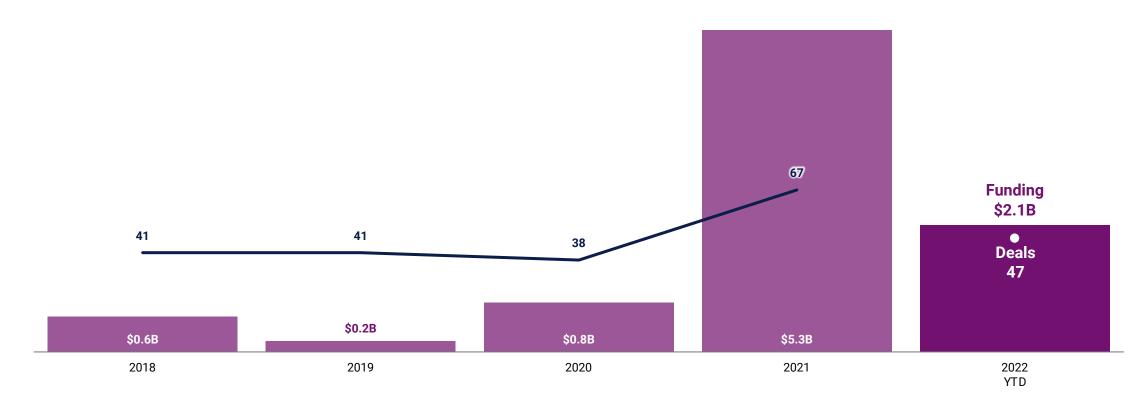




Institutional Crypto & Custody

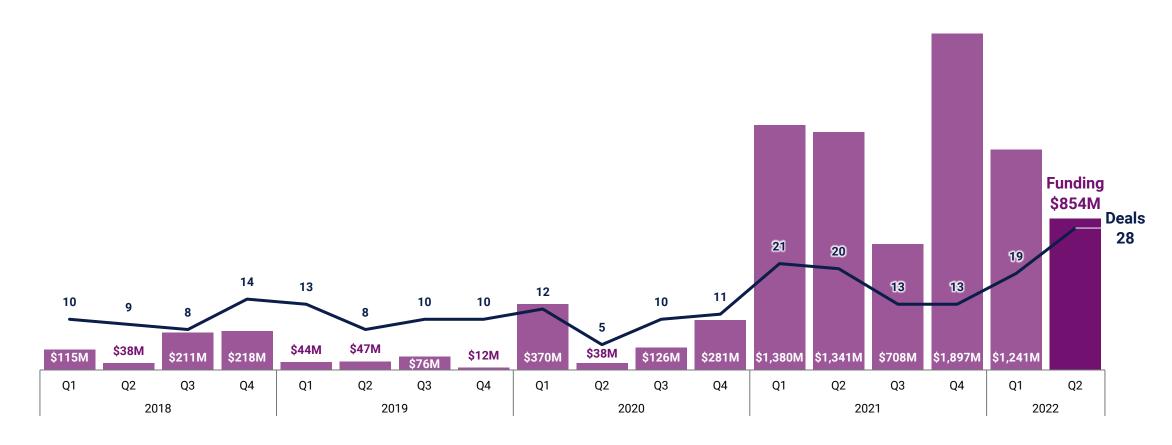


At 70% of 2021's total, deals are on pace for a record year



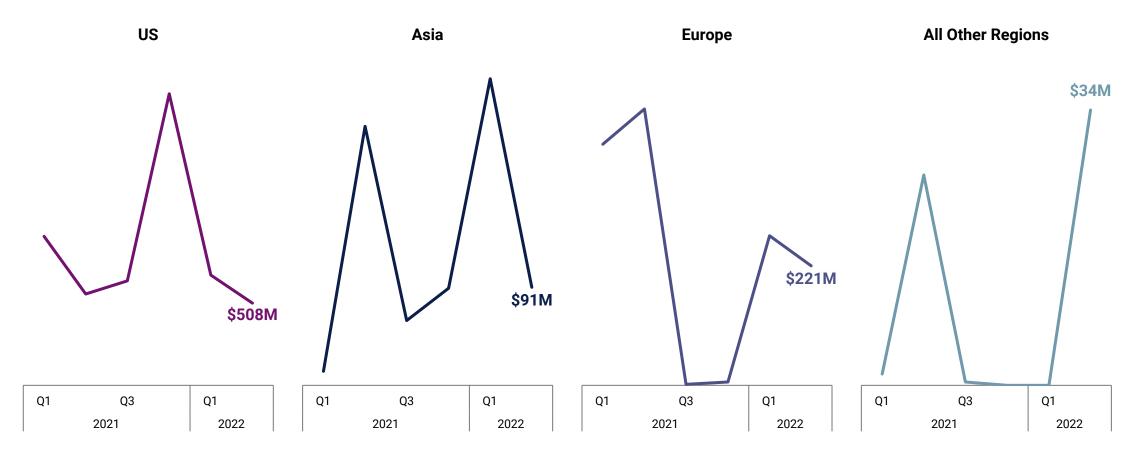


Funding is down 31% QoQ, but deals set a new record



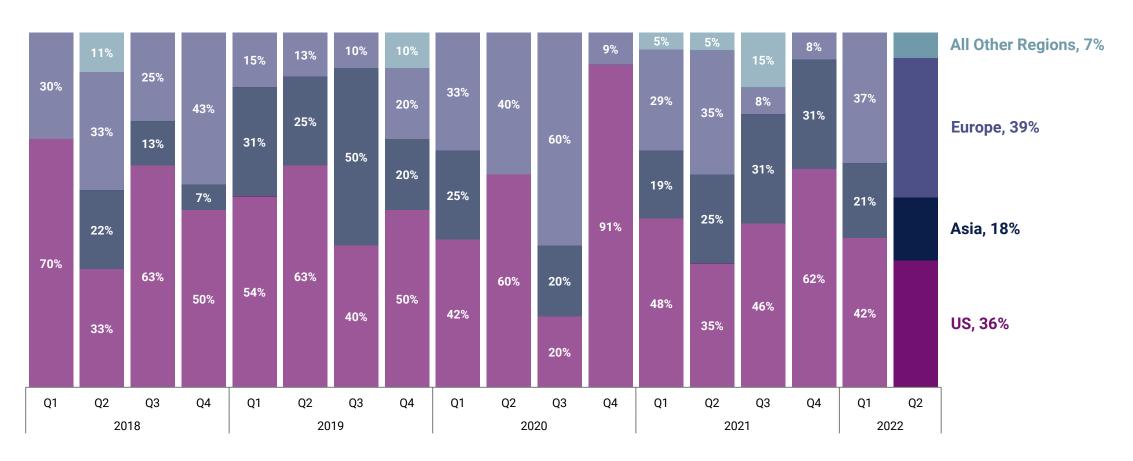


Funding down in the US, Asia, and Europe, but all other regions see growth



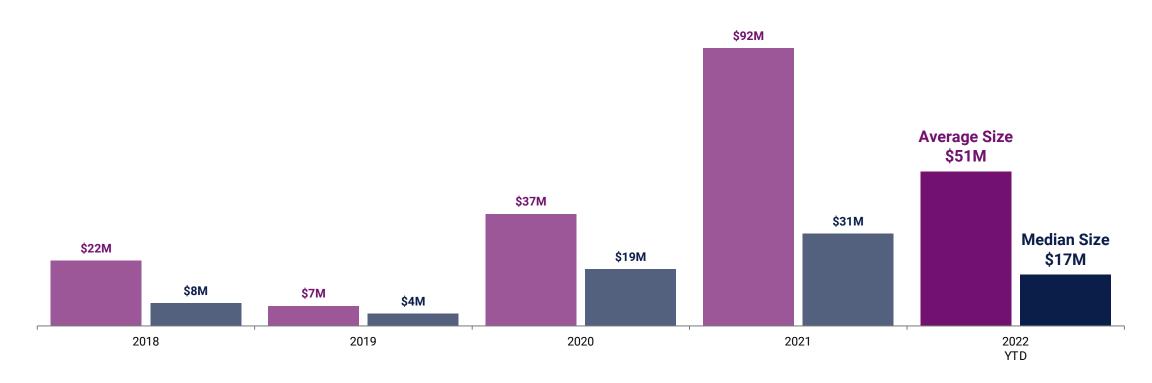


Europe overtakes the US to lead global deal share in Q2'22



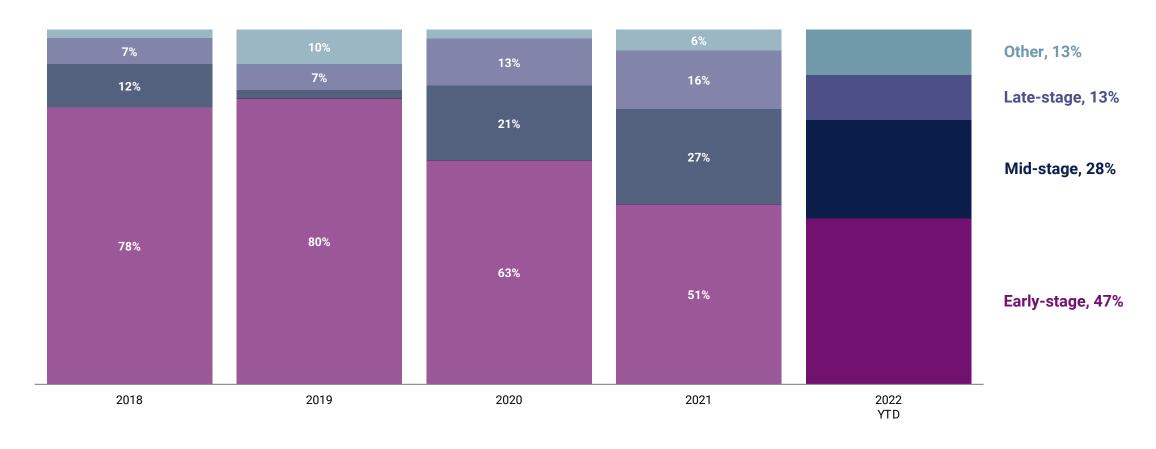


Average and median deal sizes are both over half of 2021's totals





Early-stage deal share continues its downward trend in 2022 YTD



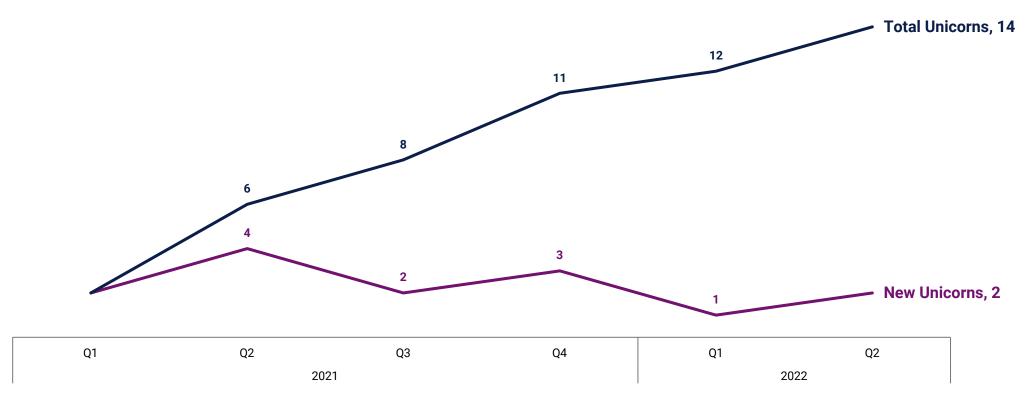


Institutional Crypto & Custody: Top equity deals in Q2'22

	Company	Round Amount	Round Date	Round Valuation	Select Investors	Country	% of Total Funding
1	FalconX	\$150M	Series D 2022-06-22	\$8.0B	B Capital Group, GIC, Tiger Global Management, Adams Street Partners, Thoma Bravo	United States	17.6%
2	Talos	\$105M	Series B 2022-05-10	\$1.3B	General Atlantic, Andreessen Horowitz, Castle Island Ventures, Fidelity Investments, PayPal Ventures	United States	12.3%
3	Prime Trust	\$100M	Series B 2022-06-22	N/A	Commerce Ventures, Kraken Ventures, Mercato Partners, Seven Peaks Ventures, University Growth Fund	United States	11.7%
4	Babel Finance	\$80M	Series B 2022-05-25	\$2.0B	10T Fund, BAI Capital, Dragonfly Capital, Jeneration Capital, Circle Ventures	Hong Kong	9.4%
5	Elwood Technologies	\$70M	Series A 2022-05-16	\$500M	Dawn Capital, Goldman Sachs, BlockFi Ventures, Chimera Investments, CommerzVentures	United Kingdom	8.2%
6	Kaiko	\$53M	Series B 2022-06-28	N/A	Eight Roads Ventures, Alven Capital, Anthemis, Point Nine Capital, Underscore.VC	France	6.2%
6	Polysign	\$53M	Series C 2022-04-13	N/A	Cowen, Brevan Howard, GSR Ventures, Soros Fund Management	United States	6.2%
8	Coinhouse	\$43M	Series B 2022-06-07	N/A	ConsenSys, Corporate Finance Partners, Expon Capital, RAISE Ventures, True Global Ventures	France	5.0%
9	Amberdata	\$30M	Series B 2022-05-04	\$330M	Knollwood Investment Advisory, Aspenwood Ventures, Citigroup, Franklin Templeton, Rovida Kruptos Assets	United States	3.5%
10	MeetAmi Innovations	\$29M	Seed 2022-04-07	N/A	Private International Consulting	Canada	3.4%

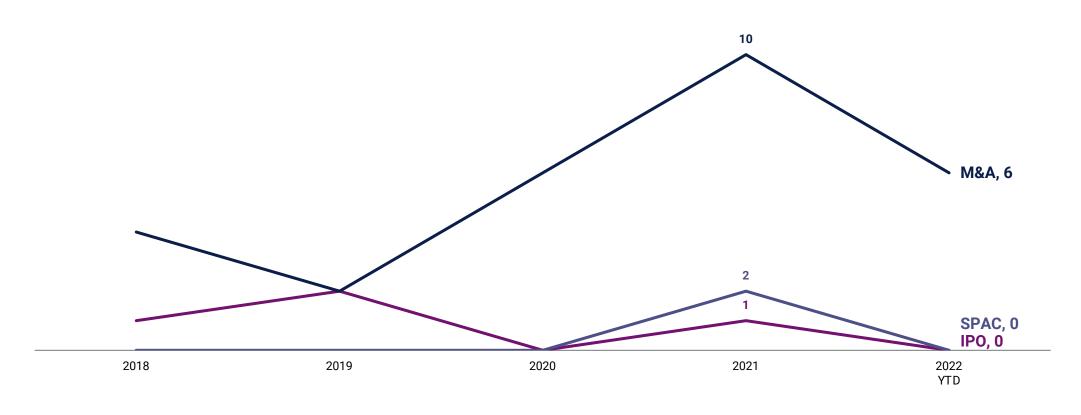


2 unicorn births in Q2'22 bring the total herd to 14



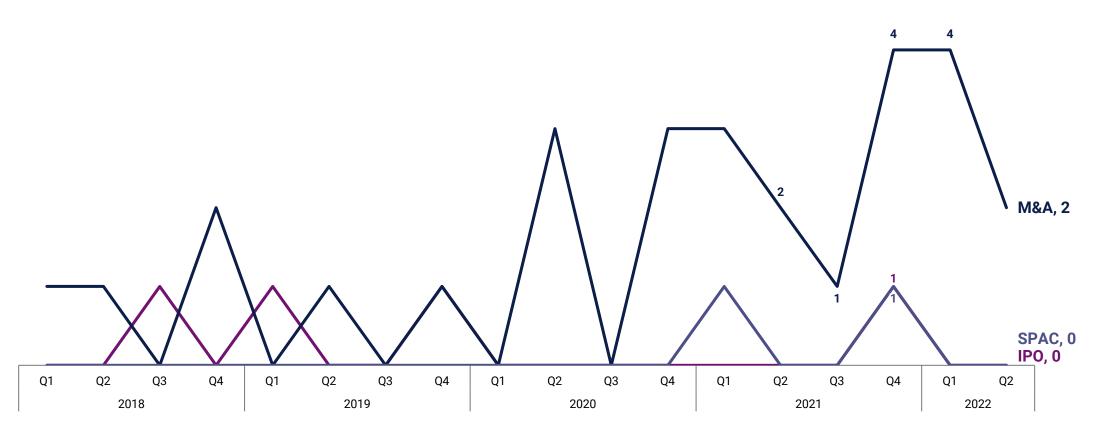


M&A exits are on pace for a record year, no IPOs or SPACs in 2022 so far





M&A exits fall by half in Q2'22





- • •
- • •
- • •
- • •
- Global | Q2 2022

Geographic Trends

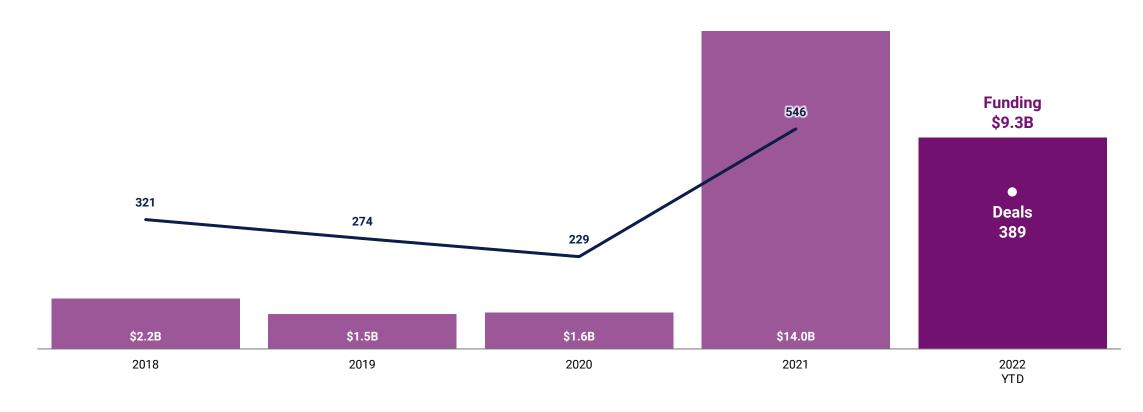




- • •
- • •
 - Geographic Trends | Q2 2022
- * US Trends

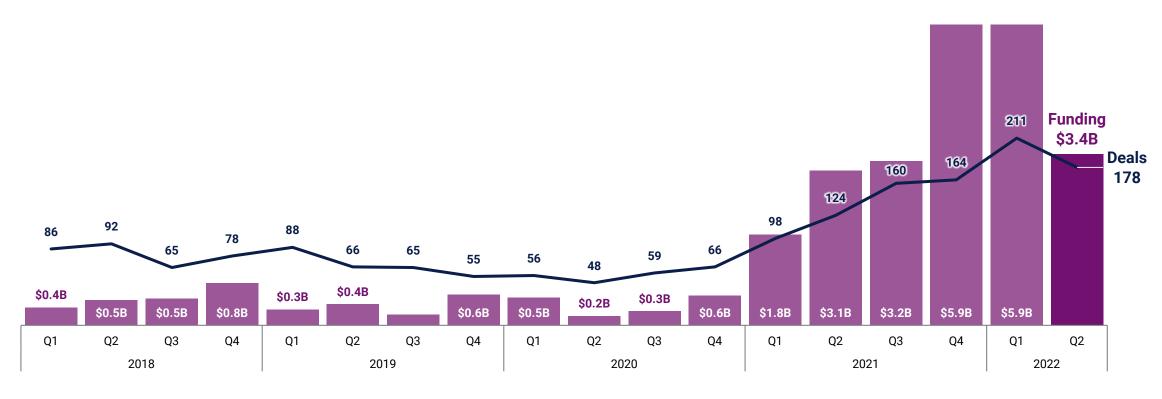


US blockchain funding and deals are on pace to surpass 2021's totals



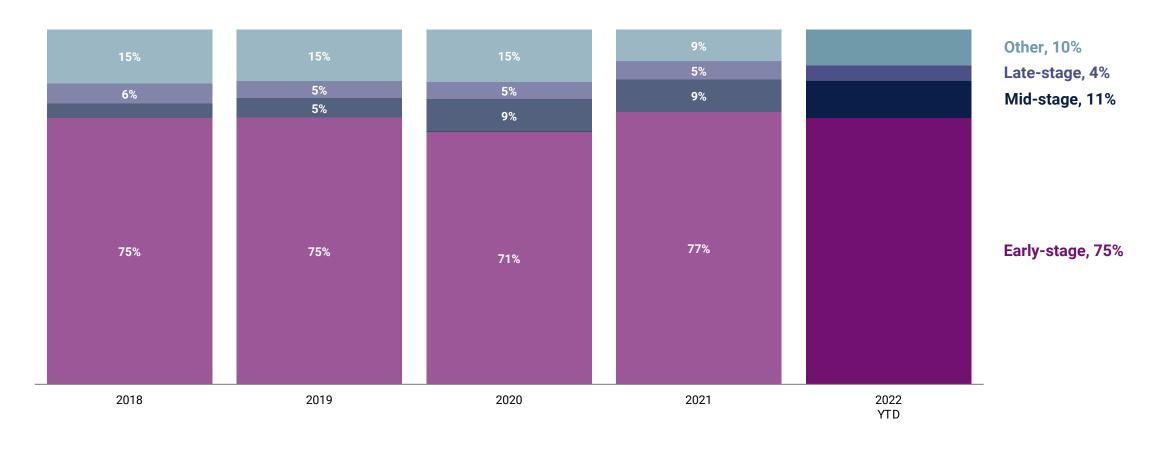


US funding falls 42%, deals decrease 16% QoQ





Early-stage deal share continues to lead in 2022 YTD



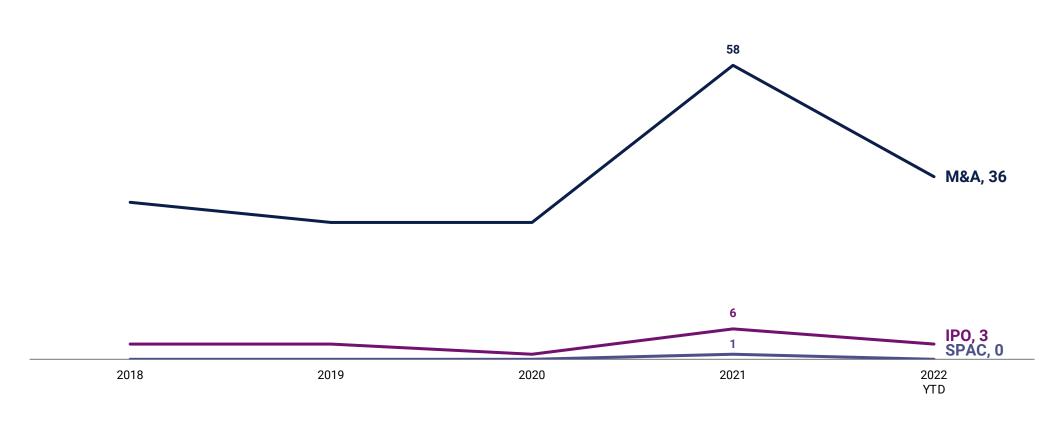


US: Top equity deals in Q2'22

	Company	Round Amount	Round Date	Round Valuation Select Investors	Country	% of Total Funding
1	Circle	\$400M	Venture Capital 2022-04-12	N/A Fidelity Investments, Marshall Wace Asset Management, BlackRock, Fin Capital	United States	11.9%
2	Lightspark	\$175M	Series A 2022-05-12	N/A Andreessen Horowitz, Paradigm, Coatue Management, Felix Capital, Matrix Partners	United States	5.2%
3	Chainalysis	\$170M	Series F 2022-05-11	\$8.6B GIC	United States	5.0%
4	Genies	\$150M	Series C 2022-04-12	\$1.0B Silver Lake, New Enterprise Associates, Bond, Tamarack Global	United States	4.4%
4	FalconX	\$150M	Series D 2022-06-22	\$8.0B B Capital Group, GIC, Tiger Global Management, Adams Street Partners, Thoma Bravo	United States	4.4%
6	Magic Eden	\$130M	Series B 2022-06-21	\$1.6B Electric Capital, Greylock Partners, Lightspeed Venture Partners, Sequoia Capital, Paradigm	United States	3.9%
7	Talos	\$105M	Series B 2022-05-10	\$1.3B General Atlantic, Andreessen Horowitz, Castle Island Ventures, Fidelity Investments, PayPal Ventures	United States	3.1%
8	Prime Trust	\$100M	Series B 2022-06-22	N/A Commerce Ventures, Kraken Ventures, Mercato Partners, Seven Peaks Ventures, University Growth Fund	United States	3.0%
9	0x	\$70M	Series B 2022-04-26	\$1.1B Greylock Partners, Jump Capital, OpenSea, Pantera Capital, Jared Leto	United States	2.1%
9	Lightning Labs	\$70M	Series B 2022-04-05	\$551M Baillie Gifford & Co., Valor Equity Partners, Vlad Tenev, Brevan Howard, Goldcrest Capital	United States	2.1%
9	bloXroute Labs	\$70M	Series B 2022-04-12	\$382M SoftBank Group	United States	2.1%



At 62% of 2021's total, M&A exits are on pace for a record year





US M&A exits fall 36% from last quarter's record high






US: Top investors by company count in Q2'22

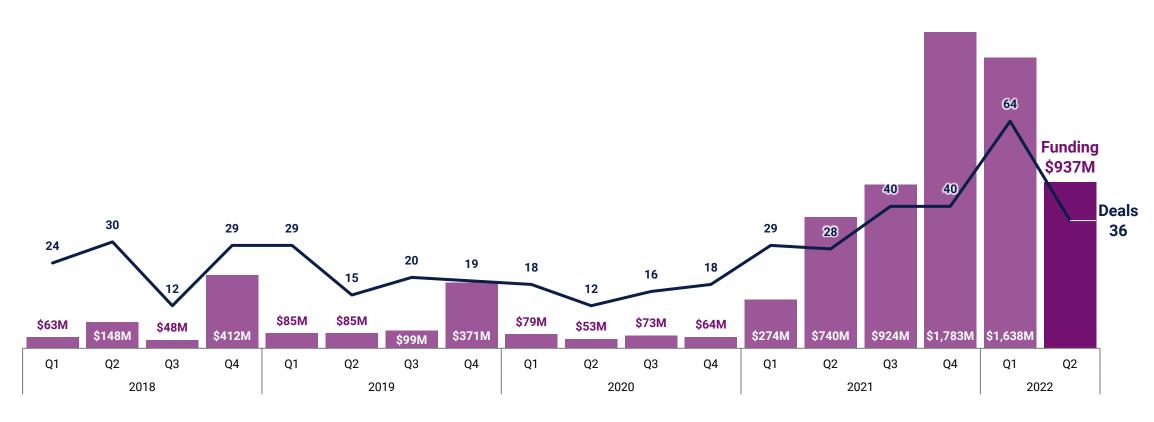
Investor	Company Count	Investor Group	Country
1 Andreessen Horowitz	22	vc	United States
2 Coinbase Ventures	17	cvc	United States
3 Pantera Capital	13	vc	United States
4 Dragonfly Capital	10	vc	United States
4 Jump Crypto	10	Corp	United States
4 Shima Capital	10	vc	United States
4 Tiger Global Management	10	Asset/Investment Management	United States
8 Hypersphere Ventures	9	vc	United States
9 Paradigm	8	vc	United States
9 Soma Capital	8	vc	United States



- • •
- • •
- • •
- US | Q2 2022
- Silicon Valley

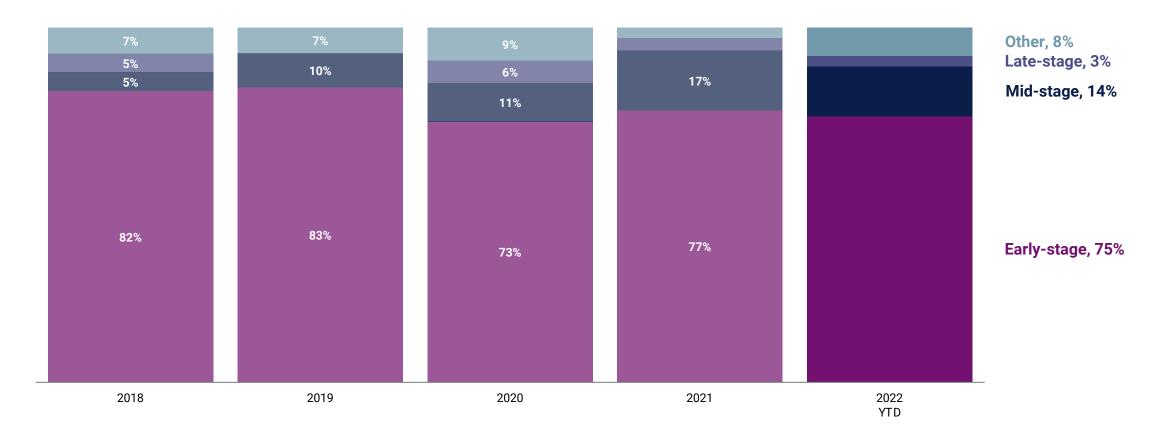


Silicon Valley becomes the #1 US location for funding despite a QoQ fall





Early-stage deal share ticks down 2 percentage points in 2022 YTD





Silicon Valley: Top equity deals in Q2'22

	Company	Round Amount	Round Date	Round Valuation Select Investors	% of Total Funding
1	FalconX	\$150M	Series D 2022-06-22	\$8.0B B Capital Group, GIC, Tiger Global Management, Adams Street Partners, Thoma Bravo	16.0%
2	Magic Eden	\$130M	Series B 2022-06-21	\$1.6B Electric Capital, Greylock Partners, Lightspeed Venture Partners, Sequoia Capital, Paradigm	13.9%
3	Lightning Labs	\$70M	Series B 2022-04-05	\$551M Baillie Gifford & Co., Valor Equity Partners, Vlad Tenev, Brevan Howard, Goldcrest Capital	7.5%
3	0x	\$70M	Series B 2022-04-26	\$1.1B Greylock Partners, Jump Capital, OpenSea, Pantera Capital, Jared Leto	7.5%
5	InfStones	\$66M	Series C 2022-06-01	N/A GGV Capital, SoftBank Group, A&T Capital, INCE Capital, SNZ Holding	7.0%

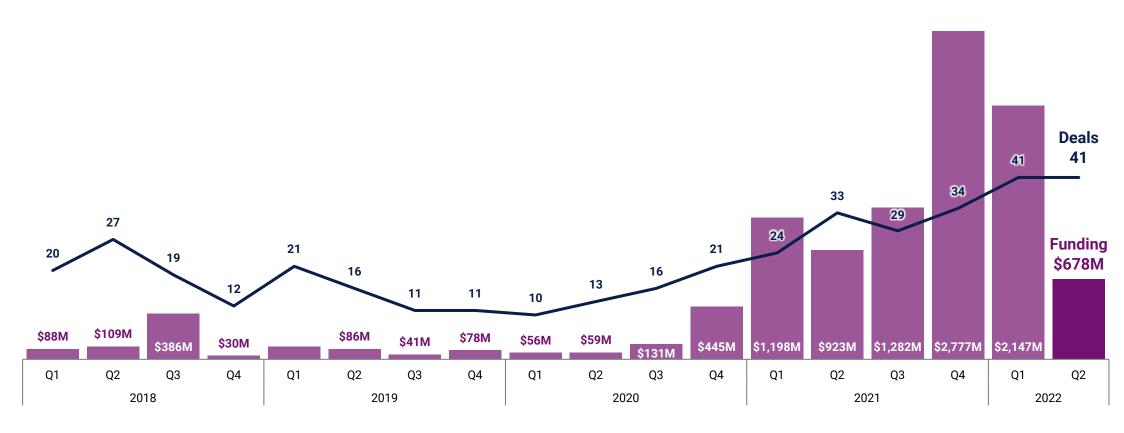


- • •
- • •
- • •
- • •
- US | Q2 2022
- New York



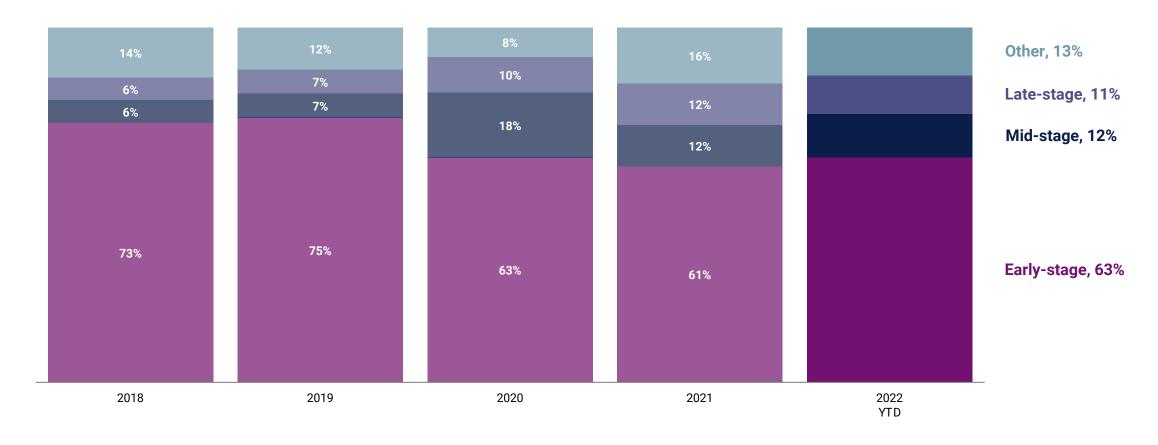


Funding falls 69%, deals retain their quarterly record





Early-stage deal share inches up 2 percentage points in 2022 YTD






New York: Top equity deals in Q2'22

	Company	Round Amount	Round Date	Round Valuation Select Investors	% of Total Funding
1	Chainalysis	\$170M	Series F 2022-05-11	\$8.6B GIC	25.1%
2	Talos	\$105M	Series B 2022-05-10	\$1.3B General Atlantic, Andreessen Horowitz, Castle Island Ventures, Fidelity Investments, PayPal Ventures	15.5%
3	CertiK	\$60M	Series B 2022-04-22	N/A SoftBank Group, Tiger Global Management	8.9%
4	Solidus Labs	\$45M	Series B 2022-05-12	N/A Liberty City Ventures, Avon Ventures, Evolution Equity Partners, Declaration Partners, Hanaco Ventures	6.6%
5	BlockApps	\$41M	Series A 2022-04-19	N/A Liberty City Ventures, Bloccelerate, ConsenSys Mesh, Fitz Gate Ventures, Arab Angel Fund	6.1%

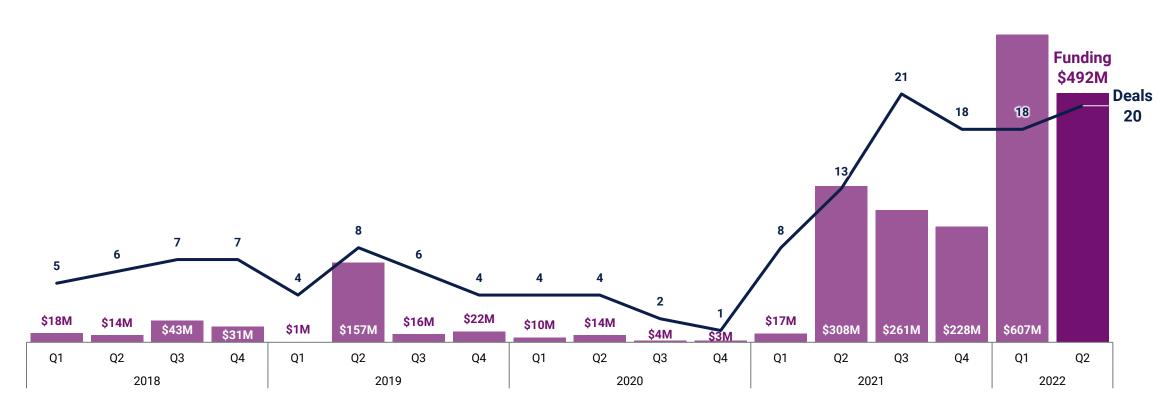


- US | Q2 2022
- Los Angeles



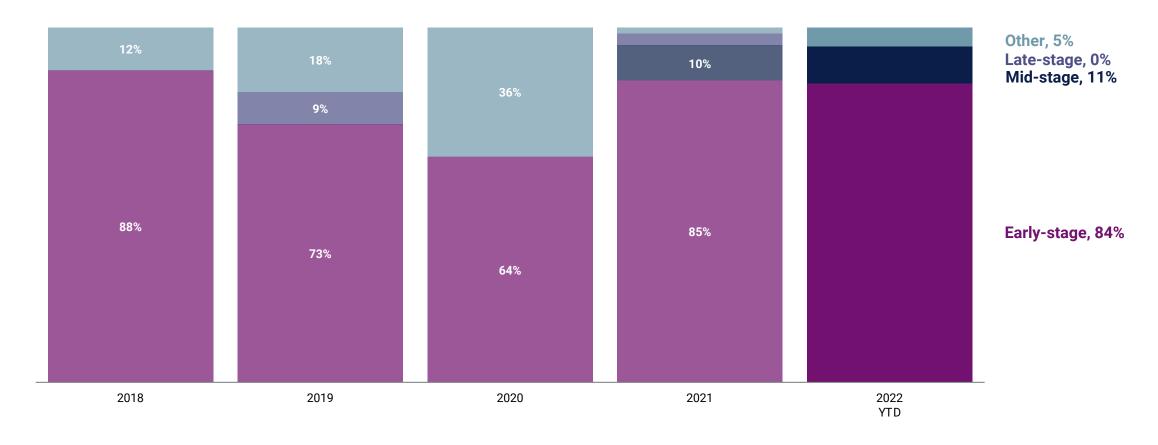


Funding decreases 19%, deals tick up QoQ





Early-stage deal share continues to dominate in 2022 YTD





Los Angeles: Top equity deals in Q2'22

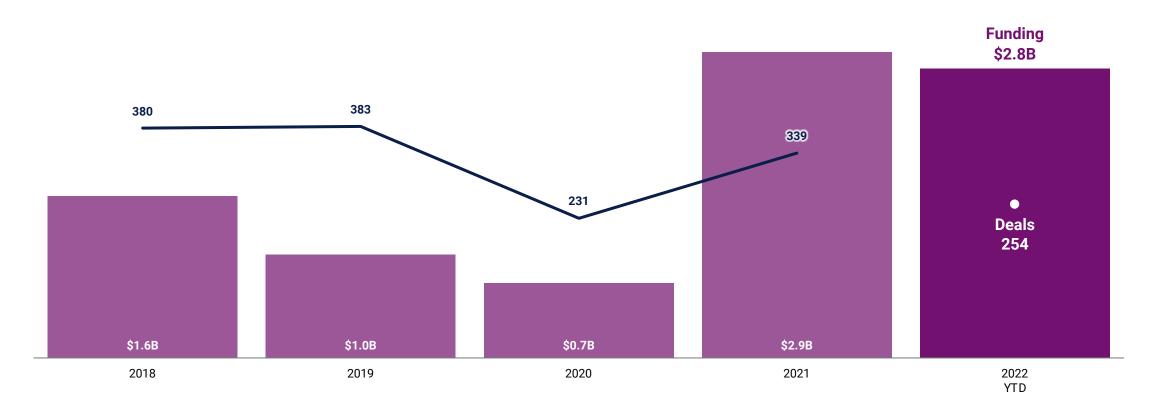
	Company	Round Amount	Round Date	Round Valuation Select Investors	% of Total Funding
1	Lightspark	\$175M	Series A 2022-05-12	N/A Andreessen Horowitz, Paradigm, Coatue Management, Felix Capital, Matrix Partners	35.6%
2	Genies	\$150M	Series C 2022-04-12	\$1.0B Silver Lake, New Enterprise Associates, Bond, Tamarack Global	30.5%
3	Jadu AR	\$36M	Series A 2022-05-17	\$184M Bain Capital Crypto, The Venture Reality Fund, Com2uS, LG Technology Ventures, Permit Ventures	7.3%
4	Calaxy	\$26M	Series A 2022-06-07	N/A Animoca Brands, HBAR Foundation, Polygon	5.3%
5	ТірТор	\$23M	Series A 2022-05-12	N/A Andreessen Horowitz, Andy McLoughlin, Cyan Banister, Dan Romero, Gokul Rajaram	4.7%



- • •
 - Geographic Trends | Q2 2022
- **Asia Trends**

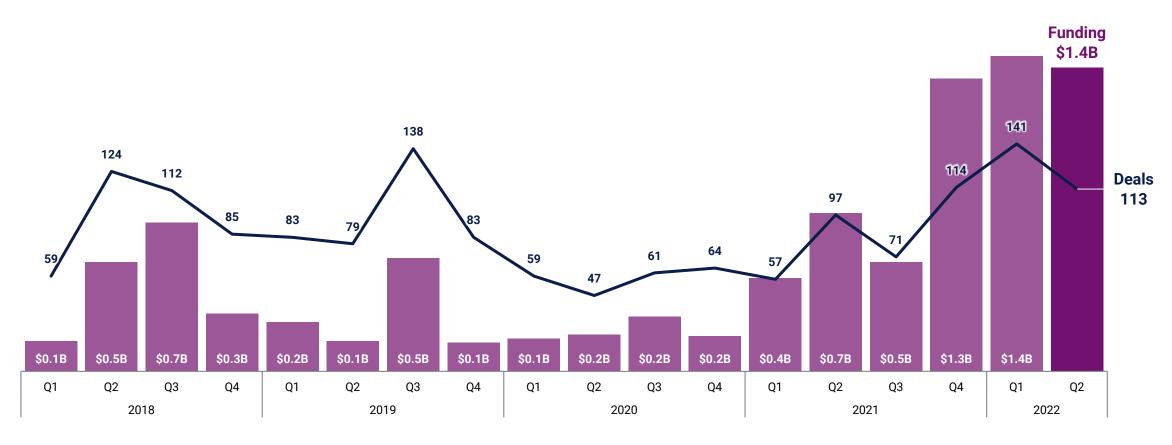


Funding in 2022 so far almost matches 2021's year-end total



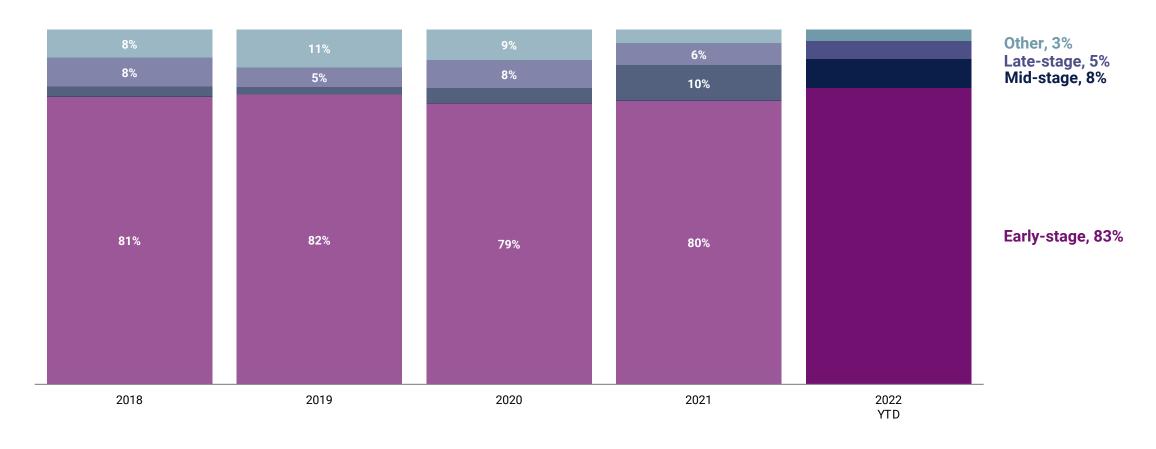


Funding flattens, deals fall 20% QoQ





Early-stage deals continues to dominate in 2022 YTD





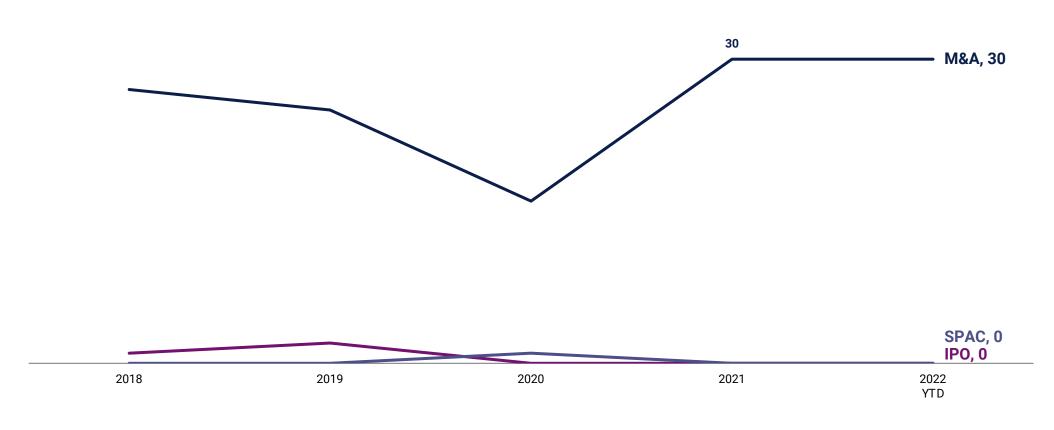
State of Blockchain | Geographic Trends | Asia Trends

Asia: Top equity deals in Q2'22

	Company	Round Amount	Round Date			% of Total Funding
1	Sky Mavis	\$150M	Series C 2022-04-06	N/A Binance, Andreessen Horowitz, Animoca Brands, Paradigm, Dialectic	Vietnam	11.0%
2	CoinDCX	\$135M	Series D 2022-04-19	\$2.2B Pantera Capital, Steadview Capital, B Capital Group, Coinbase Ventures, Polychain Capital	India	9.9%
3	Rario	\$120M	Series A 2022-04-21	N/A Dream Capital, Alpha Wave Global, Animoca Brands, Kingsway Capital Partners, Presight Capital	Singapore	8.8%
4	Pintu	\$113M	Series B 2022-06-07	N/A Lightspeed Venture Partners, Intudo Ventures, Pantera Capital, Northstar Group	Indonesia	8.3%
5	StarkWare	\$100M	Series D 2022-05-24	\$8.0B Coatue Management, Greenoaks Capital Management, Tiger Global Management	Israel	7.3%
6	Babel Finance	\$80M	Series B 2022-05-25	\$2.0B 10T Fund, BAI Capital, Dragonfly Capital, Jeneration Capital, Circle Ventures	Hong Kong	5.8%
7	Ekta	\$60M	Private Equity 2022-06-17	N/A Global Emerging Markets	Indonesia	4.4%
8	ADDX	\$58M	Series A 2022-05-24	N/A Hamilton Lane Advisors, Krungsri Finnovate, Stock Exchange of Thailand, UOB	Singapore	4.2%
9	ByteTrade		Seed VC 2022-06-02	N/A SIG Asia Investments	Singapore	2.9%
10	Iskra	\$34M	Seed VC 2022-04-07	N/A Krust, Fast Ventures, Kakao Ventures, Liberty Investment, METABORA	Singapore	2.5%

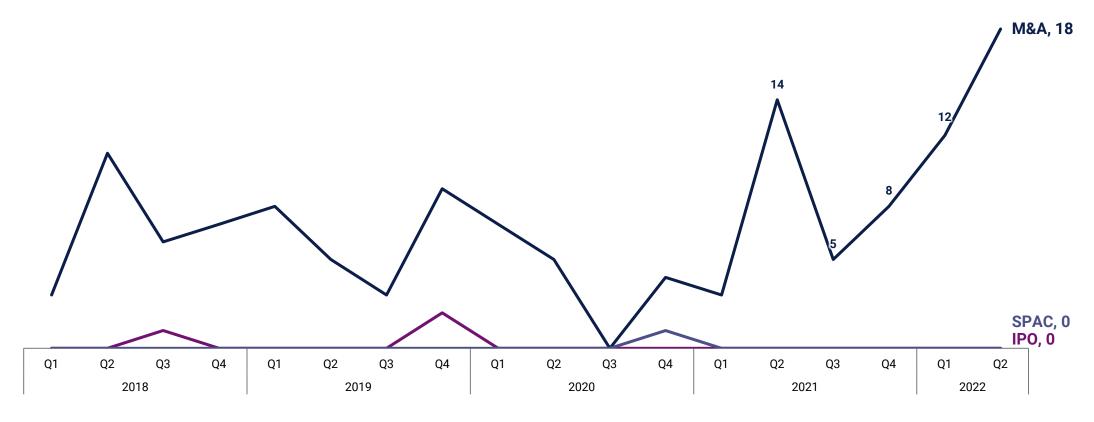


M&A exits already match 2021's total





M&A exits reach an all-time high in Q2'22, SPACs and IPOs remain at 0



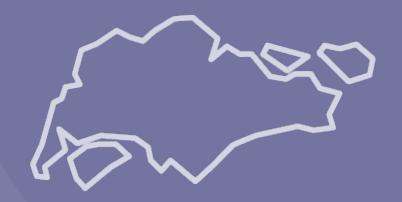


Asia: Top investors by company count in Q2'22

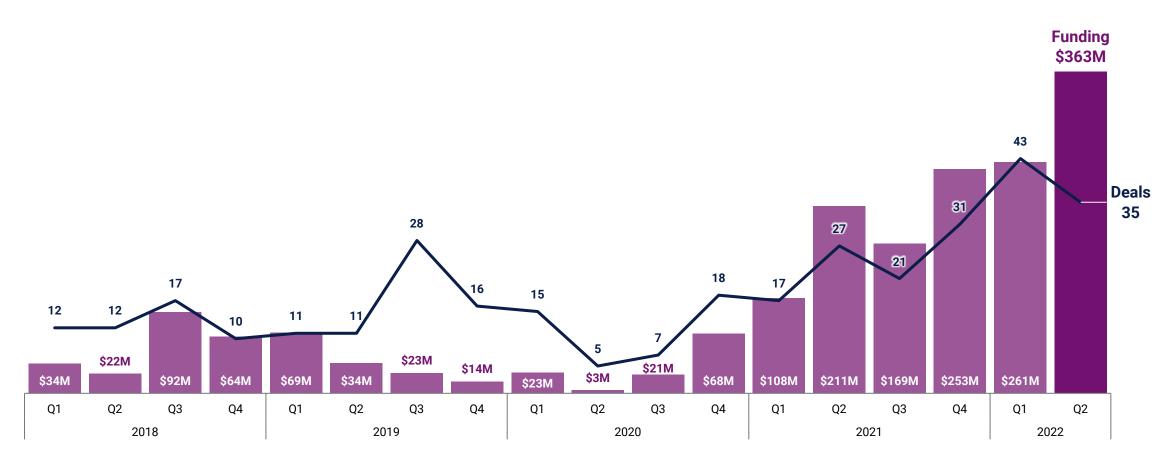
Inve	estor	Company Count	Investor Group	Country
1 Ar	nimoca Brands	23	Corp	Hong Kong
2 Sa	andeep Nailwal	10	Angel	India
3 IO	SG	7	vc	Hong Kong
3 S p	partan Group	7	Asset/Investment Management	Singapore
3 W	eMade Entertainment	7	Corp	South Korea
6 In 1	finity Ventures Crypto	6	vc	Japan
6 Pc	olygon	6	Corp	India
8 C y	ypher Capital	5	vc	United Arab Emirates



- • •
- • •
- • •
- Asia | Q2 2022
- Singapore

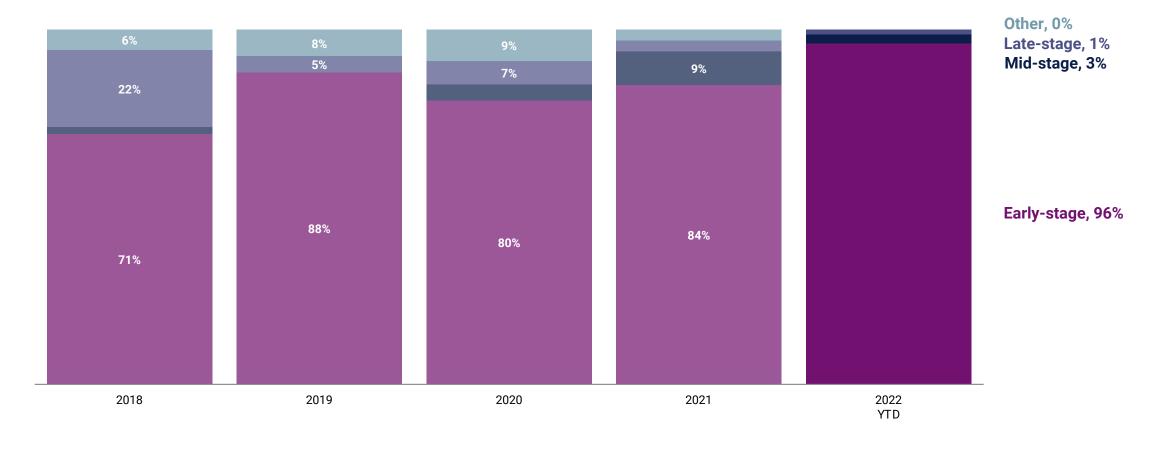


Singapore leads funding in Asia with a record quarter





Early-stage deal share jumps 12 percentage points in 2022 YTD





Singapore: Top equity deals in Q2'22

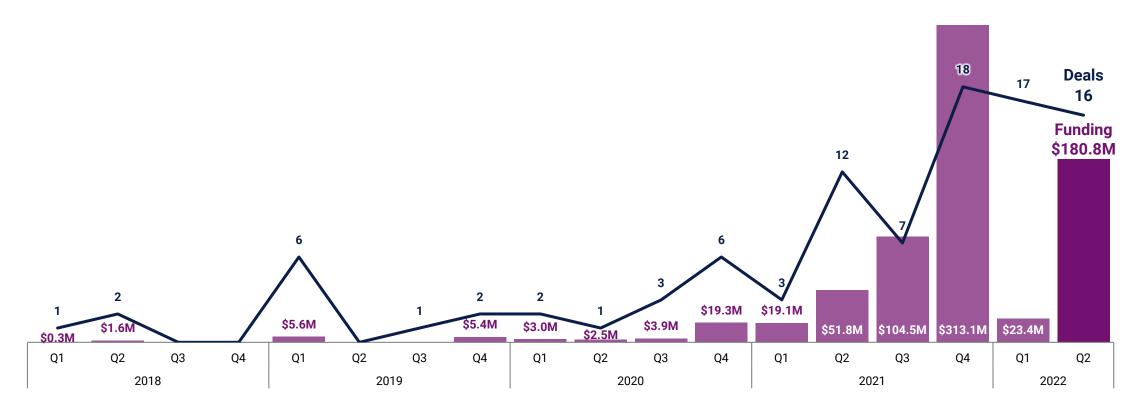
	Company	Round Amount	Round Date	Round Valuation Select Investors	% of Total Funding
1	Rario	\$120M	Series A 2022-04-21	N/A Dream Capital, Alpha Wave Global, Animoca Brands, Kingsway Capital Partners, Presight Capital	33.1%
2	ADDX	\$58M	Series A 2022-05-24	N/A Hamilton Lane Advisors, Krungsri Finnovate, Stock Exchange of Thailand, UOB	16.0%
3	ByteTrade	\$40M	Seed VC 2022-06-02	N/A SIG Asia Investments	11.0%
4	Iskra	\$34M	Seed VC 2022-04-07	N/A Krust, Fast Ventures, Kakao Ventures, Liberty Investment, METABORA	9.4%
5	NodeReal	\$16M	Series A 2022-05-18	N/A Sky9 Capital	4.4%



- • •
- • •
- • •
- • •
- Asia | Q2 2022
- India

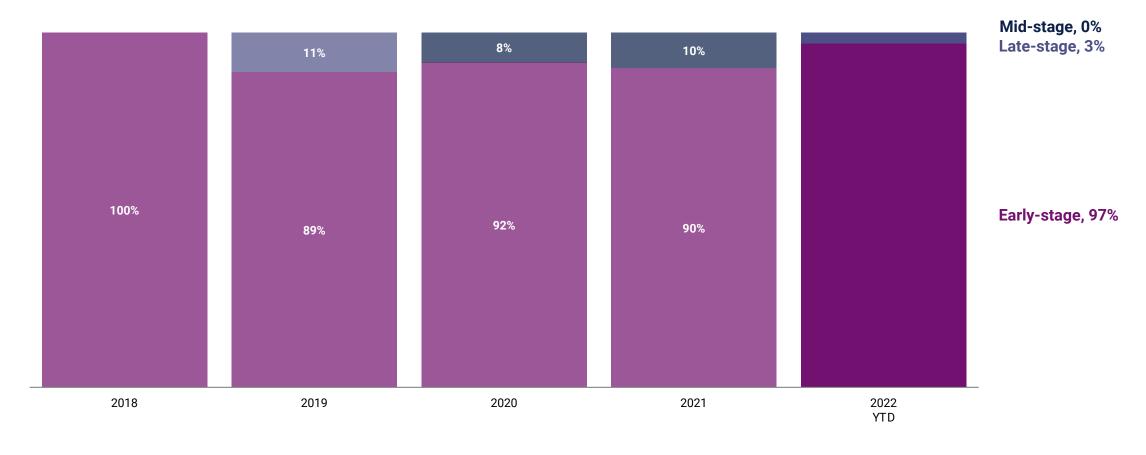


Funding skyrockets, deals tick down QoQ





Early-stage deals continue to dominate in 2022 YTD





India: Top equity deals in Q2'22

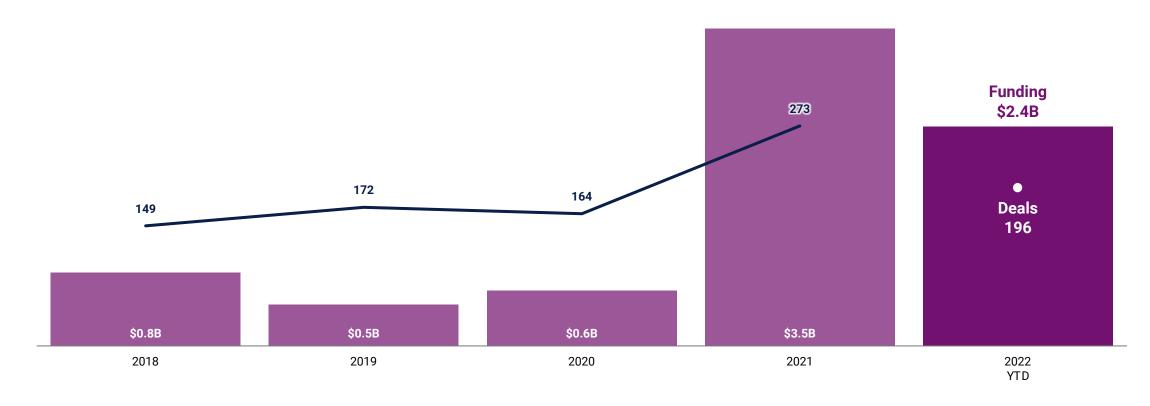
Company	Round Amount	Round Date	Round Valuation Select Investors	% of Total Funding
1 CoinDCX	\$135M	Series D 2022-04-19	\$2.2B Pantera Capital, Steadview Capital, B Capital Group, Coinbase Ventures, Polychain Capital	74.7%
2 Ethereum Push Notification Service	\$10M	Series A 2022-04-14	\$131M Jump Crypto, Harmony, ParaFi Capital, Sino Global Capital, Tiger Global Management	5.6%
3 Nakad	\$7M	Seed VC 2022-05-24	N/A Accel, Matrix Partners India	3.9%
4 MoHash	\$6M	Seed VC 2022-06-30	N/A Quona Capital, Sequoia Capital India, CoinSwitch Kuber, Coinbase Ventures, Jump Crypto	3.3%
4 FanTiger	\$6M	Seed VC 2022-05-25	N/A Woodstock Fund, GAMA	3.0%



- • •
- • •
- - Geographic Trends | Q2 2022
- **Europe Trends**



Funding and deals are on pace for a record year



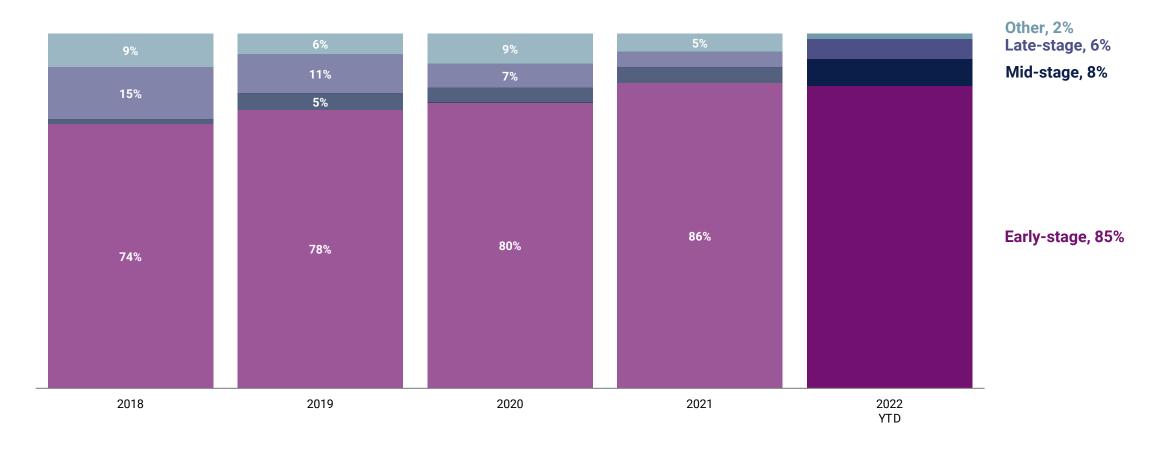


Funding and deals soar to record highs in Q2'22





Early-stage deal share continues to lead in 2022 YTD





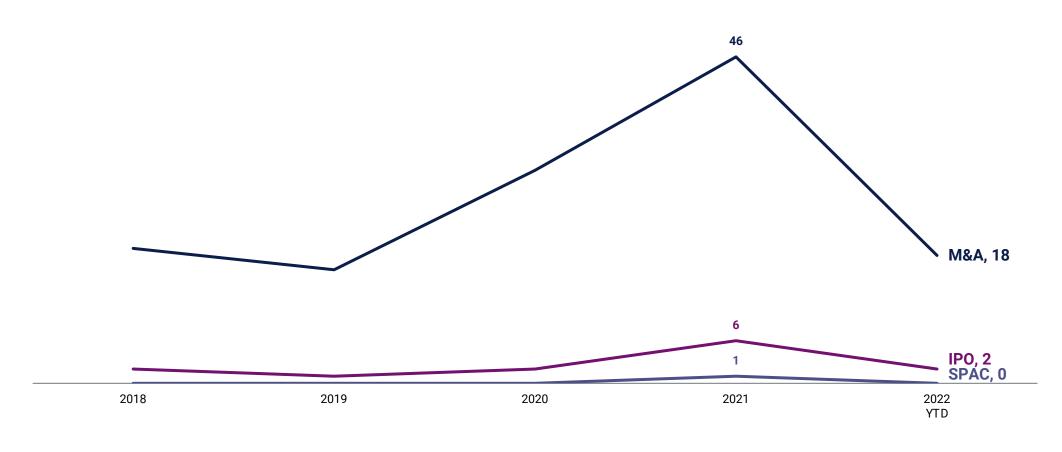
State of Blockchain | Geographic Trends | Europe Trends

Europe: Top equity deals in Q2'22

	Company	Round Amount	Round Date	Round Valuation Select Investors	Country	% of Total Funding
1	NEAR Protocol	\$350M	Series C 2022-04-06	N/A Tiger Global Management, Dragonfly Capital, FTX Ventures, Republic Capital, Hashed	Switzerland	25.4%
2	MSquared	\$150M	Series A 2022-04-07	\$1.0B Andreessen Horowitz, SoftBank Group, CMT Digital, Ethereal Ventures, Mirana Ventures	United Kingdom	10.9%
3	Elwood Technologies	\$70M	Series A 2022-05-16	\$500M Dawn Capital, Goldman Sachs, BlockFi Ventures, Chimera Investments, CommerzVentures	United Kingdom	5.1%
4	Kaiko	\$53M	Series B 2022-06-28	N/A Eight Roads Ventures, Alven Capital, Anthemis, Point Nine Capital, Underscore.VC	France	3.8%
5	Coinhouse	\$43M	Series B 2022-06-07	N/A ConsenSys, Corporate Finance Partners, Expon Capital, RAISE Ventures, True Global Ventures	France	3.1%
6	Upvest	\$42M	Series B 2022-06-16	N/A Bessemer Venture Partners, ABN AMRO Ventures, Earlybird Venture Capital, Maximilian Tayenthal, Notion Capital	Germany	3.0%
7	Moralis Web3 Technology	\$40M	Series A 2022-05-11	\$215M EQT Ventures, Coinbase Ventures, Dispersion Capital, Fabric Ventures	Sweden	2.9%
7	Argent	\$40M	Series B 2022-04-28	N/A Fabric Ventures, Metaplanet, Index Ventures, Creandum, Paradigm	United Kingdom	2.9%
9	Zenith Chain	\$35M	Series A 2022-04-09	N/A GEM Digital	Lithuania	2.5%
10	Euler		Series B 2022-06-07	N/A Haun Ventures, FTX Ventures, Jump Crypto, Uniswap Labs Ventures, Variant Fund	United Kingdom	2.3%

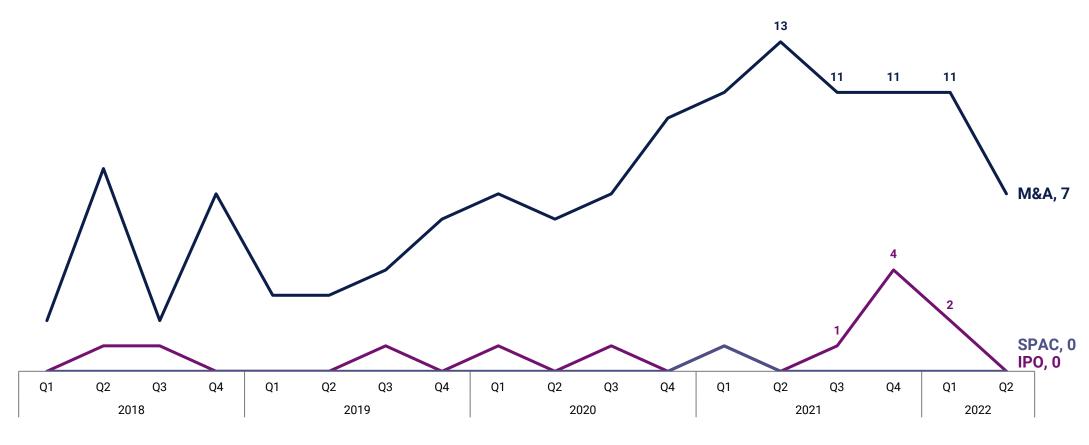


M&A exits are less than half of 2021's total in 2022 YTD





M&A exits and IPOs fall QoQ, no SPACs for the fifth straight quarter





Europe: Top investors by company count in Q2'22

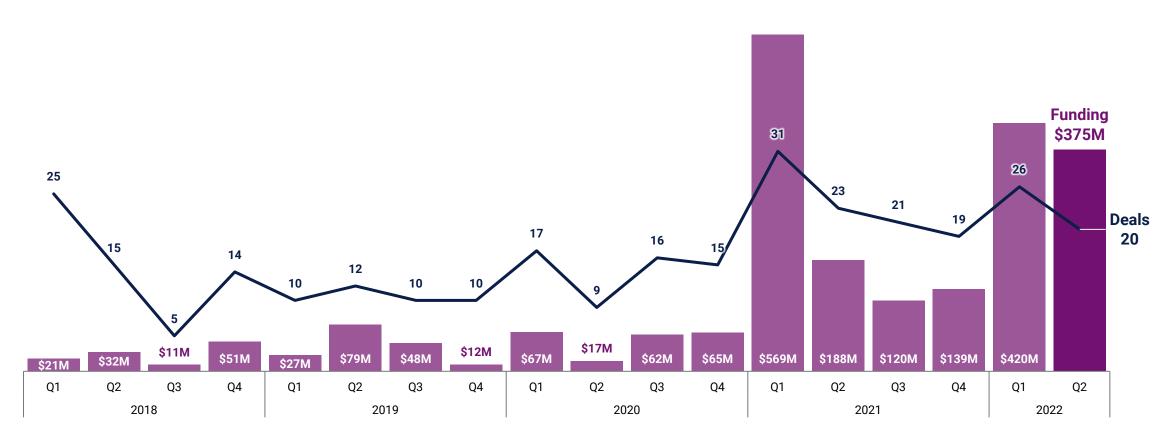
Investor	Company Count	Investor Group	Country
1 Kingsway Capital Partners	5	Asset/Investment Management	United Kingdom
2 A&T Capital	4	VC	Germany
2 BITKRAFT Esports Ventures	4	VC	Germany
2 Brevan Howard	4	Asset/Investment Management	United Kingdom
2 Kima Ventures	4	Angel	France
2 Wintermute Trading	4	Corp	United Kingdom



- • •
- • •
- • •
- Europe | Q2 2022
- United Kingdom

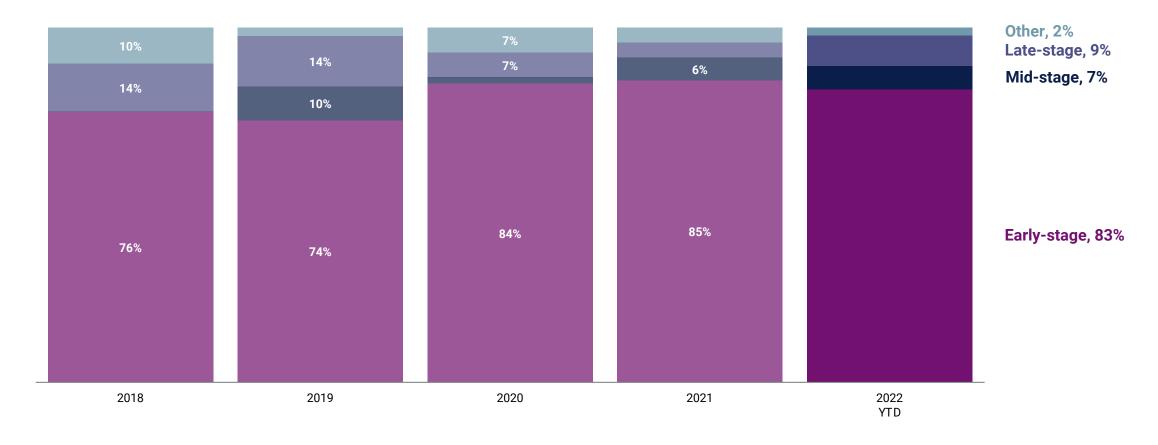


Funding down 11%, deals down 23% QoQ





Early-stage deal share continues to dominate in 2022 YTD





United Kingdom: Top equity deals in Q2'22

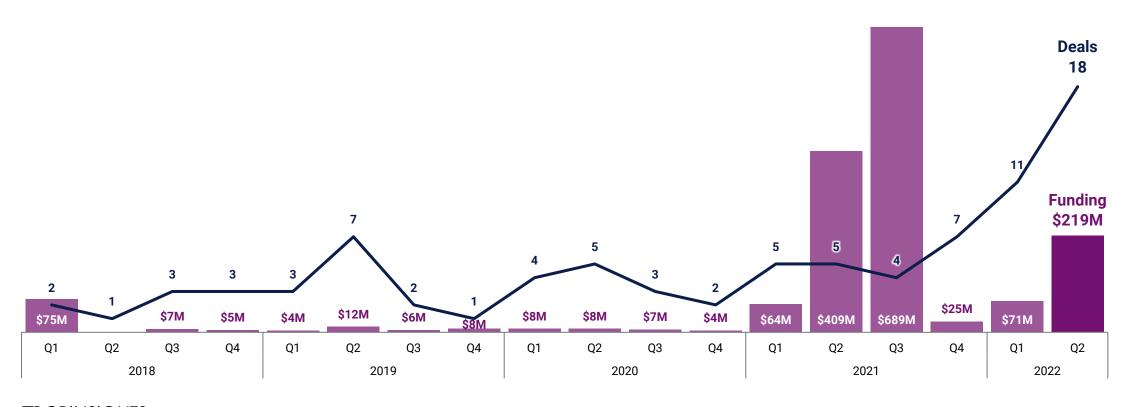
Company	Round Amount	Round Round Valuation Select Investors Date		% of Total Funding
1 MSquared	\$150M	Series A 2022-04-07	\$1.0B Andreessen Horowitz, SoftBank Group, CMT Digital, Ethereal Ventures, Mirana Ventures	40.0%
2 Elwood Technologies	\$70M	Series A 2022-05-16	\$500M Dawn Capital, Goldman Sachs, BlockFi Ventures, Chimera Investments, CommerzVentures	18.7%
3 Argent	\$40M	Series B 2022-04-28	N/A Fabric Ventures, Metaplanet, Index Ventures, Creandum, Paradigm	10.7%
4 Euler	\$32M	Series B 2022-06-07	N/A Haun Ventures, FTX Ventures, Jump Crypto, Uniswap Labs Ventures, Variant Fund	8.5%
5 Circulor	\$25M	Series B 2022-06-28	N/A Westly Group, Volvo Cars Tech Fund, BHP Billiton, Jaguar Land Rover	6.7%



- • •
- • •
- Europe | Q2 2022
- France

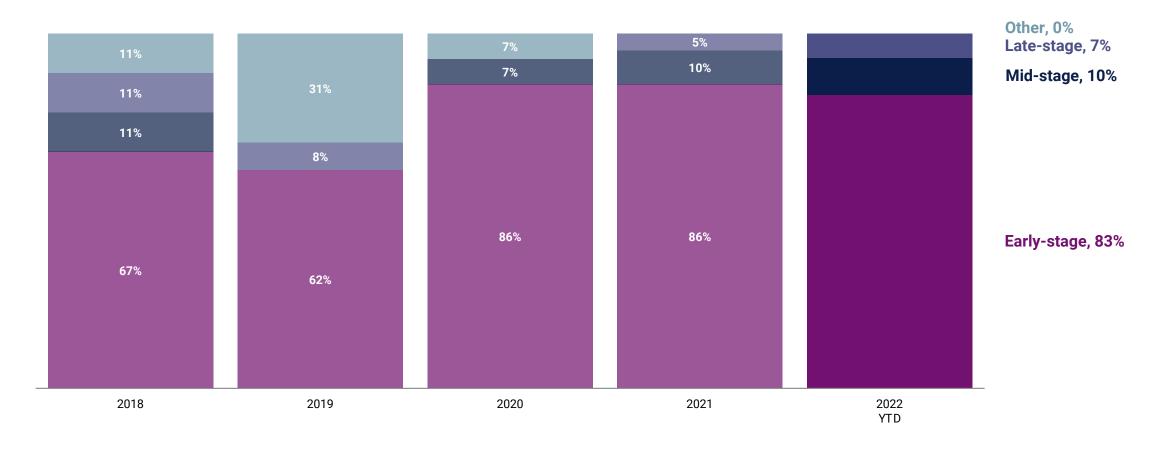


Funding more than triples QoQ, deals hit an all-time high





Early-stage deal share continues to lead in 2022 YTD





France: Top equity deals in Q2'22

	Company		Round Round Valuation Select Investors Date		% of Total Funding
1	Kaiko	\$53M	Series B 2022-06-28	N/A Eight Roads Ventures, Alven Capital, Anthemis, Point Nine Capital, Underscore.VC	24.2%
2	Coinhouse	\$43M	Series B 2022-06-07	N/A ConsenSys, Corporate Finance Partners, Expon Capital, RAISE Ventures, True Global Ventures	19.6%
3	Flowdesk	\$30M	Series A 2022-06-24	N/A Aglae Ventures, Coinbase, Eurazeo, Fabric Ventures, ISAI	13.7%
4	Arianee	\$21M	Series A 2022-05-09	N/A Tiger Global Management, Bpifrance, Cygni, ISAI, NOIA Capital	9.6%
5	Dfns	\$14M	Seed VC 2022-04-13	N/A ABN AMRO Ventures, Coinbase Ventures, Semantic Ventures, Susquehanna International Group, White Star Capital	6.2%



State of Blockchain

Report Methodology

The State of Blockchain covers private-market dealmaking, funding, and exits by companies and organizations leveraging blockchain technology. Categories include crypto, NFTs, DeFi, and enterprise blockchain. Public and private token sales are excluded.

You can download the underlying data found in this report here: https://www.cbinsights.com/reports/CB-Insights_Blockchain-Report-Q2-2022.xlsx.

If you have questions about the definitions or methodological principles used, or if you feel that your firm has been underrepresented, please reach out to info@cbinsights.com.

What is included:

Equity financings into private companies only. Funding rounds raised by public companies of any kind on any exchange (including Pink Sheets) are excluded from our numbers, even if they received investment from a venture firm.

Only includes the investment made in the quarter for tranched investments. If a company does a second closing of its Series B round for \$5M and previously had closed \$2M in a prior quarter, only the \$5M is reflected.

Round numbers reflect what has closed, not what is intended. If a company indicates the closing of \$5M out of a desired raise of \$15M, our numbers reflect only the amount which has closed.

Only verifiable fundings are included. Fundings are verified via (1) various federal and state regulatory filings; (2) direct confirmation with firm or investor; (3) press release; or (4) credible media sources.

Equity fundings to joint ventures and spinoffs/spinouts are included.

Unicorn data includes private companies valued at \$1B or more in the private markets globally, per the same 4 sources listed above and relied on for funding events, which include valuations

disclosed in credible media sources. The list is maintained publicly and updated in real time at

https://www.cbinsights.com/research-unicorn-companies.

Geography notes: Israel funding figures are classified in Asia; Caribbean region figures included in Latin America, or "LatAm"; funding to Australia and Africa is included in global figures but not spotlighted in this report.

Rounds to private companies that may be majority- or minorityowned subsidiaries of other private companies.

Valuation data includes estimates to calibrate median and average valuations based on current and previous quarter disclosed valuations gathered from the aforementioned four sources. The estimating method will control for the oversampling of large rounds that are reported quickly versus a comparative lag in valuations obtained from other sources. Valuation data reflects post-money valuations.

Exits include IPO, SPACs, M&A and other liquidity events; only first exits are counted.

Headquarters are determined by publicly available sources including company-owned websites and profiles, legal filings, and press releases.

All figures in the report are in USD.

US financing trends follow the combined statistical area (CSA) methodology. Silicon Valley refers to the San Jose-San Francisco-Oakland CSA.

What is excluded:

No contingent funding. If a company receives a commitment for \$20M subject to hitting certain milestones but first gets \$8M, only the \$8M is included in our data.

No business development/R&D arrangements, whether transferable into equity now, later, or never. If a company signs a

\$300M R&D partnership with a larger corporation, this is not equity financing nor is it from venture capital firms. As a result, it is not included.

No buyouts, consolidations, or recapitalizations. All three of these transaction types are commonly employed by private equity firms and are tracked by CB Insights. However, they are excluded for the purposes of this report.

No private placements. These investments, also known as PIPEs (Private Investment in Public Equities), are not included even if made by a venture capital firm.

No debt/loans of any kind (except convertible notes). Venture debt or any kind of debt/loan issued to emerging, startup companies, even if included as an additional part of an equity financing, is not included. If a company receives \$3M with \$2M from venture investors and \$1M in debt, only the \$2M is included in these statistics.

No non-equity government funding. Grants or loans by the federal government, state agencies, or public-private partnerships to emerging, startup companies are not included.

No fundings to subsidiaries of a larger parent corporation unless that subsidiary is a private entity and meets other criteria for inclusion.

Accelerators, incubators, business-plan competitions, economicdevelopment entities are excluded from rankings of most active investors, even if making equity financings.

Rankings for top investors are calculated according to "company count," or the number of unique companies an investor funds in a quarter, and so excludes follow-on deals.

